



GENERAL

Molded from Elkay E-Granite which is up to 85% natural quartz and high performance acrylic resins. E-Granite is non-porous and resists staining. E-Granite is hard enough to resist scratches and chips, is naturally sound deadened, and heat resistant. The color is solid throughout the sink and is UV resistant to prevent color-fading in indoor applications. Undermount.

DESIGN FEATURES

Bowl Depth: 8" (203mm). Rim Height: 3/8" (10mm). Material: Elkay E-Granite.

Color Options with natural accents: Black (BK), Bisque (BQ),

Dusk Gray (GY), Mocha (MC), or White (WH). Reversible design, sink can be rotated so work area is on the

OTHER

Drain Opening: 3-1/2" (89mm).

Note: All Elkay undermount sinks are designed to affix to the

underside of any solid surface countertop.

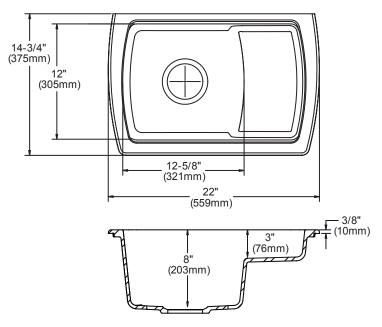
These sinks comply with ANSI Z124.6 and CSA B45-02.

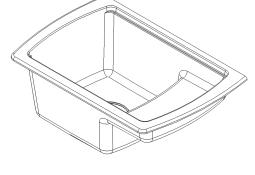
SINK DIMENSIONS*

Model	Overall		Inside Bowl			Cutout in	Minimum Cabinet
Number	L	W	L	W	D	Countertop	Size
ELGU2218BK	22 (559mm)	14 ³ / ₄ (375mm)	12 ⁵ / ₈ (321mm)	12 (305mm)	8 (203mm)		27 (686mm)
ELGU2218BQ	22 (559mm)	14 ³ / ₄ (375mm)	12 ⁵ / ₈ (321mm)	12 (305mm)	8 (203mm)	See	27 (686mm)
ELGU2218GY	22 (559mm)	14 ³ / ₄ (375mm)	12 ⁵ /8 (321mm)	12 (305mm)	8 (203mm)	Template**	27 (686mm)
ELGU2218MC	22 (559mm)	14 ³ / ₄ (375mm)	12 ⁵ /8 (321mm)	12 (305mm)	8 (203mm)		27 (686mm)
ELGU2218WH	22 (559mm)	14 ³ / ₄ (375mm)	12 ⁵ / ₈ (321mm)	12 (305mm)	8 (203mm)		27 (686mm)

^{*}Length is left to right. Width is front to back.

^{**}Template and countertop mounting clips are packed with every sink.

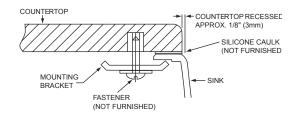




Model ELGU2218

Installation Profile

The template provides the only type of installation recommended by Elkay.



In keeping with our policy of continuing product improvement, Elkay reserves the right to change product specifications without notice. Please visit elkavusa.com for most current version of Elkav product specification sheets.

This specification describes an Elkay product with design, quality and functional benefits to the user. When making a comparison of other producers' offerings, be certain these features are not overlooked.



OPTIONAL ACCESSORIES*

		Overall			
Model Number	Description	L	W	Depth/Thickness	Material/Finish
LKKDT35	Drain	Fits 31/2	" (89mm)	Drain Opening	Chrome Plated
LKD35XX	Drain	Fits 31/2	" (89mm)	Drain Opening	Polymer
LKS35XX	Drain	Fits 31/2	" (89mm)	Drain Opening	Polymer
LKWBG1312SS	Bottom Grid	10 ¹ / ₄ " (260mm)	9 5/8" (244mm)	^{3/} 4" (19mm)	Polished Stainless Steel
LKCB1312HW	Cutting Board	11 ¹ / ₈ " (283mm)	13 ¹ / ₂ " (343mm)	1" (25mm)	Hardwood

^{*}Length is left to right. Width is front to back.









