

CENTERPIECE_{TM}

Features

- Vitreous china
- Self-rimming with wide angled ledge
- ADA compliant
- 25" (63.5 cm) x 17" (43.2 cm)

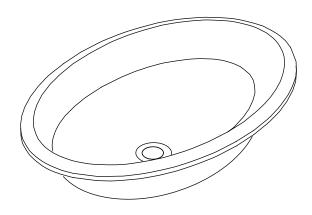
Codes/Standards Applicable

Specified model meets or exceeds the following:

- ADA
- ASME A112.19.2
- CABO/ANSI A117.1
- IAPMO/UPC
- CSA B45
- Listed in State of Massachusetts

COUNTERTOP LAVATORY K-2264





Colors/Finishes

- 0: White
- Other: Refer to Price Book for additional colors/finishes

Accessories:

• CP: Polished Chrome

Specified Model

Model	Description	Colors/Finishes		
K-2264	Centerpiece countertop lavatory	□ 0 White	☐ Other	
Recommended Accessory				
K-8998	P-Trap		□ CP	

Product Specification

The self-rimming countertop lavatory shall be 25" (63.5 cm) in length and 17" (43.2 cm) in width. Lavatory shall be made of vitreous china. Lavatory shall have a wide angled ledge. Lavatory shall be ADA compliant. Lavatory shall be Kohler Model K-2264-____.

CENTERPIECE_{TM}

Technical Information

ADA com	pliant				
	Mexico products have an M after the first sequence of numbers (such as K-12345 M)				
Fixture*:		basin area	water depth		
Lavatory		23" (58.4 cm) x 15" (38.1 cm)	7" (17.8 cm)		
Outlet	1-3/4" D. (4.4 cm)				
* Approximate maggirements for comparison only					

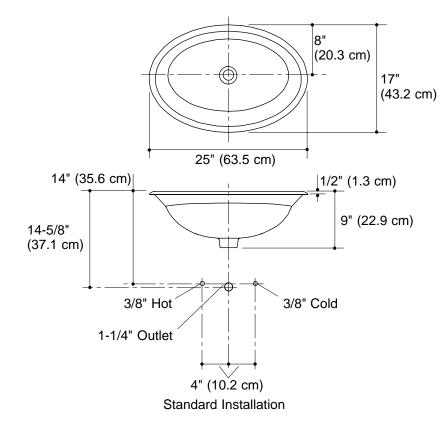
* Approximate measurements for	r comparison only	
--------------------------------	-------------------	--

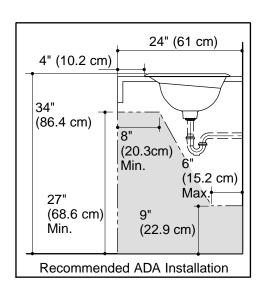
Included Components:		
Adjustable linkage	40372	
Cutout template	114809-7	

Installation Notes

Install this product according to the installation guide. 4-5/8" (11.7 cm) minimum faucet spout length needed to reach over rim into basin.

NOTICE: Countertop manufacturer or cutter **must** use the cutout template provided with the product, or a current one provided by Kohler Co. (call 1-800-4-KOHLER). Kohler Co. is not responsible for cutout errors when the incorrect cutout template is used.





Product Diagram

