

## THERM-X-TROL® ASME THERMAL EXPANSION ABSORBERS

The Best Solution for Controlling Thermal Expansion





#### **THERM-X-TROL® ASME Expansion Tanks**

#### **Table of Contents**

THERM-X-TROL® Expansion Tanks 2
What is Thermal Expansion? 2
THERM-X-TROL®: The Market Leader 3
Specifications and Sizing3
Typical Installations and Specs 4

#### What Is Thermal Expansion?

With modern plumbing codes mandating backflow prevention, thermal expansion can cause pressure buildup in domestic water systems. When demand is put upon a potable water system, hot water is drawn from the water heater. Cold water from the supply line enters the water heater to replenish it. The colder water is heated to replace the hot water used. With the installation of a backflow preventer, check valve or pressure reducing valve on the supply line, the water heater and the system piping form a closed plumbing system under pressure. As the water is heated, thermal expansion occurs. Pressure increases until the relief valve opens and the expanded water "spills" from the water heater. This "spillage" results in wasted BTU's and a potential safety hazard for the homeowner (See Diagram 1).

## Closed Potable Hot Water System without THERM-X-TROL®

Backflow preventer, pressure reducing valve or meter causes expanded (heated) water to build pressure causing the relief valve to open resulting in...

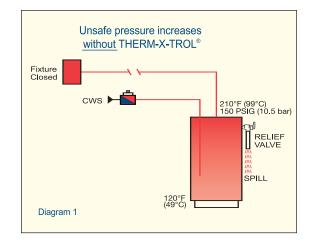
- Wasted BTU's
- · Shortened water heater life
- · Wasted municipal water and sewer dollars
- Potential safety hazard for homeowner

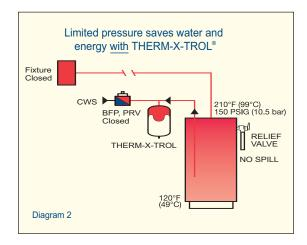
The THERM-X-TROL® is designed to eliminate this problem by providing control of maximum pressures at a level below the relief valve setting. It also provides an additional space in the system to accommodate the increased volume of water created by thermal expansion, returning it to the system when hot water delivery is demanded. Maximum pressure is kept well below the relief valve setting by the THERM-X-TROL, with its pre-charged air cushion that is separated from system water. The relief valve does not open, therefore "spillage" is eliminated (Diagram 2).

## Closed Potable Hot Water System with THERM-X-TROL®

Expanded (heated) water is absorbed by THERM-X-TROL  $\!\!^{\circ}$  which means...

- · Water heater and fixtures are protected
- · Eliminates BTU and water waste, saving money and energy
- · No dangerous pressure build-up in the system
- · Relief valves will not be triggered
- · Potential safety hazard reduced





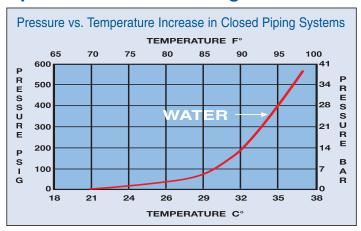


#### THERM-X-TROL® ASME

#### The Market Leader

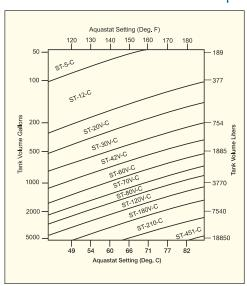
- #1 choice of Professional Installers in USA
- Safest and most cost effective way to control Thermal Expansion
- Easy to install Maintenance Free
- The Innovator of Thermal Expansion Control in Closed Potable Hot Water Systems
- Recognized Industry Leader in Quality, Design, Manufacturing, Delivery and Service
- Broadest line of sizes and models (37 models, ASME code and non code)
- · First to offer 5 year limited warranty
- First to obtain ANSI/NSF61, IAPMO\* & SBCCI\*

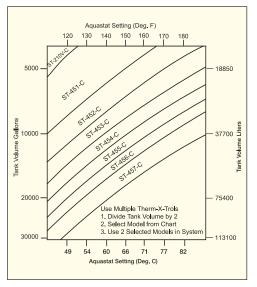
#### **Specifications and Sizing**



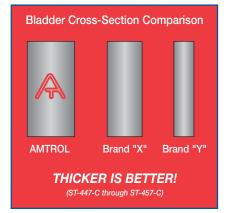
Based on 40°F (4°C) incoming supply water temperature and water heaters protected with 150 psi (10.5 bar) relief valve and supply line pressure up to:

60 psi (4 bar)

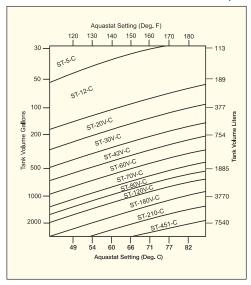


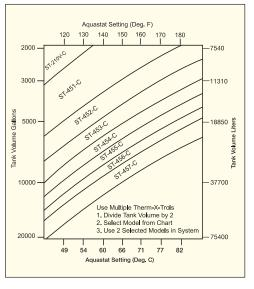


#### Superior Performance with AMTROL's Heavy-Duty Butyl Bladder



#### 90 psi (6 bar)













- \* IAPMO International Association of Plumbing and Mechanical Officials
- \* SBCCI Southern Building Code Congress International



### Typical Installations and Specifications

#### **General Usage**

- Office Buildings
- Apartment Buildings
- Elderly Housing
- Extended Care Facilities
- Condominiums/Large Residential
- Food Service (other than Restaurants)
- Laundromats
- Hospitals
- · Hotels and Motels
- Schools and Dormitories

The pressurization system shall include a THERM-X-TROL, diaphragm or bladder type expansion tank which will accommodate the expanded water of the system generated within the normal operating temperature range, limiting this pressure increase at those components in the system to the maximum allowable pressure at those components. It shall maintain minimum operating pressure.

Furnish and install as shown on plans a\_ gallon(liter), \_\_\_in.(mm) (high) AMTROL, model ST-\_

The expansion tank shall be welded steel, constructed, tested and stamped in accordance with Section VIII, Division 1 of the ASME Code for a working pressure of 125 psig (8.6 bar), 150 psig , factory air pre-charged and field adjustable. All welds conforming to ASME Section IX. All internal parts must comply with FDA regulations and approvals.

The tank shall be supported by steel legs or a base (integral ring mount) for a vertical installation. Each tank shall have a steel shell and an internal butyl/EPDM diaphragm or butyl bladder with code approvals ANSI/NSF 61 used to isolate the air charge from fluid.

The manufacturer shall be AMTROL Inc. The manufacturer shall have at least five years experience in the fabrication of bladder / diaphragm-type ASME expansion tanks.

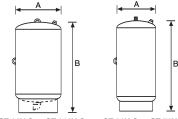
#### **THERM-X-TROL® ASME Specifications**



Model	Total Volume		Max.Acceptance		Diameter (A)		Height (B)		System	Ship Weight	
No.	Gals.	Lit.	Gals.	Lit.	ins.	mm	ins.	mm	Connection	lbs.	kg
ST-5-C	2.1	8	.9	3.44	10"	254	10 <sup>3</sup> / <sub>8</sub> "	264	3/4" NPT	21	9.5
ST-12-C	6.4	24	3.2	12.0	12"	305	13 <sup>3</sup> / <sub>8</sub> "	340	3/4" NPT	26	12
ST-20V-C	8.0	30	3.2	12.0	12"	305	20 1/16"	510	3/4" NPT	41	19
ST-30V-C	14.0	53	10.5	33.9	16 <sup>1</sup> / <sub>4</sub> "	419	19 <sup>5</sup> /16"	491	3/4" NPT	84	38.1
ST-42V-C	17.5	66	11.3	42.9	16 <sup>1</sup> / <sub>4</sub> "	419	25 <sup>3</sup> / <sub>16</sub> "	640	3/4" NPT	90	41
ST-60V-C	25.0	95	11.3	42.9	16 <sup>1</sup> / <sub>4</sub> "	419	34"	864	3/4" NPT	96	44
ST-70V-C	34.0	129	11.3	42.9	16 <sup>1</sup> / <sub>4</sub> "	419	42 <sup>3</sup> / <sub>8</sub> "	1076	3/4" NPT	123	56
ST-80V-C	53.0	200	34	130	24"	610	40 <sup>1</sup> /2"	1029	1 <sup>1</sup> / <sub>4</sub> " NPT	229	104
ST-120V-C	66.0	250	34	130	24"	610	47 <sup>3</sup> / <sub>4</sub> "	1213	1 <sup>1</sup> / <sub>4</sub> " NPT	258	117
ST-180V-C	77.0	292	34	130	24"	610	52 <sup>5</sup> /8"	1337	1 <sup>1</sup> / <sub>4</sub> " NPT	288	131
ST-210V-C	90.0	341	34	130	24"	610	60"	1524	1 <sup>1</sup> / <sub>4</sub> " NPT	318	144

Maximum Working Pressure: 150 PSIG (10.5 bar)

# ST-5-C, ST-12-C

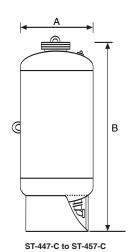


ST-80V-C to ST-210V-C ST-20V-C to ST-70V-C

#### THERM-X-TROL® Replaceable Bladder Design ASME Tanks

Model	Total Volume		Diame	ter (A)	Heigh	nt (B)	System	Ship Weight	
No.	Gals.	Lit.	ins.	mm	ins.	mm	Connection	lbs.	kg
ST-447-C	53.0	200	24"	610	45 <sup>1</sup> / <sub>4</sub> "	1150	2" NPT	263	120
ST-448-C	80.0	300	24"	610	59 <sup>1</sup> / <sub>8</sub> "	1502	2" NPT	308	140
ST-449-C	106.0	400	24"	610	73 <sup>1</sup> /8"	1857	2" NPT	353	161
ST-450-C	132.0	500	24"	610	86 <sup>5</sup> /8"	2200	2" NPT	391	178
ST-451-C	158.0	600	30"	762	73 <sup>1</sup> / <sub>4</sub> "	1861	2" NPT	508	230
ST-452-C	211.0	800	30"	762	91"	2317	2" NPT	760	345
ST-453-C	264.0	1000	36"	914	85 <sup>5</sup> /8"	2175	3" NPT	810	368
ST-454-C	317.0	1200	36"	914	98"	2489	3" NPT	914	415
ST-455-C	370.0	1400	36"	914	110 <sup>3</sup> / <sub>8</sub> "	2804	3" NPT	1,018	462
ST-456-C	422.0	1600	48"	1220	81 <sup>7</sup> /8"	2080	3" NPT	1,655	750
ST-457-C	528.0	2000	48"	1220	97 <sup>1</sup> / <sub>4</sub> "	2470	3" NPT	1,925	873

Maximum Working Pressure: 125 PSIG (8.6 bar), 150 PSIG (10.5 bar). Maximum Allowable Working Temperature: ST-5-C through ST-210V-C: 200°F (93°C); ST-447-C through ST-457-C: 240°F (115°C). Standard Factory Precharge: 55 PSIG (3.8 bar). All Models listed by NSF 61 (excluding ST-447-C through ST-457-C). ST-447-C through ST-457-C are replaceable bladder design.



\*Refer to installation manual for warranty information or visit our website at www.amtrol.com



amtrol.com

#### Corporate Headquarters

1400 Division Road, West Warwick, RI 02893 Telephone: 401-884-6300 • Fax: 401-884-5276

#### AMTROL Canada, Ltd.

275 Shoemaker Street, Kitchener, Ontario N2E 3B3 Telephone: 519-748-1138 • Fax: 519-748-4231

#### AMTROL Asia Pacific Ltd.

89 Owen Road, Singapore 218902 Telephone: 65-6294 4611 • Fax: 65-6294 3231







