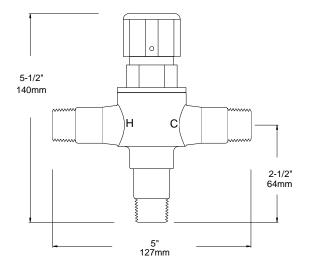
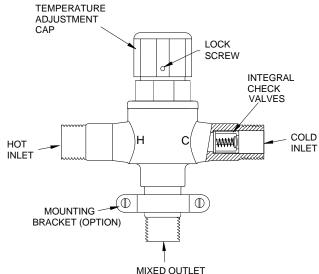
THERMOSTATIC MIXING VALVE

ECO-MIX TM





| Engineer's Approval | Job # |
|---------------------|------------|
| | Arch/Eng |
| | Contractor |

© 2013 Leonard Valve Company Printed in USA

MODEL 270-LF LEAD FREE THERMOSTATIC POINT OF USE MIXING VALVE

MODEL ¹/2" inlets, ¹/2" outlet, (MIPS connections)

MATERIALS:

- Lead Free Bronze body
- Locked temperature adjustment cap (vandal resistant)
- Copper encapsulated thermostat assembly with polymer thermoplastic shuttle
- Stainless steel springs
- Buna-N O-rings
- Integral check valves on hot and cold inlets

PRESSURE-TEMPERATURE:

- Minimum Flow: 0.25 GPM (0.95 l/Min)*
- Maximum Pressure: 125 PSI (8.6 BAR)
- Maximum Hot Water temperature: 200°F- (93°C)
- Approach Temperature 5°F (2.8°C) above set point.
- Temperature adjustment range, 90-140°F (32-60°C) **

OPTIONS:

- ___SUFFIX BRKT- Mounting bracket
- ____SUFFIX BV- Inlet ball valves (shipped loose)
- ____SUFFIX SW- Sweat connections
- ____SUFFIX CP- Chrome plated

ASSE 1017, 1070 CERTIFIED



This product is certified to meet Low Lead requirements of wetted surface area containing less than 0.25% lead by weight

****NOTE:** For temperatures outside of this valve's stated range, please see our line of bi-metal valves.

* 0.25 GPM minimum flow certified to ASSE 1070

| PRESSURE DROP | | | | | | | |
|---------------|-----------|-----------|-----------|-----------|------------|----------|--------------|
| | 5 | 10 | 20 | 30 | 40 | 50 | PSI |
| .3 | 35 | .70 | 1.4 | 2.1 | 2.8 | 3.4 | BAR |
| | 3.5 13 | 5.5 21 | 7.5 28 | 9.5 36 | 10.5 40 | 12 45 | GPM I/min |



1360 Elmwood Avenue, Cranston, RI 02910 USA Phone: 401.461.1200 Fax: 401.941.5310 Email: info@leonardvalve.com Web Site: http://www.leonardvalve.com





TEMPERATURE LIMITING VALVES

MODEL 170-LF Single outlet mixing valve for lavatory, sink

MODEL 270-LF, 370-LF, XL-670-LF Single or multiple outlet mixing valves for lavatories, sinks or for small hot water heater applications

Copper encapsulated wax thermostat

Locking temperature setting

Integral check valves on hot and cold inlets

All models ASSE 1070 Listed and 3rd Party certified as Lead Free

ASSE Standard 1017 Listed (270, 370)












170-LF, 270-LF, 370-LF, XL-670-LF **Thermostatic Water Mixing Valves**



Model 170-LF, 270-LF, 370-LF and XL-670-LF valves are furnished with:

- Highly responsive copper encapsulated thermostat assembly
- Locking temperature adjustment (tamper-resistant)
- Bronze body; brass, stainless steel and engineered polymer internal components
- Integral check valves on hot and cold inlets
- Approach temperature 5°F (2.8°C) above set point
- Minimum flow rate: 370-LF only, 0.5 GPM (1.9 l/min); 170-LF and 270-LF, 0.25 GPM (0.95 l/min); XL-670-LF, 2.5 GPM (9.5 l/min)
- Maximum hot water supply temperature: 200°F (93°C)
- Maximum supply pressure: 125 PSI

Selection/Specification Guide

MODEL # – OPTION#

MODEL

| 170-LF* | 3/8" Compression fittings |
|------------|--|
| 270-LF** | 1/2" MIPS |
| 370-LF** | 3/4" MIPS |
| XL-670-LF* | 1" threaded inlets, 1-1/4" threaded outlet |

OPTIONS

| BP | Cold water bypass port (170-LF only) |
|------|---|
| BRKT | Mounting bracket |
| BV | 2 Shutoff valves (ball valves) (270-LF, 370-LF only) |
| SW | Sweat connections (270-LF, 370-LF only) |
| | |

| BWE-REC | Steel Baked Enamel Recessed Cabinet |
|-----------|-------------------------------------|
| STSTL-REC | Stainless Steel Recessed Cabinet |
| BWE-EXP | Steel Baked Enamel Exposed Cabinet |
| STSTL-EXP | Stainless Steel Exposed Cabinet |

Note: Model 170-LF is designed for one fixture only!

* ASSE Standard 1070 Listed

** ASSE Standards 1070 and 1017 Listed All models are 3rd Party certified as Lead Free



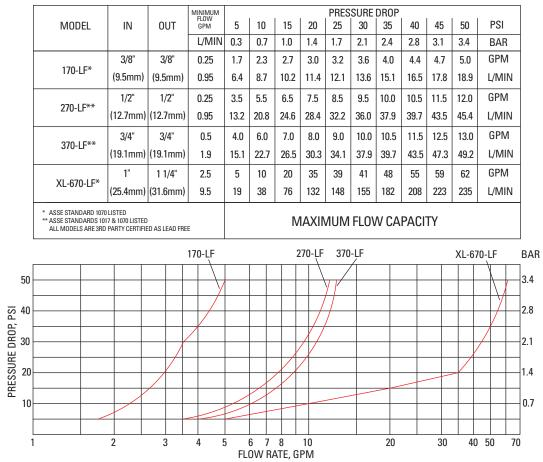


270-LF-BRKT

370-LF

Flow Capacities





CAUTION! All thermostatic water mixing valves have limitations. They will not provide the desired accuracy outside of their flow capacity range. Consult the above chart and graph and make certain the required flow rates are within the limits shown.

Note: Flow rates will vary depending on existing field conditions. Leonard Valve Company always recommends using CASPAK® sizing software for proper valve sizing and model number applications.

Specification

Leonard Model 170-LF Thermostatic Mixing Valves for Single Outlet Application, bronze body, copper encapsulated thermostat, brass and engineered polymer internals, stainless steel spring, locking temperature adjustment knob (tamper-resistant), integral check valves on inlets, compression connections, rough bronze finish


Leonard Model 170-LF-BP with cold water bypass port

Leonard Model 270-LF, 370-LF, XL-670-LF Thermostatic Mixing Valves, bronze body, copper encapsulated thermostat, brass and engineered polymer internals, stainless steel spring, locking temperature adjustment knob (tamper-resistant), integral check valves on inlets, MIPS connections, rough bronze finish.



270-LF

370-LF



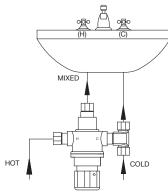
XL-670-LF

Specification

Leonard Model ______ - ____ Thermostatic Mixing Valve Cabinet Assembly. Valve with bronze body, copper encapsulated thermostat, brass and engineered polymer internals, stainless steel spring, locking temperature adjustment knob (tamper-resistant), integral check valves on inlets, IPS or sweat connections, mounting bracket. Cabinet shall be exposed (recessed) type, stainless steel (steel baked enamel) construction, hinged left hand door with cylinder lock, punched for side inlets, bottom outlet.

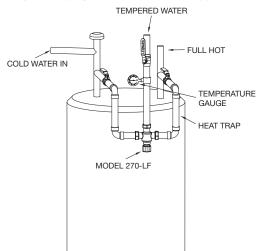
Unit shall be ASSE 1070 Listed and 3rd Party certified as Lead Free

Required Piping – Point of Use Applications



Two-Handle Faucet

Required Piping – Hot Water Heater Applications



HOT COLD

370-LF-STSTL-REC

Sensor Faucet (Single Supply)

Note: All specifications are subject to change without notice!





1360 Elmwood Avenue Cranston, RI 02910 USA 800.222.1208 t 401.461.1200 f 401.941.5310 info@leonardvalve.com www.leonardvalve.com

LV-122 06/13 ©2013 Leonard Valve Company Printed in the U.S.A.



370-LF-STSTL-EXP