

Windward®

5' Bath **K-1113-LA**



Features

- Integral flange.
- Left drain.
- Integral lumbar support and armrests for comfort.
- Integral apron.
- 60" (1524 mm) x 42" (1067 mm) x 21" (533 mm)

Material

Acrylic

Installation

Alcove

Recommended Accessories

K- 11677 Bath Drain K- 7166-AF Bath Drain



Codes/Standards

CSA B45.5/IAPMO Z124 ASTM E162 ASTM E662 Greenguard UL 2818 - Gold

KOHLER® One-Year Limited Warranty

See website for detailed warranty information.

Available Color/Finishes

Color tiles intended for reference only.

Color	Code	Description
	0	White
	96	Biscuit
	47	Almond



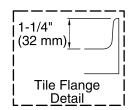


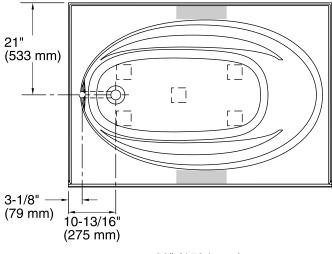
Windward®

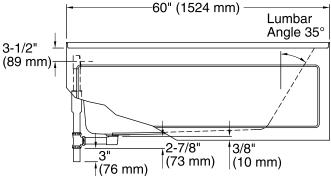
5' Bath **K-1113-LA**

No change in measurements if connected with drain illustrated. (K-11677)

Recommended faucet area







Technical Information

All product dimensions are nominal.

Installation:

3-Wall Alcove

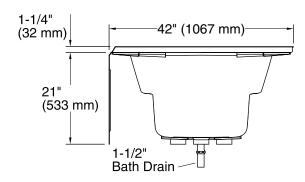
Drain location: Left

Basin area, bottom: 41" x 20-1/2" (1041 mm x 521 mm)
Basin area, top: 53-1/2" x 32-1/8" (1359 mm x 816 mm)

Weight: 80 lbs (36.3 kg)

Minimum floor load: 33 lbs/ft² (161.1 kg/m²)

Water depth: 15" (381 mm)
Water capacity: 57 gal (215.8 L)



Notes

Measure your actual product for rough-in details. Install this product according to the installation instructions.

The hot water supply should be 70% of the capacity of the bath or greater. Installations will vary.

If installing a rim-mount faucet, make sure there is no interference with drain overflow before drilling any holes. Consult local and national codes for minimum air gap requirements if installing a spout on the faucet deck.

