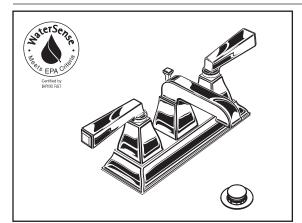


# TOWN SQUARE®

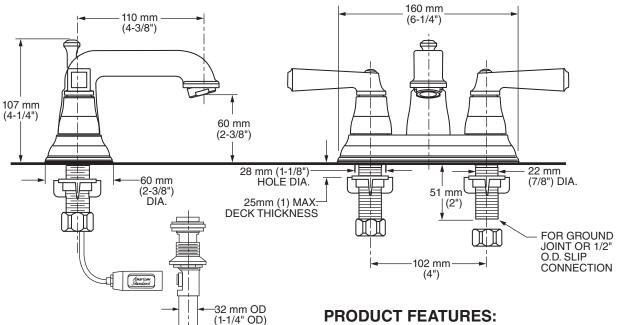
# TWO-HANDLE CENTERSET LAVATORY FAUCET

WITH BRASS SPOUT



#### MODEL NUMBER:

☐ 2555.201 Town Square Two-Handle Centerset Pop-up drain. Metal lever handles.



## **GENERAL DESCRIPTION:**

Durable cast brass construction throughout. 1/4 turn washerless ceramic disc valve cartridges. One-half inch male inlet shanks. 20 inch (500 mm) long flexible stainless steel drain cable is pre-assembled to spout. Metal Speed Connect® drain body with 1-1/4 inch (32 mm) tail piece. 1.2 gpm/4.5 L/min. maximum flow rate.

Brass Construction: Durable - Excellent in high use applications. Ideal for prolonged contact with water. Provides the finest surface for application of all colors and finishes.

Ceramic Disc Valve Cartridge: Assures a lifetime of drip-free performance.

#### **Exclusive Speed Connect Metal Drain:**

- Fewer parts. Installs in less time.
- No adjustments required seals the first time, every time.
- Flexible stainless steel cable installs effortlessly in tight spaces.

**Lead Free:** Faucet contains ≤ 0.25% total lead content by weighted average.

### SUGGESTED SPECIFICATION

4" centerset lavatory faucet shall feature cast brass construction. Shall also feature 1/4 turn washerless ceramic disc valve cartridges. Shall also feature a metal drain body with stainless steel cable actuation. Fitting shall be American Standard Model # 2555.201.

© 2015 AS America, Inc. Revised 12/15



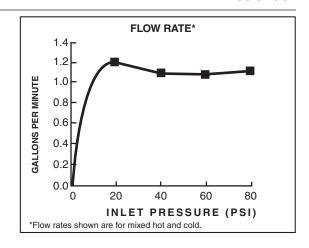
# **TOWN SQUARE®**

### TWO-HANDLE CENTERSET LAVATORY FAUCET WITH BRASS SPOUT

# **CODES AND STANDARDS**

These products meet or exceed the following codes and standards:

**ANSI A117.1 ASME A112.18.1 CSA B125.1** NSF 61/Section 9 and Annex G



		Finish Options		
		Polished Chrome	Oil Rubbed Bronze	PVD Satin Nickel
Product Number	Description	002	224	295
2555.201	Town Square Two-Handle Centerset with metal Speed Connect® pop-up drain. Metal lever handles.			



Meets the American Disabilities Act Guidelines and ANSI A117.1 Requirements for the physically challenged.

AERATOR MODIFICATIONS***	Parts Suffix**
0.5 gpm (1.9 Lpm) PCA* Spray	F05
1.0 gpm (3.8 Lpm) PCA Aerator	F10

<sup>\*</sup>PCA — Pressure Compensating

AVAILABLE M	Parts Suffix**	
	Less Pop-Up Drain Less Hole	LDH

© 2015 AS America, Inc. Revised 12/15

<sup>\*\*</sup>To modify a product, add suffix after the 4th digit (ex. 2064F05101.002) \*\*\*Modified product models are **NOT** WaterSense certified.