

Underscore®

6' BubbleMassage™ Bath K-5718-GW



Features

- Center drain.
- Slotted overflow for deep soaking.
- Bask® heated surface creates spa-like relaxation with soothing warmth on your back, shoulders, and neck.
- Dual lumbar supports two-person bathing by offering comfort at both ends.
- 72" (1829 mm) x 42" (1067 mm) x 22" (559 mm)

Material

Acrylic

Hydrotherapy

- 118-122 BubbleMassage[™] airjets.
- Variable-speed blower for adjusting hydromassage intensity.
- Zones of Control feature allows you to target massage to back, midsection, or feet.
- Automatic purge cycles remove residual water from air channels after use.

Installation

Drop-in or undermount.

Required Accessories

K-7271 Brass Slotted Overflow Bath Drain

K-7272 PVC Slotted Overflow Bath Drain

Recommended Accessories

K-24916 Wireless Music Kit K-886 Under-mount Install Kit K-1446 Remote Installation Kit



Codes/Standards

ASME A112.19.7/CSA B45.10 CSA B45.5/IAPMO Z124 ASTM E162 ASTM E662 UL 1795 Greenguard UL 2818 - Gold CARB P2

KOHLER® One-Year Limited Warranty

See website for detailed warranty information.

Available Color/Finishes

Color tiles intended for reference only.

Color	Code	Description
	0	White
	96	Biscuit
	47	Almond
	NY	Dune
	95	Ice™ Grey
	G9	Sandbar
	33	Mexican Sand™
	K4	Cashmere
	58	Thunder™ Grey
415	7	Black Black™

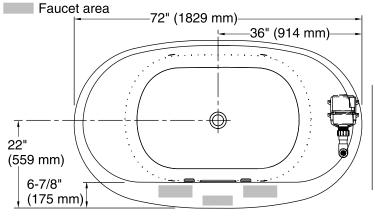


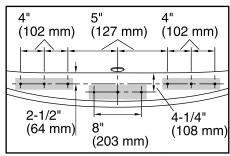
KOHLER

Underscore®

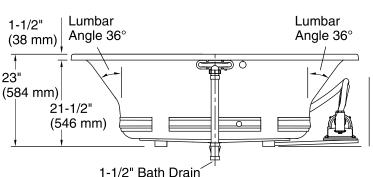
6' BubbleMassage™ Bath K-5718-GW

No change in measurements if connected with drain illustrated. (K-7272)

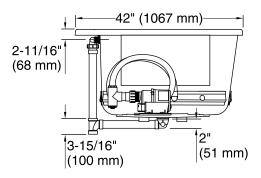




Faucet Hole Locations (For KOHLER® Brand Only)



Blower/Control Access 34" (864 mm) W x 15" (381 mm) H



Required Electrical Service

One dedicated circuit required, protected with Class A Ground-Fault Circuit-Interrupter (GFCI) or Residual Current Device (RCD).

Blower, Heated 240 V, 15 A, 50/60 Hz

Surface:

23"

Technical Information

All product dimensions are nominal.

Drop-in, Under-mount Installation:

Drain location: Center

Basin area, bottom: 46-5/16" x 31-3/16" (1177 mm x 792 mm) Basin area, top: 63-7/16" x 34-1/4" (1611 mm x 869 mm)

Weight: 136 lbs (61.7 kg)

Minimum floor load: 53.7 lbs/ft² (262.2 kg/m²)

Water depth: 18-5/8" (472 mm) Water capacity: 112.2 gal (424.7 L)

Template: Drop-in, 1268440-7, required, included Electrical component Blower: 240 V. 5 A. 50/60 Hz. 300 W

Heated Surface: 120 V, 0.5 A, 50/60 Hz, rating:

65 W

Notes

Measure your actual product for rough-in details. Install this product according to the installation instructions.

The hot water supply should be 70% of the capacity of the bath or greater. Installations will vary.

Remote blower installation kit K-1446 is available for relocating the blower.

Do not relocate or alter the PVC tee or coiled flexible tubing connected to the blower. Follow the blower relocation instructions exactly.

