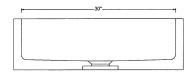
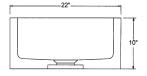


TOP VIEW



FRONT VIEW



SIDE VIEW



■ Polished interior and rim with rough chiseled front apron.

- Available in: Beige Granite (BE) Black Granite (BL)
- Available with polished front apron, order item #C04-33PF.

  Available in Black Granite, Carrara Marble, and Honed Basalt.
- Will fit most 3-1/2" drain assemblies or disposals. Do not use plumber's putty.

## C04-33 FARMHOUSE SINK

© 1998 STONE FOREST, INC.

■ Garbage disposal not to exceed 3/4 HP.

**NOTE:** due to size variations, final cabinet and countertop construction should be done with the sink on hand.

- See page G-6 for installation instructions.
- Approx 300 lbs.
- cUPC® listed.



C04-33D DOUBLE BASIN FARMHOUSE SINK

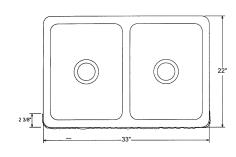
© 1998 STONE FOREST, INC.

- Polished interior and rim with rough chiseled front apron.
- Special Order: Beige Granite (BE) Black Granite (BL) Blue-grey Granite (BG)
- Also available with polished front apron, order item #C04-33DPF.
- Will fit most 3-1/2" drain assemblies or disposals.
  Do not use plumber's putty.

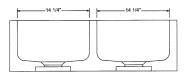
■ Garbage disposal not to exceed 3/4 HP.

**NOTE:** due to size variations, final cabinet and countertop construction should be done with the sink on hand.

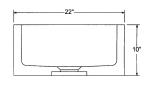
- See page G-6 for installation instructions.
- Approx 330 lbs.
- cUPC® listed.



TOP VIEW



FRONT VIEW



SIDE VIEW