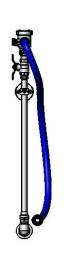
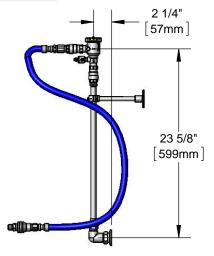
Hose Reel Connector Kit

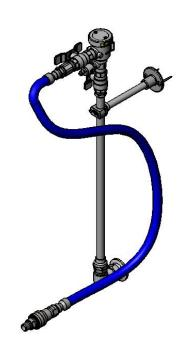
Architect/Engineering Specifications:

Hose connector kits w/ 1/2" NPT inlet elbow, 3/8" NPT x 18" riser, 6" wall bracket, vacuum breaker with integral check valve, 3/8" NPT x 36" flexible water connector and quick disconnect with 3/8" close nipple. Certified to ASSE 1056.

Job Name_______Quantity______Variations Specified_______Date_____







Features & Benefits:

- Hose connector kit
- 1/2" NPT inlet swivel elbow and flange
- 3/8" NPT x 18" riser
- 6" wall bracket
- Continous pressure vacuum breaker w/ integral check valve
- 3/8" NPT x 36" flexible water connector
- Stainless steel quick disconnect w/ 3/8" close nipple
- Material: Polished chrome plated brass

Product Compliance:

- NSF 61 Exempt (Non-Potable)
- ASSE 1056 (VB)

Warranty: One Year (Limited)



Performance Data:

Pressure: 20 - 125 psi
Temperature: 40 °F - 140 °F
Flow Rate: 9.5 GPM @ 60 psi







