#### Specification Sheets for Wallingford Vanities & Linen.

#### SPECIFICATION VARIANCES

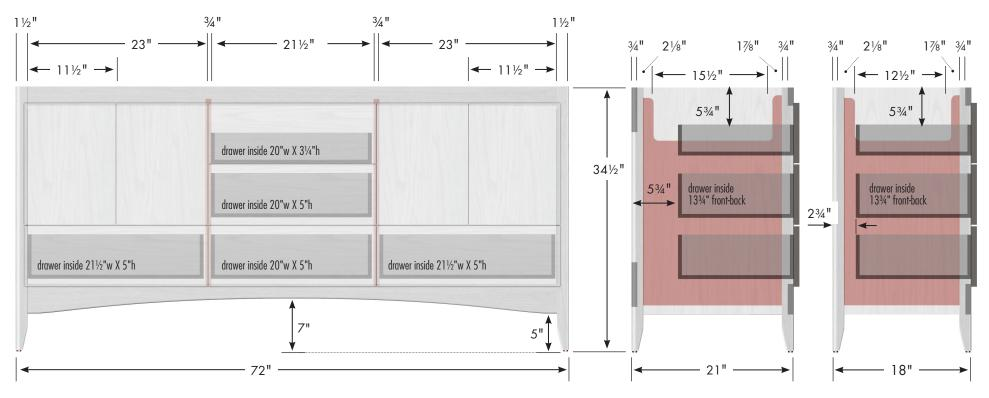
Dimensions on finished vanities may vary slightly from those shown on these specification sheets due to variability in construction materials.

Our products are engineered to maintain close dimensional tolerances but variability in manufacturing materials can change dimensions slightly (normally within +/-1/8" but occasionally up to +/-3/16").

In most applications these slight variations will have no impact upon installation, appearance or function. However, when planning and finishing a space for a built in vanity, do not frame or finish the space before measuring the actual cabinet!

We can not be responsible for any expenses incurred as a result of the end user or contractor not following this guideline.

Wallingford Vanity 72"w, 34½"h, double basin



Adjustable/removable shelf under basins behind doors

internal dividers

Vanity back clear openings for plumbing (may need to cut adjustable shelf)

#### 72" Wallingford Vanity

72" wide 34½" tall 21" or 18" front-to-back



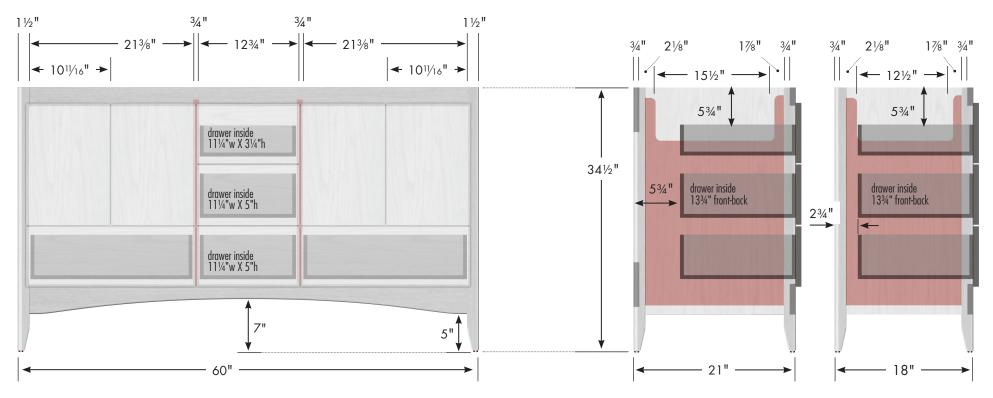
Top Stretcher 5%"

13  $\frac{1}{8}$ "

Bottom Stretcher 5%"

Bottom Stretcher 5%"

Wallingford Vanity 60"w, 34½"h, double basin



Adjustable/removable shelf under basins behind doors

internal dividers

Vanity back clear openings for plumbing (may need to cut adjustable shelf)

60" Wallingford Vanity

Double Basin
60" wide
34½" tall
21" or 18" front-to-back



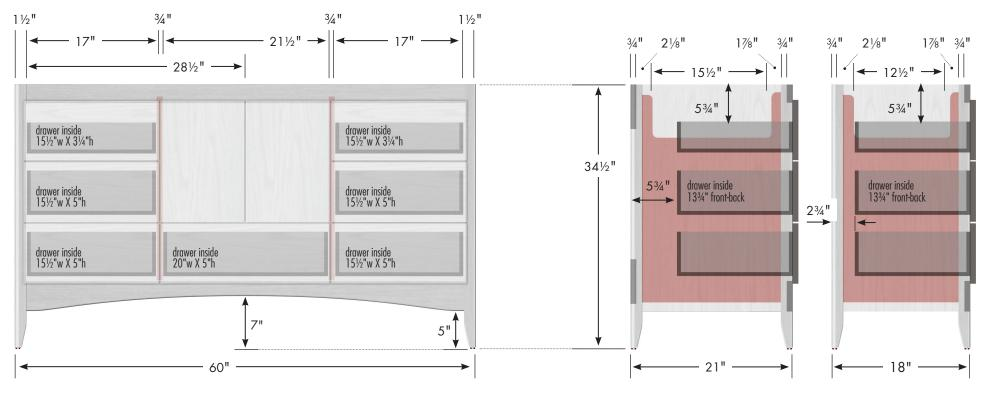
Top Stretcher 57/8" 213/8"

Bottom Stretcher 57/8"

Bottom 57/8"

## STRASSER WOODENWORKS

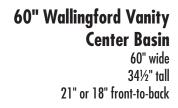
Wallingford Vanity 60"w, 341/2"h, center basin



Adjustable/removable shelf under basin behind doors

internal dividers

Vanity back clear openings for plumbing (may need to cut adjustable shelf)

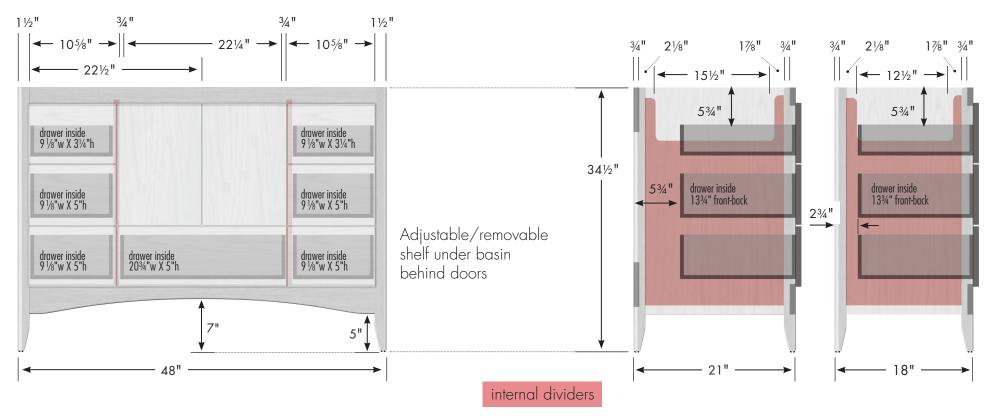




4

#### Wallingford Vanity 48"w, 341/2"h

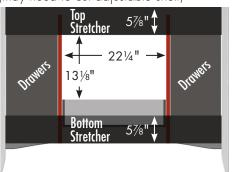
## STRASSER WOODENWORKS



#### 48" Wallingford Vanity

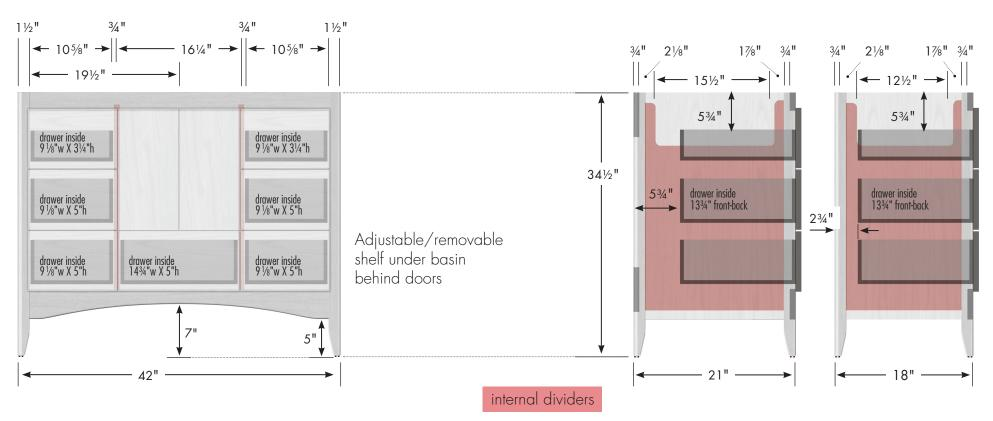
48" wide 34½" tall 21" or 18" front-to-back





### Wallingford Vanity 42"w, 34½"h

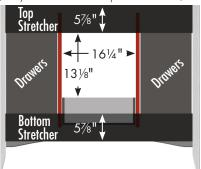
## STRASSER Woodenworks



42" Wallingford Vanity

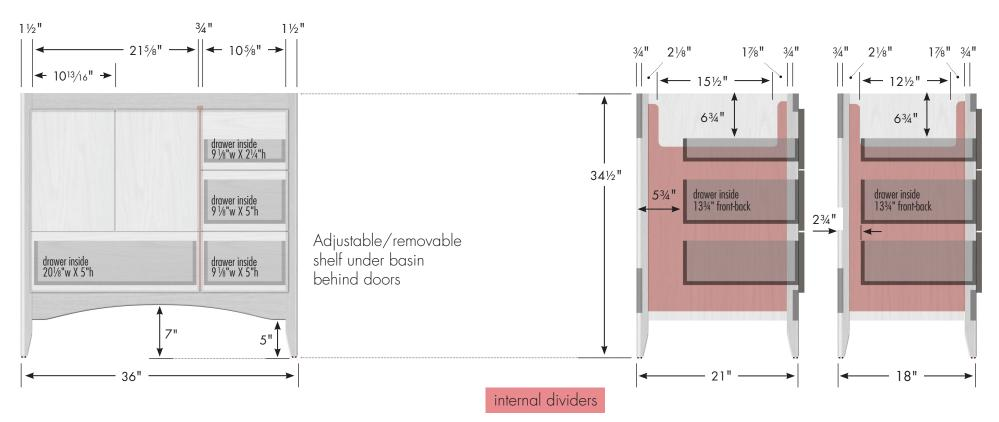
42" wide 34½" tall 21" or 18" front-to-back





### Wallingford Vanity 36"w, 341/2"h, drawers right

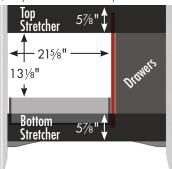
## STRASSER WOODENWORKS



36" Wallingford Vanity
Drawers Right

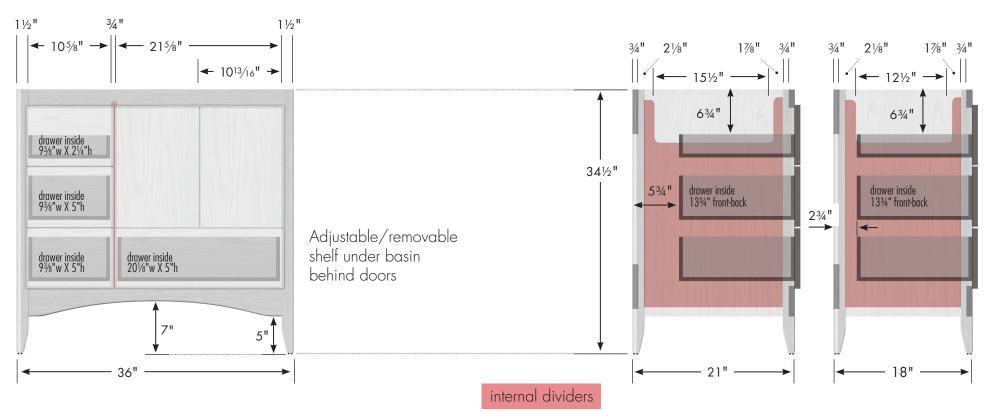
36" wide 34½" tall 21" or 18" front-to-back





### Wallingford Vanity 36"w, 34½"h, drawers left

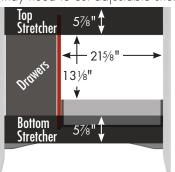
# STRASSER Woodenworks



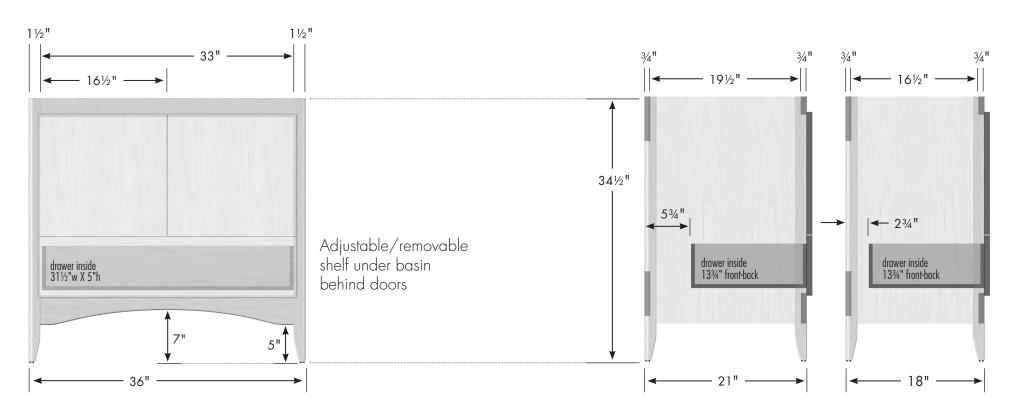
36" Wallingford Vanity
Drawers Left

36" wide 34½" tall 21" or 18" front-to-back



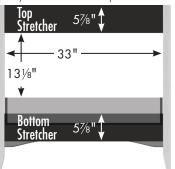


Wallingford Vanity 36"w, 34½"h, no side drawers



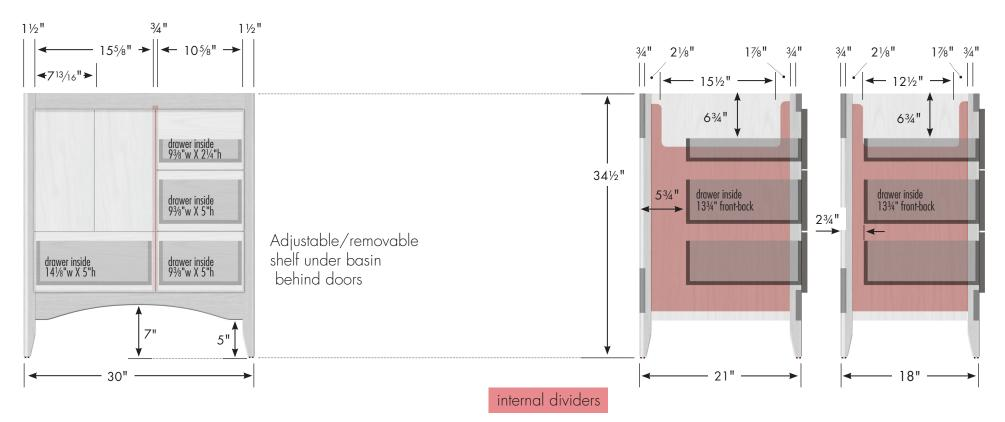
36" Wallingford Vanity
No Side Drawers
36" wide
34½" tall
21" or 18" front-to-back





### Wallingford Vanity 30"w, 34½"h, drawers right

# STRASSER WOODENWORKS

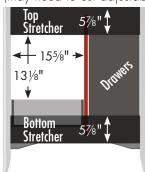


30" Wallingford Vanity
Drawers Right

30" wide 34½" tall 21" or 18" front-to-back



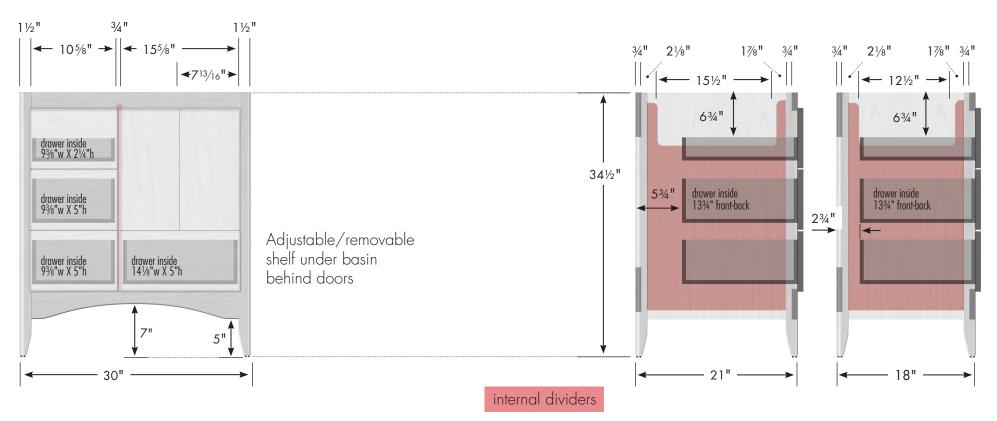
Vanity back clear openings for plumbing (may need to cut adjustable shelf)



10

### Wallingford Vanity 30"w, 34½"h, drawers left

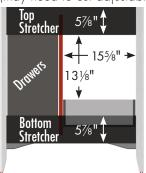
# STRASSER woodenworks



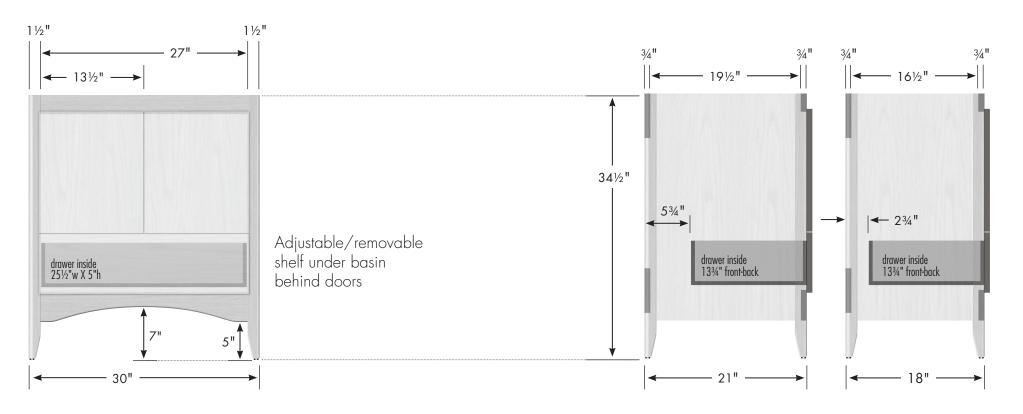
30" Wallingford Vanity
Drawers Left

30" wide 34½" tall 21" or 18" front-to-back



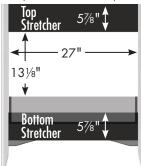


Wallingford Vanity 30"w, 34½"h, no side drawers



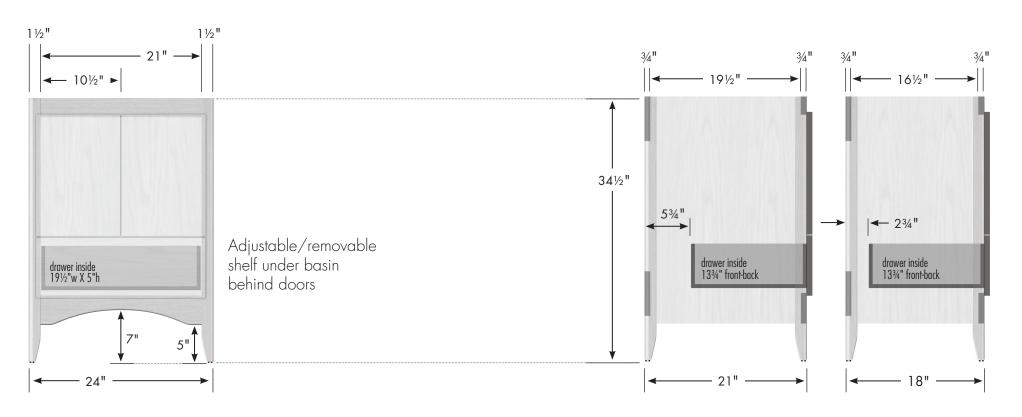
30" Wallingford Vanity
No Side Drawers
30" wide
34½" tall
21" or 18" front-to-back





## Wallingford Vanity 24"w, 34½"h

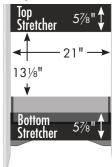
## STRASSER Woodenworks



24" Wallingford Vanity

24" wide 34½" tall 21" or 18" front-to-back





## STRASSER WOODENWORKS

Wallingford Linen 19½"w, 70"h

#### **SPECIAL NOTE**

Serious or fatal crushing injuries can occur from a linen cabinet tipping over.

To help prevent tipover:

- Install provided tipover restraint
- Place heaviest items in the lower drawers
- Do not place heavy objects on top of this product
- Never allow children to climb or hang on drawers, doors or shelves
- Do not open more than one drawer at a time.

Use of tipover restraints may only reduce, but not eliminate, the risk of tipover.

We supply attachment hardware with your order but some applications may need different/additional hardware. Manufacturer assumes no liability for improper installation or excessive loads placed on screws, brackets or straps.

#### 191/2" Wallingford Linen

19½" wide 70" tall 21" or 18" front-to-back optional crown adds 1" to height



