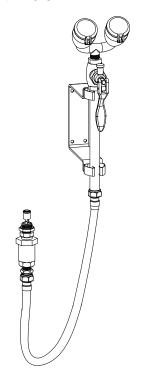
Instructions for Models:

SEF-9200



Works With: **SPEAKMAN** SC-581X / 583X / 585X Faucets Ferguson ProFlo PF1118 Fiat 830AA

Need Help?

For additional assistance or service call:

SPEAKMAN Company 400 Anchor Mill Road New Castle, DE 19720

PHONE: 800-537-2107

EMAIL: customerservice@speakmancompany.com

WEB: www.speakmancompany.com

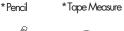
92-SEF-9200-R1

What You Need To Know:

Tools:

Required:

* Phillips





*Level















*Thread Sealant Tape



Important Notes:


Be sure to read instructions thoroughly before beginning installation. Do not overtighten any connections or damage may occur. The supply line for plumbed eyewash units shall provide an uninterruptible supply of flushing fluid at a minimum of 30 psi flowing pressure. If a shut off valve is installed in the cold supply line of the sink fitting (which supplies the eyewash) for maintenance purposes, provisions shall be made to prevent unauthorized shut off. The sink fitting does not have to be turned on for the eyewash to operate. ANSI Z358.1 requires that all emergency equipment shall be tested weekly to verify proper operation and inspected annually to assure conformance with ANSI Z358.1-2009 requirements.

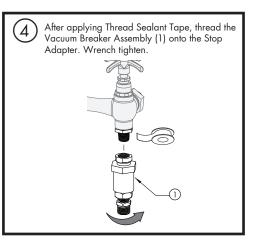
Safety Tips:

Cover your drain to prevent loss of parts. Always wear proper eye protection.

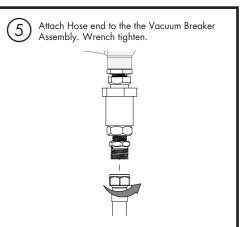
Maintenance:

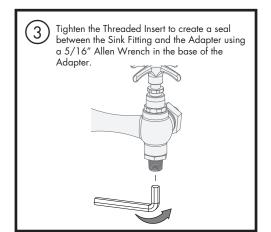
The eyewash valve has a rubber seat washer, which may require periodical maintenance. The eyewash unit can be cleaned using a mild soap and warm water solution. Rinse thoroughly and dry immediately with a soft, clean cloth for

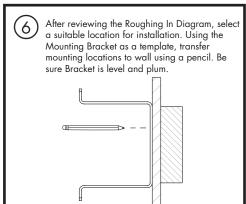


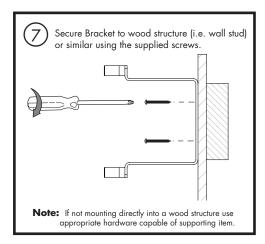


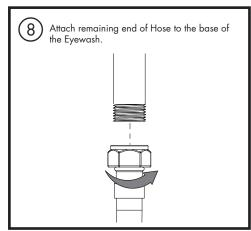
After cleaning the seat, thread the Stop Adapter into the Cold Supply Stop location of Faucet. Wrench tighten.

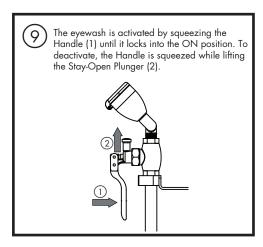




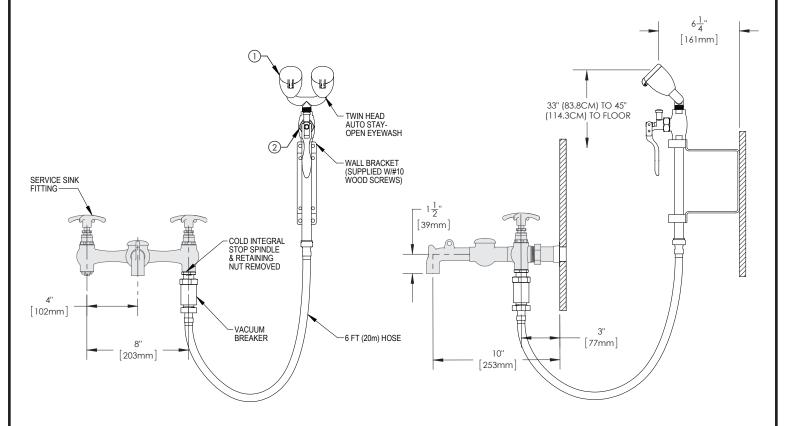








Rough-In Diagram



Note: Dimensions shown are for **SPEAKMAN** SC-5811 service sink. Dimensions shown for reference only.

Repair Part Groups

- RPG38-0390 Yellow Spray Head Assembly
 RPG45-0033 Rubber Seat Washer And Screw