





Quality
Innovation
Reliability

www.AllStyle.com 7037 Brittmoore Road Houston, Texas 77041

P: (713) 466 - 6333

F: (713) 466 - 6363





1990. Between the years of 1990 and 2000, factory operations grew from 40,000 sq. ft. to over 50,000 sq. ft., make *AllStyle* Coil Company the largest independent coil manufacturer in the United States. *AllStyle* is owned and operated in its entirety by Mr. Lendell Martin and his family. Lendell has over 60 years of experience in the air conditioning and refrigeration industry, and holds numerous design patents. Still to this day, Mr. Martin continues working to develop new products. Being the founder of the **Red-T Coil Company** and having operated an HVAC contracting company, Mr. Martin has a firm understanding of both the customer and contractor.

Over the years *AllStyle* has become the leader in HVAC innovation and the premier independent coil manufacturer in the AHRI Certification Program. With each innovative product *AllStyle's* production continues to increase. *AllStyle* continues to build products of quality and durability at a competitive price. Product inventory has increased for both multi-family and residential to include a broad range of air handlers, hydronic heat units, gas furnaces, and heat pumps.



AllStyle ascendancy has resulted from the establishment of alliances with distributors, prompt delivery of products, outstanding technical assistance, and customer service.



Manufacturing Process

The manufacturing of quality products requires a clear understanding of the market, and its needs. *AllStyle* defines a quality coil as one that meets or exceeds the manufacturers matched system



design specifications. Our products begin with material that meets stringent quality control objectives. *AllStyle* suppliers are selected by their ability to supply quality material as specified, and before shipment all materials must be inspected by the vendor to ensure they meet the necessary specifications.

Quality Coils

AllStyle coils are built to last, and are pressure tested to provide reliability. We use durable copper or long life aluminum tubing, and corrosion resistant aluminum end plates which are flared instead of punched. Drain pans are made from heavy duty polycarbonate, and are resistant to corrosion and mold growth. A choice of cabinet material is available and double drain ports are standard. **AllStyle** units are rated for both R-22 and R-410a refrigerants, a variety of cols are available to match nearly all air conditioners and heat pumps. At **AllStyle** Coil Company, L.P. we take a personal interest in every product we design, test, and manufacturer. We ensure that your home or office is comfortable, while saving you money in operating costs.





high quality material, efficient manufacturing, and superior personnel. Our fabrication machinery is regularly calibrated according to preset cycle schedules, and in-house training is provided for production personnel regularly. Our products are tested internally to ensure they meet established specifications before being shipped to the customer. The management of *AllStyle* is involved in the daily supervision of product fabrication, assembly, and testing. All products are date coded, and are able to be tracked to the wholesale distributors. In the event a product failure is identified, the units are immediately returned to the factory for

re-analysis. Any testing failures are trace directly back to their original source, and production adjustments are made, at which time a safe guard is put in place to prevent future problems. *AllStyle* recognizes how crucial the contribution of each individual employee is when it comes to successfully implementing and realizing its commitment to provide a quality product. Production personnel are trained to properly fabricate and assemble the components from start to finish. Each product goes through a stringent inspection process to ensure the highest quality component is being provided to each customer.

Long Term Goals

AllStyle will continue to provide innovative products to fit the needs of the current and future market. Factory expansion to support increased growth is underway with future innovations being considered.

AllStyle is a privately held corporation and invests in the future to improve the manufacturing, testing, design, and development process. This ensures superior products reach the market in a timely fashion. Looking into the future, Mr. Martin is excited to pass along his ideas and work ethic to the next generation of his family, ensuring the company's success for many years to come.





AllStyle Coil Company, L.P. looks forward to many continued years of growth and success because of the solid foundation upon which the company has been built on.





AllStyle Coil Company, L.P.



Table of Contents

Evaporator Coils		
•	Un - Cased Vertical Coils	
	ASUC, ASUM	1-2
•	Up - Flow Cased Coils	- ,
	AS	3-4
•	Horizontal Slab Coils	
	ASH, ASHL	5-6
•	Horizontal Plenum Coils	
	AS**	7-8
•	StyleQuest Multi - Position Coils	0.10
	ASQN	9-10
4		
Air Handlers		
•	Multi - Position Air Handlers	
	BLB, BLT, BLW, BLCW, SL, SLW, SLCW	11-12
•	Multi - Position Modular Air Handlers	12.17
	ELB, EFM, EFX, EFV	13-14
	Ceiling Mounted Air Handlers	15 14
	AHF*, AHK*, AHSK*, AHR*, AHL*, ATF*, ATH* Double Blower Ceiling Mounted Air Handlers	15-16
	HFD, HFP, HFW, HFC, HFCW	17-18
	Wall Mounted Air Handlers	1/-10
	VL, VL*, VLL, VLW	19-2
	YESTE STEELS TEN	17 2
Mobile Home Produc	nto.	
Wiodile Home Froduc	Down - Flow Mobile Home Modular Air Handler	
	ADFM	23-24
	Un - Cased Mobile Home Coils	23-24
	ASUM	25-26
	10011	2) 20
Gas Furnaces		
Gas Furnaces	80 % Furnaces	
	ABA	27-28
	90 % - 92 % Down - Flow & Horizontal Furnaces	2/-20
	CSA	29-30
•	High Efficiency Condensing Furnaces	_, _,
	VSA, VSB, VSC	31-32
Commercial Coils		
•	Single Circuit	
	ASM	33-34
•	Split Circuit	
	ASH	35-36
Condensers		
•	13 - 14+ Seer R-410A Air Conditioners	
	4AC13, 4AC14, 4HP	37-38
Index		39-41

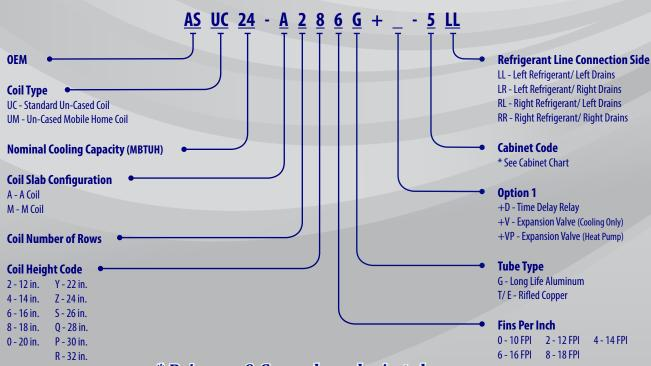
AllStyle has a variety of evaporator coils to rival any manufacturer. Each coil is carefully engineered and crafted to complement all OEM condensing units.

Un-Cased Vertical Coils

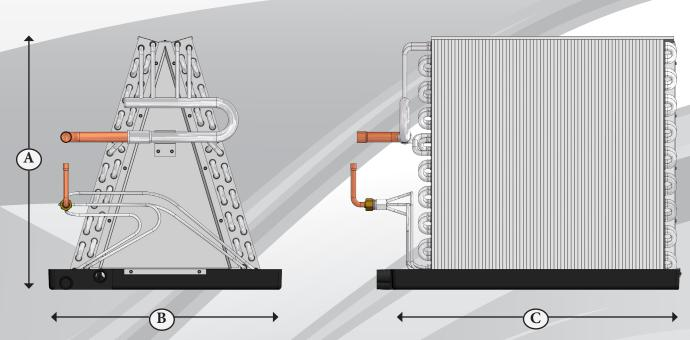


Features:

- Super-tough, pitched polycarbonate drain pan
- Left Hand Refrigerant and drain connections
- Flexible tube drain connection (Some Models)
- Exterior mounted metering device
- Factory or field installed TXV
- Coil elevated from condensate
- Long Life Aluminum or Rifled Copper tube
- Aluminum fins and end plates
- Pressure tested to 500 PSI
- Quick-Connect fittings are optional
- (AERO-QUIP #6 & #11)
 - ** Add "QC" to Model number
- 3/8" Liquid Line connection
- Suction Line Connections
 3/4" on 1.5 to 3.0 Tons
 7/8" on 3.5 to 5.0 Tons



* Primary & Secondary drain tubes are included on select Mobile Home Coils



	Un-Cased Coil Dimensions									
Cabinet Un-Cased Height Un-Cased Width Un-Cased Code A B C										
5	***	13.00"	19.50″							
6	***	15.00″	19.50″							
7	***	17.00"	19.50″							
8	***	20.00"	19.50″							
9	***	24.00"	19.50"							

- Evaporator height determined by Model number and application Contact manufacturer for detailed specifications

Standard "M" Un-Cased Heights								
Coil	Un-Cased Height							
ASUCXX - M224G	12.50″							
ASUCXX - M226G	12.50″							
ASUCXX - M244G	14.50"							
ASUCXX - M246G	14.50″							
ASUCXX - M264G	16.50″							
ASUCXX - M266G	16.50″							
ASUCXX - M284G	18.50"							
ASUCXX - M286G	18.50″							
ASUCXX - M204G	20.50"							
ASUCXX - M206G	20.50"							
ASUCXX - M2Y4G/ M2Y6G	22.50"							
ASUCXX - M2Z4G/ M2Z6G	24.50"							
ASUCXX - M2S4G/ M2S6G	26.50"							



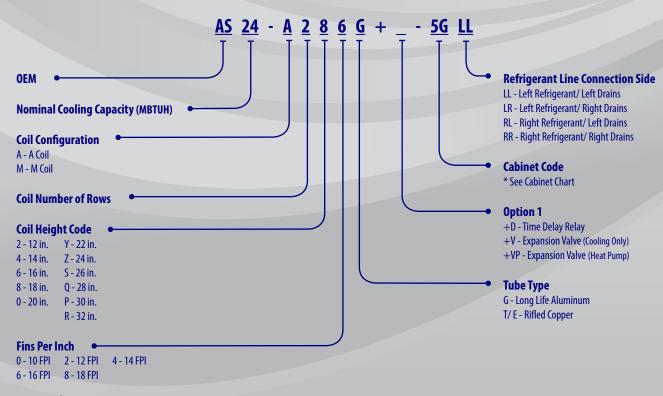
Up-Flow Cased Coils

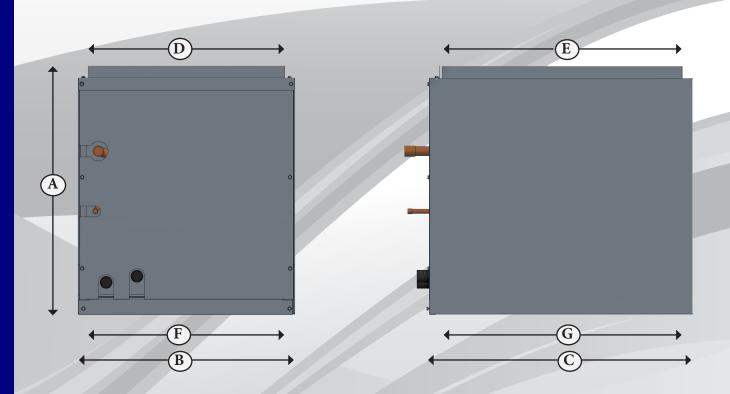


Features:

- Embossed, galvanized steel case
- Long Life Aluminum or Rifled Copper tubing
- Corrosion resistant Aluminum end plates and fins
- Pressure tested to 500 PSI
- Standard polycarbonate drain pan
- Pitched drain pan with lower Heat Shield
- Insulated cabinet with reduced fiberglass exposure
- Indented cabinet panels
- Easy opening front access panel
- Metering device accessible from cabinet exterior

Cased Up-Flow with Painted Cabinet
Patent Product





			Cabinet D	imensions			
Cabinet Model	Cabinet Height - A	Cabinet Width - B	Cabinet Depth - C	Air Outlet Width -D	Air Outlet Depth - E	Air Inlet Width - F	Air Inlet Depth - G
5	***	14.50"	21.50"	12.75"	19.75"	13.00"	20.25"
5 G	***	14.00"	21.50"	12.25"	19.75"	12.75″	20.25"
6	***	16.50"	21.50"	14.75"	19.75″	15.25"	20.25"
6S	***	17.25"	21.50"	15.50"	19.75"	16.00"	20.25"
6A	***	18.00"	21.50"	16.25"	19.75"	16.75"	20.25"
6H	***	15.50"	21.50"	13.75"	19.75"	14.50"	20.25"
6G	***	17.50"	21.50"	15.75"	19.75"	16.25"	20.25"
6R	***	17.50"	21.50"	15.75"	19.75"	16.25"	20.25"
7	***	18.50"	21.50"	16.75"	19.75"	17.25"	20.25"
7H	***	19.13"	21.50"	17.38"	19.75"	18.13"	20.25"
85	***	20.50"	22.25"	18.75"	19.75"	19.25"	20.25"
8	***	21.25"	22.25"	19.50"	19.75"	20.25"	20.25"
8A	***	24.50"	22.25"	22.75"	19.75"	23.50"	20.25"
8G	***	21.00"	22.25"	19.25"	19.75"	20.00"	20.25"
8H	***	22.75"	22.25"	21.00"	19.75"	21.75"	20.25"
8Y	***	22.25"	22.25"	20.50"	19.75"	20.00"	20.25"
9	***	25.50"	22.25"	23.75"	19.75"	24.25"	20.25"
9G	***	24.50"	22.25"	22.75"	19.75"	23.50"	20.25"

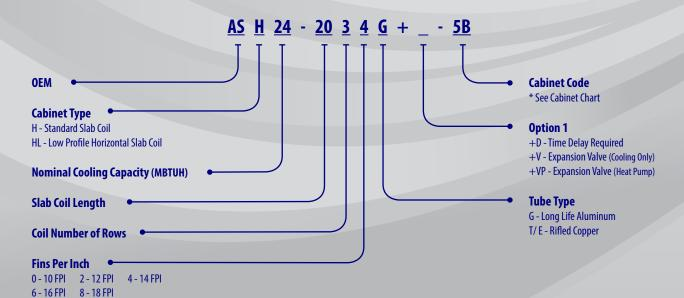
- *** Coil height determined by Evaporator Model and application
 Contact manufacturer for detailed specifications

Horizontal Slab Coils

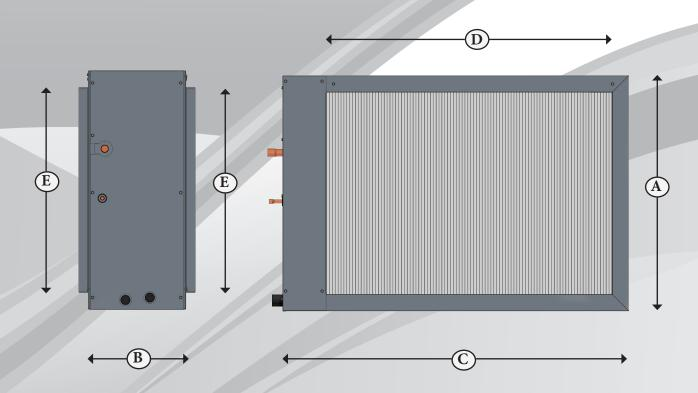


Features:

- Insulated embossed, galvanized steel case
- Long Life Aluminum or Rifled Copper tubing
- Corrosion resistant aluminum fins and end plates
- Pressure tested to 500 PSI
- Polycarbonate drain pan
- Factory installed Thermal Expansion Valve
- Dual rated for R-22 and R-410a
- 5 Year Functional Parts Warranty
- 3/4" MPT. Drain Connections
- 3/8" Liquid Line
- Suction Line Connections 3/4" on 1.5 to 3.0 Tons 7/8" on 3.5 to 5.0 Tons



Horizontal Slab Coils



	"ASH" Cabinet Dimensions										
Cabinet Code	Coil Selection	Cabinet Height - A	Cabinet Width - B	Cabinet Length - C	Plenum Length - D	Plenum Height - E					
5	ASHXX - 17XXT - 5	24.50"	10.00"	23.00"	16.00"	21.00"					
5B	ASHXX - 20XXT - 5B	24.50"	10.00"	25.00″	16.00"	21.00"					
6	ASHXX - 24XXT - 6	24.50"	10.00"	31.00"	24.00"	21.00"					
6B	ASHXX - 28XXT - 6B	24.50"	10.00"	33.00"	24.00"	21.00"					
7	ASHXX - 30XXT - 7	24.50"	10.00"	36.00"	30.00"	21.00"					
7B	ASHXX - 34XXT - 7B	24.50″	10.00″	38.50"	34.00"	21.00″					

	"ASHL" Cabinet Dimensions										
Coil Model	Nominal Tonnage	Cabinet Height - A	Cabinet Width - B	Cabinet Length - C	Plenum Length - D	Plenum Height - E					
ASHL24 - 2622T	2.0	20.50"	10.00"	31.00"	20.00" - 22.00"	17.00"					
ASHL36 - 2632T	3.0	20.50"	10.00"	31.00"	20.00" - 22.00"	17.00"					
ASHL48 - 3032T	4.0	20.50"	10.00"	33.00"	20.00" - 22.00"	17.00"					
ASHL60 - 3040T	5.0	20.50"	10.00"	33.00"	28.00"	17.00″					

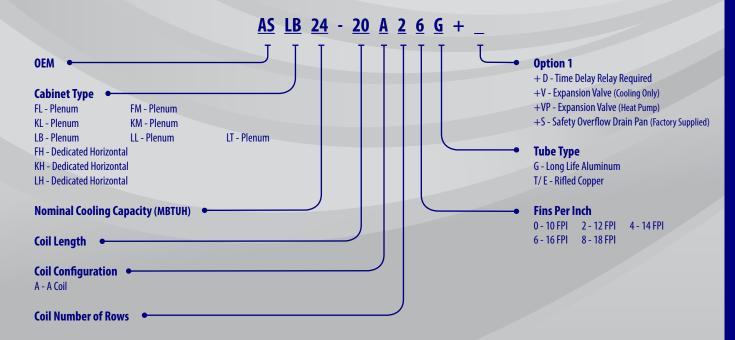
Horizontal Plenum Coils



Patent Product

Features:

- Cleanable, mold-resistant interior surface
- Fiberglass removed from the air stream
- Pitched, polycarbonate drain pan elevates coil from the condensate
- Top Left and Right Refrigerant drain connections
- Superior air flow compared to other Horizontal coils
- Easily removable top panel with locking air seal and K.O. for UV light
- Factory installed Thermal Expansion Valve
- Rated for R-22 and R-410a
- Long Life Aluminum or Rifled Copper Tube option
- **Enhanced Aluminum Fins**
- Heavy, Aluminum end plates vs galvanized steel
 - Pressure tested to 500 PSI
- Plenum coil combines an adjustable inlet adapter, cooling coil, and supply plenum into one easy install
- Fits furnace 17" to 23" wide (Adjustments plates included)



specifications



New StyleQuest Multi-Position Coils



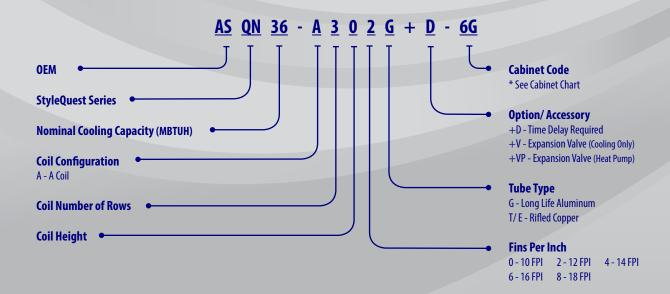
New StyleQuest Multi-Position Coil Patent Product

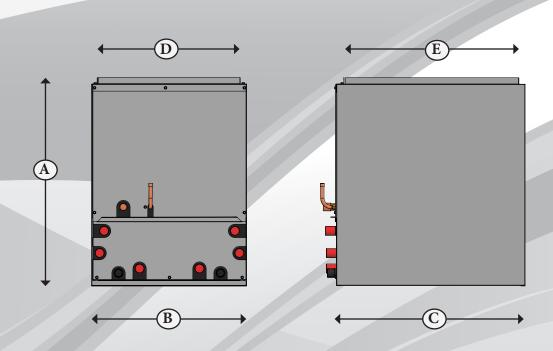
Features:

- Multi-Postion
- Up-Flow Horizontal Right or Up-Flow Horizontal Left Order your desired configuration
- Fully insulated embossed, galvanized cabinet
- Polycarbonate drain pans (Left, Right, and Vertical)
- Dual drain connections on each drain pan
- Long Life Aluminum or Rifled Copper tube option
- Aluminum fins and end plates
- Orifice Refrigerant Metering, Standard

Optional Features:

- Thermal Expansion Valves
- Powder painted cabinet
- Heat Pump application





			Cab	oinet Dimen	sions			
		Cabinet H	eight - A					
Cabinet Code	Collo Collo Collo Collo		Cabinet Depth - C	Opening Width - D	Opening Depth - E			
*ASQN - 5	21.25"	25.25"	28.75"	34.75"	14.50"	21.50"	13.25"	20.25"
*ASQN - 5G	21.25"	25.25"	28.75"	34.75"	14.00"	21.50"	12.25"	20.25"
**ASQN - 6	21.25"	25.25"	28.75"	34.75"	16.50"	21.50"	15.25"	20.25"
**ASQN - 6G	21.25"	25.25"	28.75"	34.75"	17.50"	21.50"	15.75"	20.25"
**ASQN - 6A	21.25"	25.25"	28.75"	34.75"	17.75"	21.50"	16.50"	20.25"
**ASQN - 8	21.25"	25.25"	28.75"	34.75"	21.50"	21.50"	20.00"	20.25"
**ASQN - 8G	21.25"	25.25"	28.75"	34.75"	21.00"	21.50"	19.25"	20.25"
**ASQN - 8Y	21.25"	25.25"	28.75"	34.75"	22.25"	21.50"	21.00"	20.25"
**ASQN - 8A	21.25"	25.25"	28.75"	34.75"	24.75"	21.50"	23.50"	20.25"
**ASQN - 9G	21.25"	25.25"	28.75"	34.75"	24.50"	21.50"	22.75"	20.25"

- Specify StyleQuest cabinet when ordering
- Specify Right or Left drain pan and refrigerant
- *5 & 5G Cabinet accommodates (1) Horizontal drain pan Only (RH or LH)
- **6 9G Cabinet accommodates (2) Horizontal drain pans, if desired
- Specifications may change without notice

Multi-Position Air Handler



"BLT"/"BLB"/"SL"
Multi-Position Air Handlers
Patent Product

Features:

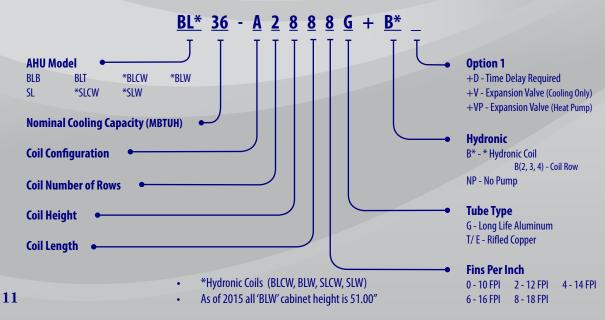
- Multi-Position Up-Flow and Horizontal (Units comes Up-Flow, Horizontal Left or Horizontal Right) (Field convertible to the opposite Horizontal direction)
- Attractive, powder painted exterior
- Fully insulated cabinet
- 208/ 230 VAC operation
- Time Delay Relay and Control Transformer
- Multi-Speed Direct Drive Blower
- SL* air flow from 600 to 1600 CFM
- BLT* air flow from 1200 to 2000 CFM
- BLB* air flow from 1200 to 2000 CFM

Optional Features:

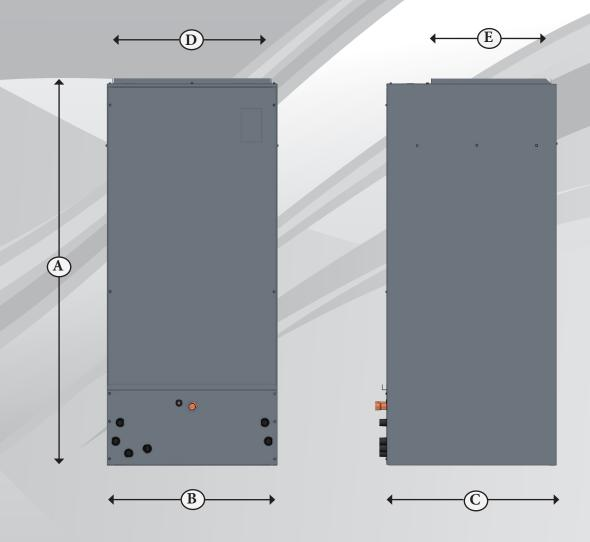
- Factory installed Thermal Expansion Valve
- Optional factory installed Electric Heat

3, 5, 6, 8, 10, 15, or 20 kW

- Electrical Disconnect is standard with 15 and 20 kW heaters
- Slide in Long Life Aluminum or Copper DX Coils available
- Field installed Heat kits available from 3 kW 20 kW



Multi-Position Air Handler



	Cabinet Dimensions										
Cabinet Cabinet Cabinet Supply Supp Model Height - A Width - B Depth - C Width - D Depth											
SL 18 - 36	45.00"	19.75″	21.75"	18.25"	15.00"						
BLT 42 - 60	51.00"	22.00"	23.00"	20.50"	15.50″						
BLB 48 - 60	55.00"	22.00"	23.00"	20.50"	15.50″						

Multi-Position Modular Air Handler

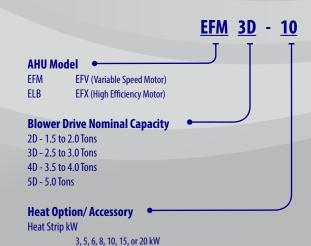


Features:

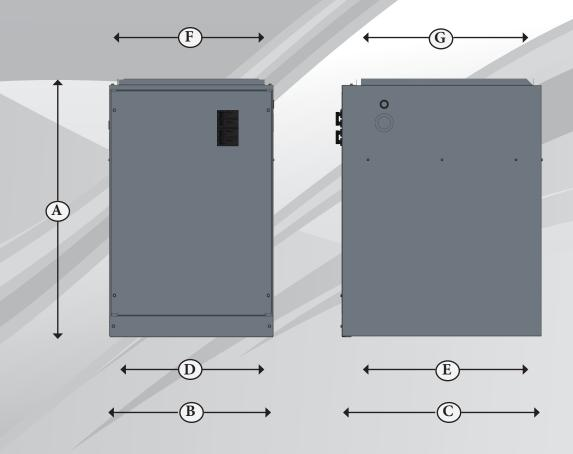
- Multi-Position Modular Air Handler
- Cabinet matches with AHRI Rated Coils
- Powder painted exterior
- Internal 1" Filter Rack
- Compact design
- 208/ 230 VAC operation
- 24 volt Control Transformer
- Fully insulated cabinet interior
- Long Life Aluminum or Rifled Copper tube

Optional Features:

- Electric Heat 3, 5, 6, 8, 10, 15, or 20 kW
- Twin Circuit protection provided on 15 & 20 kW models
- Field installed Heat kits available from 3 kW 20 kW



Multi-Position Modular Air Handler



Cabinet Dimensions										
Cabinet Cabinet Cabinet Return Return Supply Su ^{Model} Height - A Width - B Depth - C Width - D Depth - E Width - F Dep										
ELB	27.00"	17.25″	21.50"	17.25″	19.50"	16.75"	19.25"			
EFM	27.00"	21.25″	21.50″	19.50″	19.50"	19.50″	19.25″			

Ceiling Mounted Air Handlers

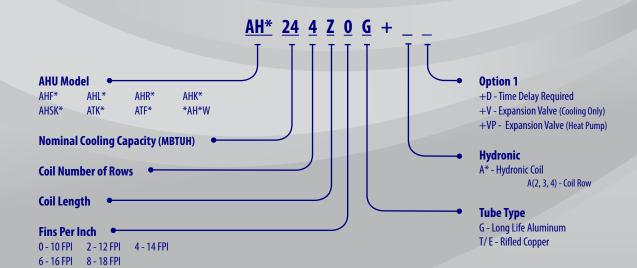


Mounted "AH*" Air Handlers
Patent Product

- Standard Internal Filter Rack
- Factory installed Time Delay Relay
- Pre-punched side mounting tabs for easier installations
- Long Life Aluminum or Rifled Copper tube
- Aluminum fins and end plates
- Powder coated, hinged access panels must be ordered separately
- Fully insulated embossed, galvanized steel cabinets

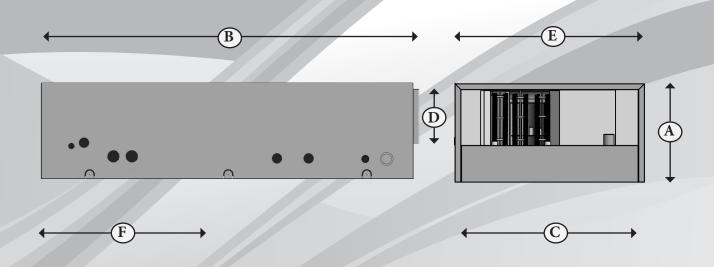
Features:

- Designed for installation in a furred down or dropped ceiling area
- Cooling Only, Cooling and Electric Heating, or Heat Pump with Electric back up
- Optional factory installed Electric Heat of either 3, 5, 6, 8, or 10 kW
- Cooling Capacities 1, 1.5, 2.0, 2.5, or 3.0 Nominal Tons
- Orifice Refrigerant metering is standard with Thermal Expansion Valves optional



- *AH*W Hydronic Air Handler
- * Specify on R or L (Right or Left)
- *AHR* / AHL* Side Discharge Units

Ceiling Mounted Air Handlers



	Cabinet Dimensions										
Model	Nominal Tonnage	Cabinet Height - A	Cabinet Length - B	Cabinet Width - C	Plenum Height - D	Plenum Width - E	Optional Return Opening - F	Access Grille Width	Access Grille Length	Filter Size	
AHF*	1, 1 1/2, 2, & 2 1/2	12.00"	47.00"	22.50″	8.00"	21.50″	21.00" x 7.50"	27.25"	51.25"	20.00" x 20.00"	
AHK*	1, 1 1/2, 2, & 2 1/2	12.00″	51.00″	22.50″	8.00"	21.50″	21.00" x 7.50"	27.25"	55.25"	20.00" x 20.00"	
AHSK*	1 - 3 Tons	12.00"	57.00"	22.50"	8.00"	21.50"	21.00"x7.50"	27.25"	59.25"	20.00"x20.00"	

	Cabinet Dimensions										
Model	Nominal Tonnage	Cabinet Height - A	Cabinet Length - B	Cabinet Width - C	Plenum Height - D	Plenum Width - E	Optional Return Opening - F	Access Grille Width	Access Grille Length	Filter Size	
	1, 1 1/2, 2, &	4 6 00 11	47.00"	22.50"	42.00"	20.50"	20.00% 44.50%	27.25"	54.25"	20.00% 20.00%	
ATF*	2 1/2	16.00"	47.00"	22.50"	12.00"	20.50"	20.00" x 11.50"	27.25"	51.25"	20.00" x 20.00"	
ATK*	3 Tons	16.00"	51.00"	22.50"	12.00"	20.50"	20.00" x 11.50"	27.25"	55.25"	20.00" x 20.00"	


Double Blower Ceiling Mounted Air Handlers



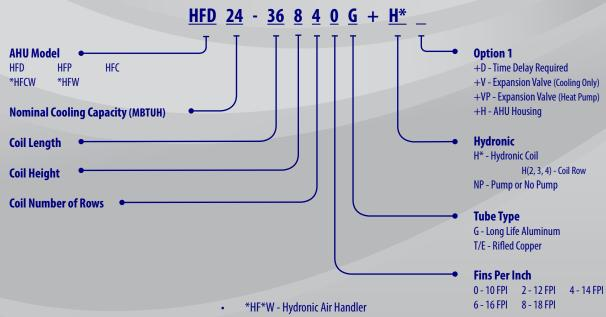


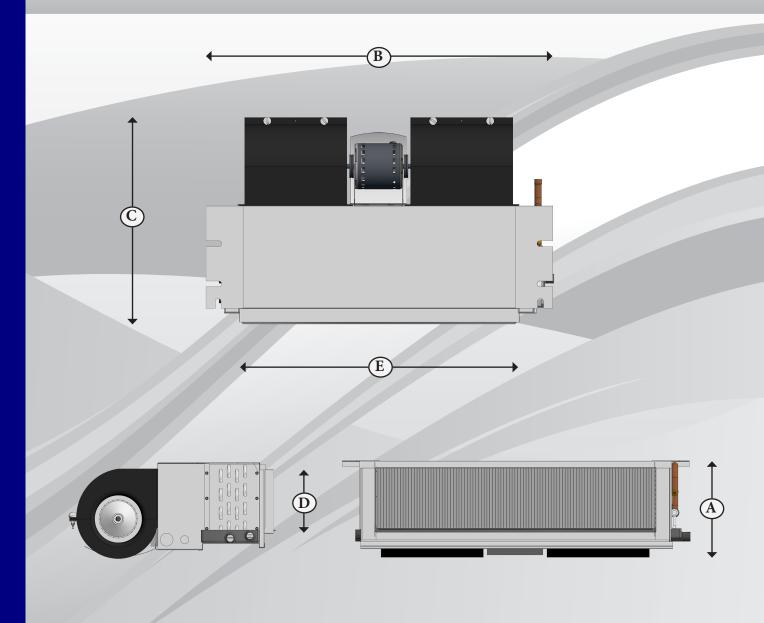
Easy access to service lines

- Designed for concealed installation in furred down ceilings
- Requires a Sealed Return Air Space
- Optional Long Life Aluminum or Copper DX Coils for Cooling Only or factory installed Electric Heat (208/230 VAC)
- Features:
- Unique polymer blower scroll separates for easy blower wheel and motor removal
- Corrosion resistant polycarbonate drain pan
- DX Coil, Electric Heat, motor, blower wheel, and polycarbonate drain pan are all serviceable from the bottom
- Rugged, durable, and easy to service



Blower Housing is easily removable for blower motor access.





	Cabinet Dimensions										
MODEL	Cabinet Cabinet Plenum Plenu Height - A Width - B Depth - C Height - D Width										
	10.00"	37.25"	20.50″	7.00"	30.00"						
HF**	10.00"	43.25"	20.50"	7.00"	36.00"						
	10.00"	49.25"	20.50"	7.00"	42.00"						

Wall Mounted Air Handlers



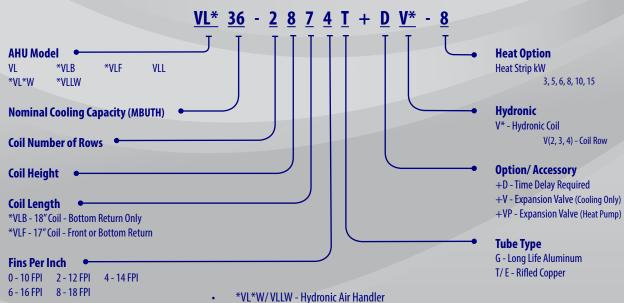
19

Features:

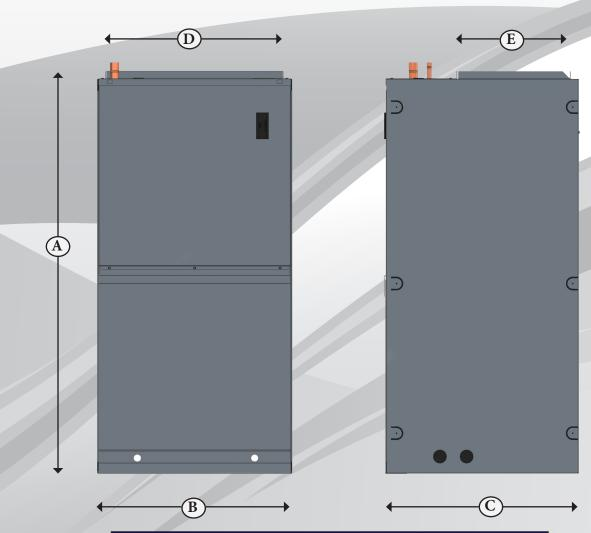
- Vertical Up-Flow application (See VL* Applications on Pages 23 24)
- Front Return Air
- Fully insulated cabinet
- Tabs for stud or wall mounting are stamped into cabinet exterior
- Long Life Aluminum or Copper DX Coils
- Aluminum fins and end plates
- 1.0 to 3.0 Tons Cooling Capacity
- 3/4" MPT Primary and Secondary drains
- 3/8" Liquid Refrigerant Line
- 3/4" Suction Refrigerant Line
- Time Delay Relay
- 24 volt Control Transformer
- 208/ 230 VAC operation

Optional Features:

- Factory or field install Heat Pump TXV and Check Valve
- Lower Coil panel for Bottom Return
- Front Return Grilles
- Factory installed Electric Heat, Disconnect, and Float Switch
- *Freeze Stat or Enter Water T Stat



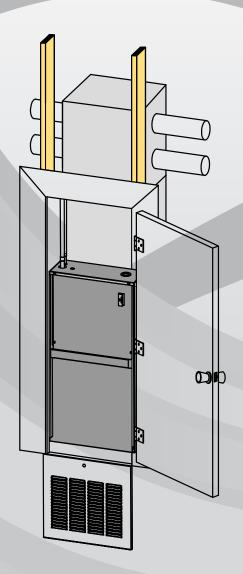
*VLB - 18" Coil - Bottom Return Only
*VLF - 17" Coil - Front or Bottom Return



Cabinet Dimensions							
Model	Cabinet Height - A	Cabinet Width - B	Cabinet Depth - C	Plenum Width - D	Plenum Depth - E	Filter Size	
VL 18 - 24	36.75"	18.25"	18.25"	16.50"	10.50"	18" x 18" x 1"	
VL*(B,F) 18 - 36	40.00"	20.00"	23.00"	18.50"	16.00″	20" x 20" x 1"	
VL*W (D,B,F) 18 - 36	40.00"	20.00"	23.00"	18.50"	16.00"	20" x 20" x 1"	
VLL 30 - 36	40.00"	24.00"	24.00"	22.25"	18.00"	24" x 24" x 1"	

OPTIONAL RETURN GRILLE					
Model	Height	Width			
UNIT MOUNTED GRILLES					
RTS - 1AS (VL)	38.00"	20.50"			
RTS - 2AS (VL*)	41.50"	22.50"			
WALL MOUNTED GRILLES					
RTU - 1AS (VL)	41.75″	22.75″			
RTU - 2AS (VL*,VL*W)	44.75"	24.75″			

VL* Applications

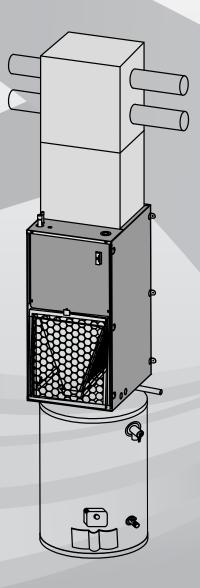


VL* Air Handler Installed in Closet

To install the VL* unit into the closet, remove bottom duct board and install a solid bottom door panel. Then install a filter grille below.

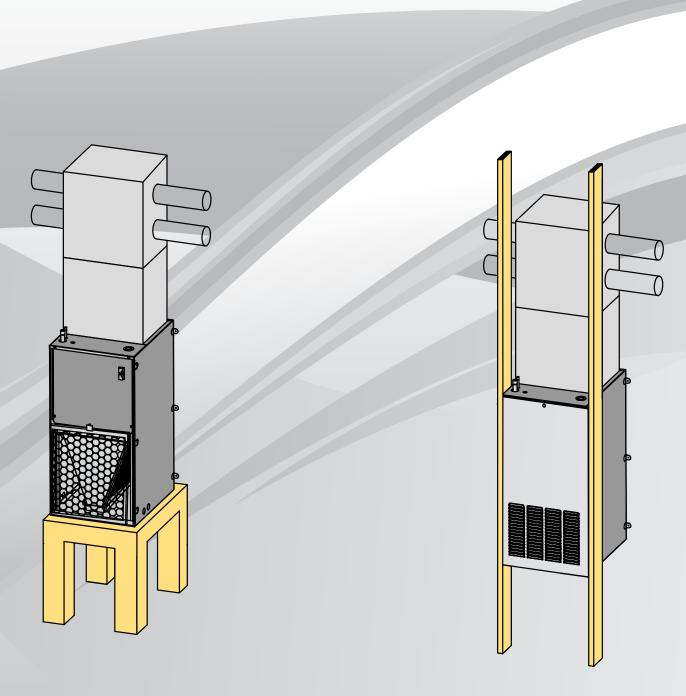
VL* Bottom Door Panel Part #

- VL* LCP 1AS
- VL* LCP 2AS



VL* Air Handler Installed Above a Water Heater

To install the VL* unit above a hot water heater, take solid panel off and install filter in front of the unit.



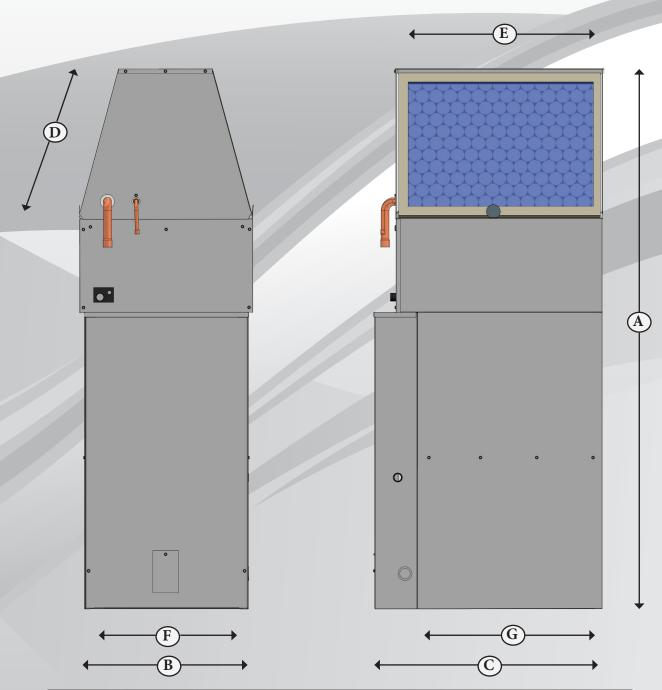
VL* Air Handler Attached to Back Wall OR Mounted on a Platform in Utility Room VL* Air Handler Installed in a Stud / Wall Mount Application

Filter Panel Available in Various Sizes

Mobile Home Modular Air Handlers



Mobile Home Products



Cabinet & Coil Dimensions							
	Cabinet & Coil			Return/ Filters (x2)		Supply (Downflow)	
Model	Height - A	Width - B	Depth - C	Height - D	Width - E	Width - F	Depth - G
ADFM - 3D w/ ANDF Coil	57.50″	18.50"	23.75"	16.00"	20.00"	15.50"	16.00"
ADFM - 4D w/ ANDF Coil	57.50″	18.50"	23.75"	16.00"	20.00"	15.50"	16.00"
ADFM - 5D w/ ANDF Coil	57.50"	18.50"	23.75"	16.00"	20.00"	15.50″	16.00"

Un-Cased Mobile Home Coils

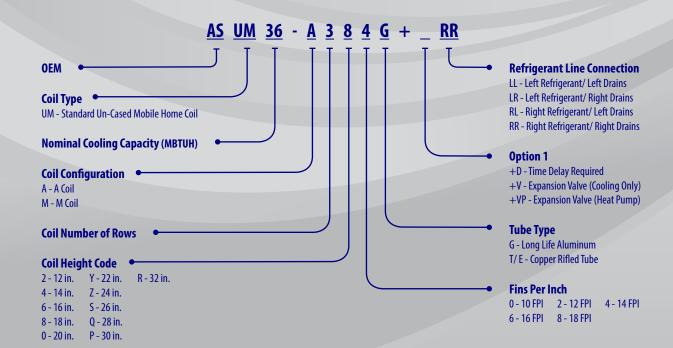


Standard Un-Cased Mobile Home Coil

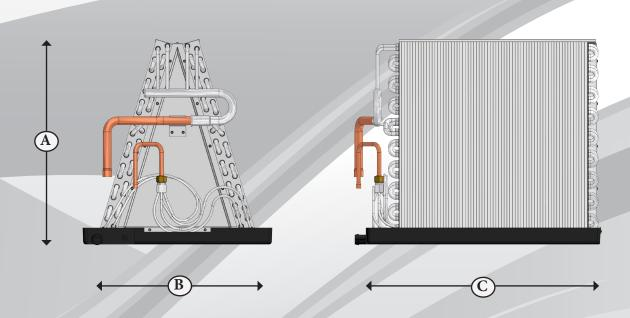
Features:

- Super-tough pitched polycarbonate drain pan
- Left Hand refrigerant and drain connections
- Flexible tube drain connection
- Exterior mounted metering device
- Factory or field installed TXV
- Coil elevated from condensate
- Long Life Aluminum or Rifled Copper tube
- Aluminum fins and end plates
- Pressure tested to 500 PSI
- R -410A compatible
- Quick-Connect fittings are optional
- (AERO-QUIP #6 & #11)
 - ** Add 'QC' to Model number
- 3/8" Liquid Line connection
- Suction Line Connections 3/4" on 1.5 to 3.0 Tons

7/8" on 3.5 to 5.0 Tons



Mobile Home Products



Cabinat Dimensions							
Cabinet Dimensions							
Model	Coil	Coil	Coil				
Number	Height - A	Width - B	Depth - C				
ASUM**- A244 (G, T) + D	14.50"	18.25"	19.50"				
ASUM**- A264 (G, T) + D	16.50″	18.25"	19.50″				
ASUM**- A266 (G, T) + D	16.50″	18.25"	19.50″				
ASUM**- A286 (G, T) + D	18.50″	18.25"	19.50″				
ASUM**- A362 (G, T) + D	16.50"	18.25"	19.50″				
ASUM**- A364 (G, T) + D	16.50″	18.25"	19.50″				
ASUM**- A382 (G, T) + D	18.50"	18.25"	19.50″				
ASUM**- A384 (G, T) + D	18.50″	18.25"	19.50″				
ASUM**- M242 (G, T) + D	14.50″	18.25"	19.50″				
ASUM**- M264 (G, T) + D	16.50″	18.25"	19.50″				
ASUM**- M284 (G, T) + D	18.50″	18.25"	19.50″				
ASUM**- M204 (G, T) + D	20.50″	18.25"	19.50″				
ASUM**- M206 (G,T) + D	20.50"	18.25"	19.50″				
ASUM**- M2Y4 (G, T) + D	22.50″	18.25"	19.50″				
ASUM**- M2Z4 (G,T) + D	22.50″	18.25"	19.50″				

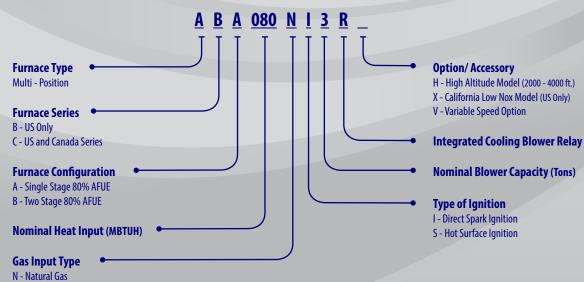
- ** Nominal Tonnage
- T/E-Copper
- G Long Life Aluminum
- Note: ADFM Air Handlers & the ANDF Coil are ordered separately to provide a variable of options

80% Furnaces



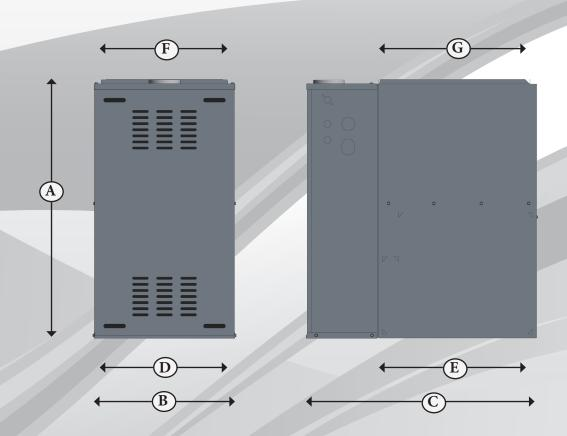
Features:

- Versatile One model fits any need, Up-Flow, Horizontal, or (with an easy 10-minute conversion) Down-Flow
- Efficient Computer designed Heat Exchanger and Burner
 System provide quiet, dependable 80% + Heating efficiency
- Compact Fits anywhere, only 31 5/8" tall. Allows space for add-on equipment including new 14+ SEER coils
- Quiet Four-Speed Split Capacitor blower motor provides quiet comfort to meet individual heating and cooling needs throughout the home
- Reliable Every Sub-Assembly is test fired before it is installed in the furnace
- Quick and Easy install and service
- Return Duct can enter from right, left, or bottom on all sides
- The SparkLite Ignition system provides reliable, efficient ignition using spark to light the main burners
- The Fan Timer features self-diagnostics and monitors all furnace functions for reliable operation
- Propane (LP) Adaptable Propane kits are available, and conversion requires a quick 10 minutes in the field



P - Propane Gas

Gas Furnaces



Cabinet Dimensions								
	Cabinet			Return		Supply		
Model	Height - A	Width - B	Depth - C	Width - D	Depth - E	Width - F	Depth - G	
ABA040NI2R	31.63"	14.50"	28.81"	12.75"	18.90"	12.94"	18.94"	
ABA040NI3R	31.63"	14.50"	28.81"	12.75"	18.90"	12.94″	18.94"	
ABA060NI2R	31.63"	14.50"	28.81"	12.75"	18.90"	12.94"	18.94"	
ABA060NI3R	31.63"	14.50"	28.81"	12.75"	18.90"	12.94"	18.94"	
ABA060NI4R	31.63"	17.50″	28.81"	15.75"	18.90"	15.94"	18.94"	
ABA080NI2R	31.63"	14.50"	28.81"	12.75"	18.90"	12.94"	18.94"	
ABA080NI3R	31.63"	14.50"	28.81"	12.75"	18.90"	12.94"	18.94"	
ABA080NI4R	31.63"	17.50"	28.81"	15.75"	18.90"	15.94"	18.94"	
ABA080NI5R	31.63"	20.50"	28.81"	18.75"	18.90"	18.94"	18.94"	
ABA100NI3R	31.63"	17.50″	28.81"	15.75"	18.90"	15.94"	18.94"	
ABA100NI4R	31.63"	17.50"	28.81"	15.75"	18.90"	15.94"	18.94"	
ABA100NI5R	31.63"	20.50"	28.81"	18.75"	18.90"	18.94"	18.94"	
ABA120NI4R	31.63"	20.50"	28.81"	18.75"	18.90"	18.94"	18.94"	
ABA120NI5R	31.63"	20.50"	28.81"	18.75"	18.90"	18.94"	18.94"	
ABA140NI4R	31.63"	23.50"	28.81"	21.75"	18.90"	21.94"	18.94"	
ABA140NI5R	31.63"	23.50"	28.81"	21.75"	18.90"	21.94"	18.94"	

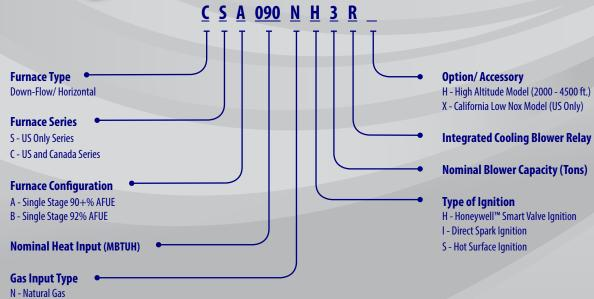
90% - 92% Down-flow & Horizontal Furnaces



Features:

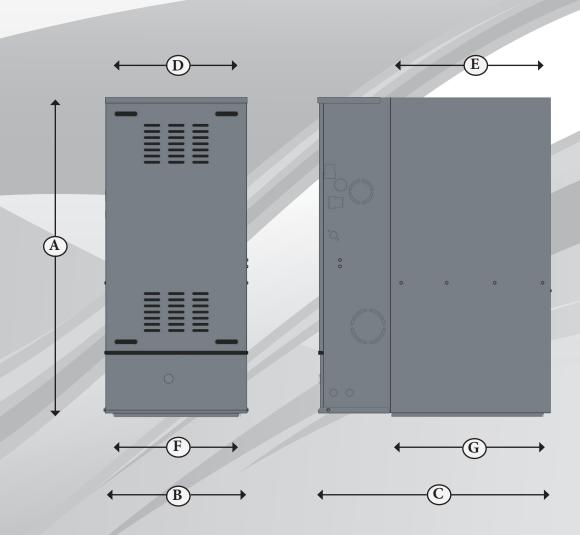
- 90% + AFUE
- Weld-less, Tubular Heat Exchanger
- Self-diagnosing control system
- Patented High Temperature Limit Switch
- High Altitude option with 4-Speed blowers
- Easy service access with no door switches
- Every furnace must pass a 34 point Factory Operational Test
- Power terminals provided for Humidifier and Electric Air Cleaner
- Each attractive cabinet is galvanized and then painted
- Front panel combustion view port

Down-Flow & Horizontal Furnace Patent Product



P - Propane Gas

Gas Furnaces



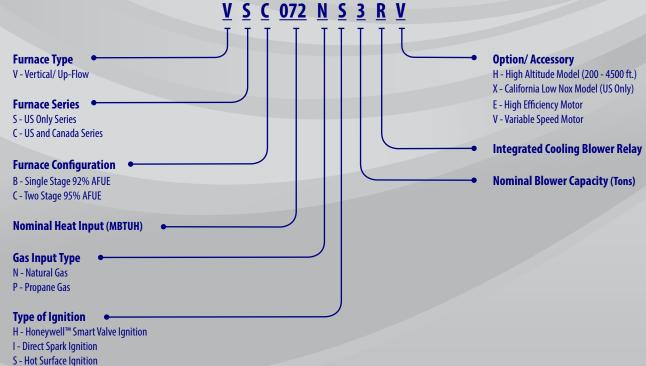
Cabinet Dimensions							
Model	Cabinet Height - A	Cabinet Width - B	Cabinet Depth - C	Return Width - D	Return Depth - E	Supply Width - F	Supply Depth - G
CSA054NH3R	39.00"	17.50"	28.81"	15.94"	20.00"	15.75"	19.00"
CSA072NH3R	39.00"	17.50″	28.81"	15.94″	20.00"	15.75"	19.00"
CSA072NH4R	39.00"	20.50"	28.81"	18.94"	20.00"	18.75"	19.00"
CSA090NH3R	39.00"	17.50″	28.81"	15.94″	20.00"	15.75″	19.00″
CSA090NH4R	39.00"	20.50"	28.81"	18.94"	20.00"	18.75"	19.00"
CSA108NH3R	39.00"	23.50"	28.81"	21.94"	20.00"	21.75"	19.00"
CSA126NH5R	39.00"	23.50"	28.81"	21.94"	20.00"	21.75″	19.00"

92% - 95% High Efficiency Condensing Furnaces

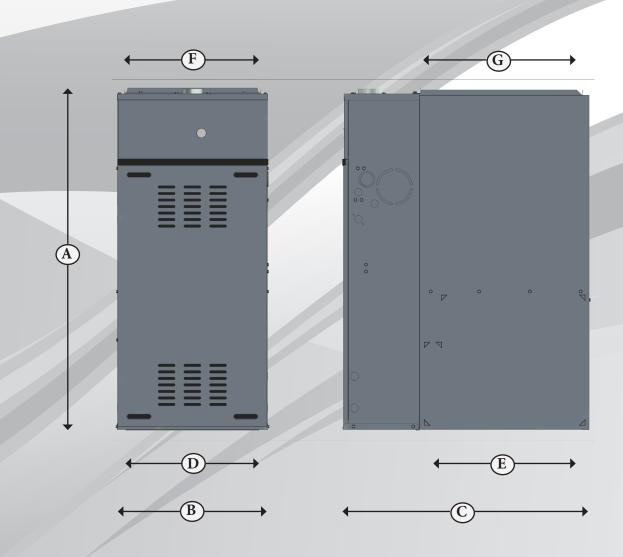


Features: *(2 - Stage Furnaces)

- High Efficiency 2 Stage, 92 + % AFUE
- Weld-less, Tubular Heat Exchanger
- ECM Variable Speed Motor
- Patented High Temperature Limit Switch
- Easy service access with no door switches
- Power terminals provided for Humidifier and EAC
- High Altitude option
- Comprehensive 34 point Factory Operational Test
- Combustion view port in front access panel
- *** Current government tax credit program eligible
- Self-diagnosing control system
- 5 Code Memory storage
- Dual Pressure Switch operation



Gas Furnaces



Cabinet Dimensions							
Model	Cabinet Height - A	Cabinet Width - B	Cabinet Depth - C	Return Width - D	Return Depth - E	Supply Width - F	Supply Depth - G
VS*054N*3R*	39.00"	17.50″	28.81"	15.75"	18.88"	15.94″	18.94"
VS*072N*3R*	39.00"	17.50"	28.81"	15.75"	18.88"	15.94″	18.94"
VS*072N*4R*	39.00"	20.50"	28.81"	18.75"	18.88"	18.94"	18.94"
VS*090N*3R*	39.00"	17.50″	28.81"	15.75"	18.88"	15.94″	18.94"
VS*090N*4R*	39.00"	20.50"	28.81"	18.75"	18.88"	18.94"	18.94"
VS*108N*5R*	39.00"	23.50"	28.81"	21.75"	18.88″	21.94″	18.94"
VS*126N*5R*	39.00"	23.50"	28.81"	21.75"	18.88"	21.94″	18.94"

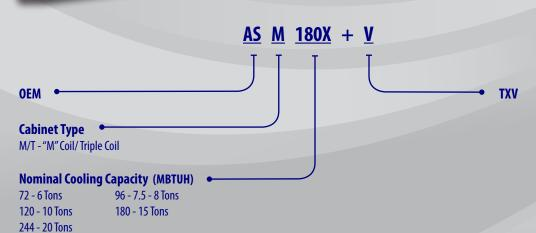
Single Circuit



Features:

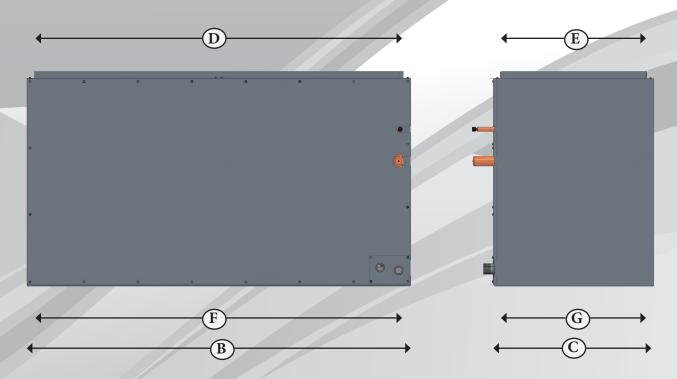
- Choose between 6 to 20 Ton Nominal Capacity
- Long Life Aluminum or Rifled Copper tubing
- Heavy, Aluminum fins and end plates
- Single or Dual Refrigerant Circuits.
- Fixed orifice or Expansion Valve Refrigerant Metering
- Polycarbonate drain pans
- Coils are pressure tested to 500 PSI before assembly
- Attractive, corrosion resistant painted steel casing
- May be combined with additional units

Single Circuit Commercial Patent Product



Commercial Coils

Commercial Single Circuit



R-22 Commercial Dimensions								
		Cabinet			Top Opening		Bottom Opening	
Model	Capacity	Height - A	Length - B	Depth - C	Width - D	Depth - E	Width - F	Depth - G
ASM90X + V (R22)	6 Tons	24.00"	42.00"	21.50"	40.25"	19.75"	40.75"	20.25"
ASM102X + V (R22)	7.5 Tons	26.00"	42.00"	21.50"	40.25"	19.75"	40.75"	20.25"
ASM146X + V (R-22)	10 Tons	28.00"	52.00"	21.50"	50.25"	19.75"	50.75"	20.25"
ASM180X + V (R22)	15 Tons	28.00"	65.00"	21.50"	63.25"	19.75"	63.75"	20.25"
ASM240X + V (R22)	20 Tons	36.00"	65.00"	21.50"	63.25"	19.75"	63.75"	20.25"

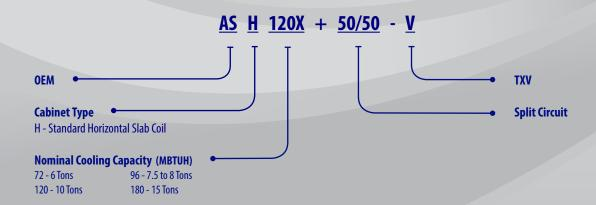
R-410a Commercial Dimensions								
		Cabinet			Top Opening		Bottom Opening	
Model	Capacity	Height - A	Length - B	Depth - C	Width - D	Depth - E	Width - F	Depth - G
ASM72X + V (R410a)	6 Tons	26.00"	42.00"	21.50"	40.25"	19.75"	40.75"	20.25"
ASM96X + V (R410a)	7.5 Tons	28.00"	42.00"	21.50"	40.25"	19.75"	40.75"	20.25"
ASM120X + V (R410a)	10 Tons	28.00"	52.00"	21.50"	50.25"	19.75"	50.75"	20.25"
ASM180X + V (R410a)	15 Tons	28.00"	65.00"	21.50"	63.25"	19.75"	63.75"	20.25"
ASM244X + V (R410a)	20 Tons	36.00"	65.00"	21.50"	63.25"	19.75"	63.75"	20.25"

Commercial Coils



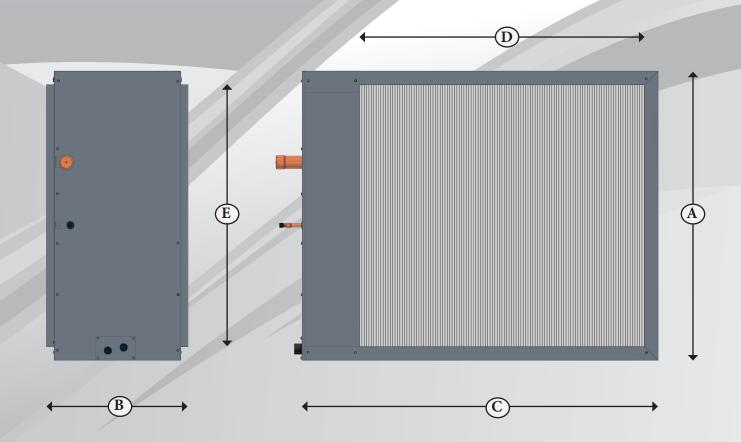
Split Circuit

- Choose between 6 to 20 Ton Nominal Capacity
- Long Life Aluminum or Rifled Copper tubing
- Heavy, Aluminum fins and end plates
- Single or Dual Refrigerant Circuits
- Fixed orifice or Expansion Valve Refrigerant Metering
- Polycarbonate drain pans
- Coils are pressure tested to 500 PSI before assembly
- Attractive, corrosion resistant painted steel casing
- · May be combined with additional units



Commercial Coils

Commercial Split Circuit



Cabinet Dimensions						
Model	Cabinet Height - A	Cabinet Width - B	Cabinet Length - C	Plenum Width - D	Plenum Height - E	
ASH72X - 1	24.50"	16.00"	45.00"	40.00"	21.00"	
ASH96X - 1	24.50"	16.00"	45.00"	40.00"	21.00"	
ASH120X - 1	36.50"	16.00"	45.00"	40.00"	33.50"	
ASH180X - 1	36.50"	16.00"	69.25"	60.00"	33.50"	

Aluminum Coil Series

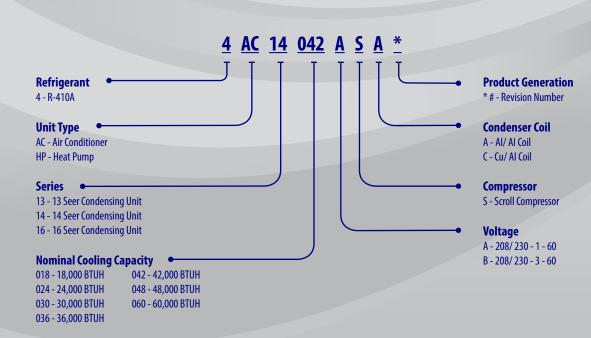


13 - 14+ Seer R-410A Air Conditioners
Patent Product

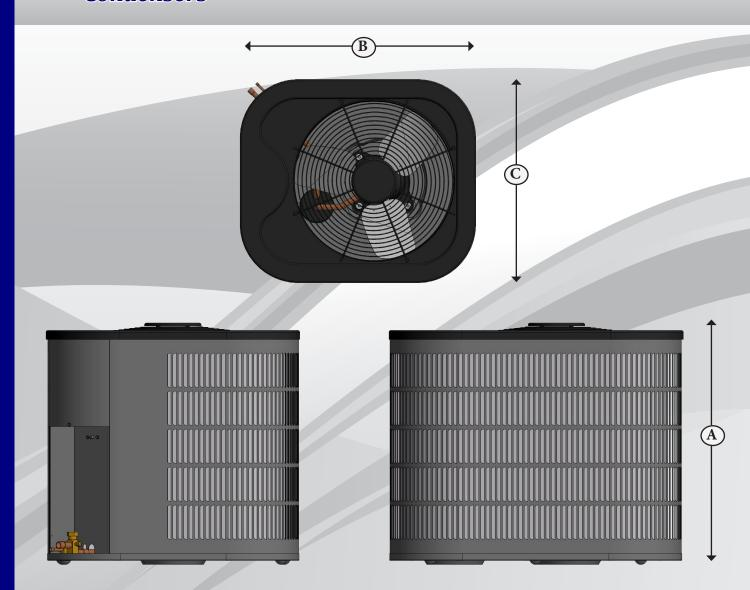


Features:

- Compact High Efficiency Design
- Single, Multi-Family, and Light Commercial applications
- One Foot Print 1.5 to 5.0 Tons
- Sound Absorbing Injection Molded Top Cap
- Corrosion resistant, powder painted, galvanized steel casing. Fully Louvered
- Long Life "Triple A" Aluminum Condensers
- High Efficiency Compressor Scrolls on 1.5+ Tons
- Liquid Line Drier (Shipped Not Installed)
 3/8" Liquid Line Connection
- Suction Line Connections 3/4" on 1.5 to 3.0 Tons 7/8" on 3.5 to 5.0 Tons
- Easy access brass Service Valves
- Easy serviceability, a single screw opens the Electrical Access Panel
- Grille/ Motor Mount for quiet fan operation
- Cooling Capacity 5.28 to 17.60 kW



Condensers



Cabinet Dimensions							
Model	Cabinet Height - A	Cabinet Length - B	Cabinet Width - C				
4AC13018ASA1	16.50″	36.25"	31.25″				
4AC13024ASA1	20.50"	36.25"	31.25″				
4AC13030ASA1	20.50"	36.25"	31.25″				
4AC13036ASA1	24.50"	36.25"	31.25″				
4AC13042ASA1	24.50"	36.25"	31.25″				
4AC13048ASA1	24.50″	36.25"	31.25″				
4AC13060ASA1	28.50"	36.25"	31.25″				
4AC14018ASA1	20.00"	36.25"	31.25″				
4AC14024ASA1	20.00"	36.25"	31.25"				
4AC14030ASA1	24.50"	36.25"	31.25″				
4AC14036ASA1	24.50"	36.25"	31.25″				
4AC14042ASA1	28.50"	36.25"	31.25″				
4AC14048ASA1	28.50"	36.25"	31.25"				
4AC14060ASA1	32.00"	36.25"	31.25"				

Evaporator Coils



Un-Cased Vertical Coils Pages 1 - 2





Up-Flow Cased Coils Pages 3 - 4

Air Handlers



Multi-Position Air Handlers Pages 11 - 12



Multi-Position Modular Air Handlers Pages 13 - 14

Mobile Home Products



Down-Flow Mobile Home Modular Air Handler Pages 25 - 26




Un-Cased Mobile Home Coils Pages 27 - 28

Index



Horizontal Slab Coils Pages 5 - 6



Horizontal Plenum Coils Pages 7 - 8



StyleQuest Multi-Position Coils Pages 9 - 10



Ceiling Mounted Air Handlers Pages 15 - 16



Double Blower Ceiling Mounted Air Handlers
Pages 17 - 18



Mounted Air Handlers Pages 19 - 24

Gas Furnaces



80 % Furnaces Pages 29 - 30



90% - 92% Down-Flow & Horizontal Furnaces Pages 31 - 32



High Efficiency Condensing Furnaces
Pages 33 - 34

Commercial Coils



Commercial Single Circuit Pages 35 - 36

Commercial Split Circuit Pages 37 - 38



Condensers



Aluminum Coil Series 13 - 14+ Seer R - 410A Air Conditioners Pages 39 - 40

Future Innovative Products

AMC60

AllStyle Mobile Home Commercial



AMCP

AllStyle Mobile Home Commercial Piggyback

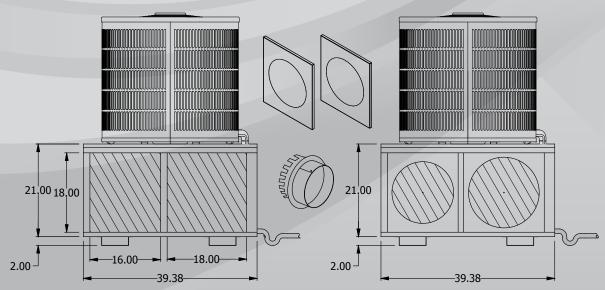


Future Innovative Products



Patent Pending

A new product manufactured by AllStyle A/C Manufacturing.
The AMCP
AllStyle Mobile Home or Commercial Piggyback



AMCP Units are shipped with round duct adapters installed

Remove round duct adapters if square duct adapters are required

Notes



With our innovative products that provide easy serviceability, less manpower, and low operating costs, AllStyle Coil Company, L.P., will continue to be the premier independent coil company.



Proudly Made in the U.S.A. 8.2015