

COMMERCIAL REPLACEMENT PARTS LIST High Efficiency Commercial Gas Water Heater



EF120T(400,500)3N(A)3

Includes Hydrojet® Total Performance System

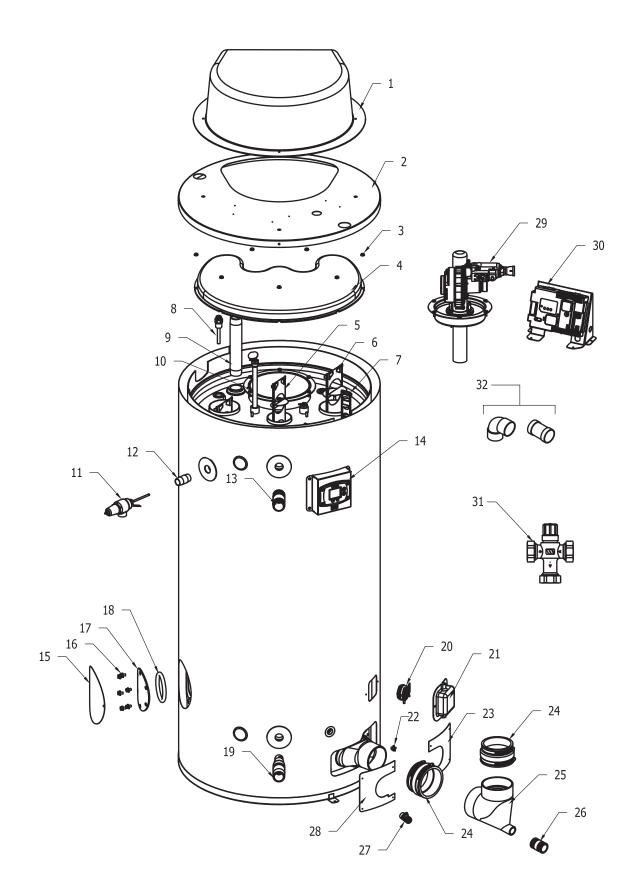
Effective: February, 2019 ECO 8160

NOTE: BOTH MODEL AND SERIAL NUMBERS ARE REQUIRED FOR ORDERING REPLACEMENT PARTS

Dimensions and specifications subject to change without notice.



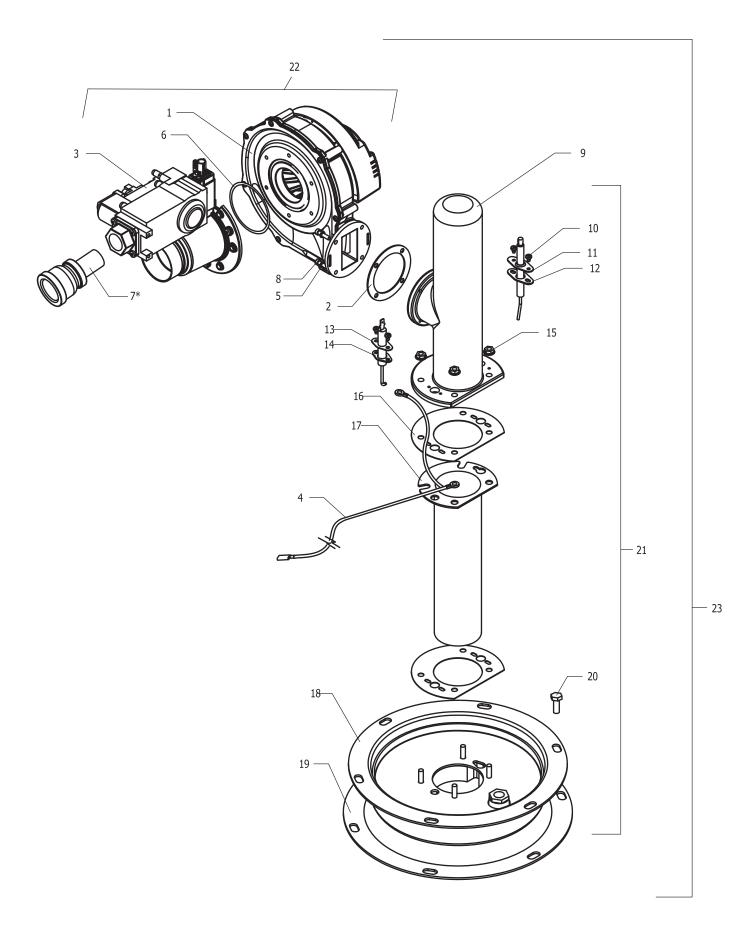
As required by the state of California Proposition 65.





Item Description EF120T4003N 1 Surround with Latches 239-5381-00 2 Jacket Head 239-5381-00 3 Hex Nut 1/4-20 Serrated 239-43297-00 4 Exhaust Collector 239-43297-00 5 Baffle 4" Flue (1 req'd) 239-53308-00 7 Baffle 5" Flue (2 req'd) 239-53308-00 8 Sensor Well 239-45658-01 9 Top Outlet Nipple 229-40913-01 10 Power Anode (2 req'd) 224-46075-00 11 T&P Valve 230-33630-04 12 T&P Nipple 229-40913-01 10 Power Anode (2 req'd) 224-46075-00 11 T&P Valve 230-33630-04 12 T&P Valve 230-3363-04 13 Front Outlet Nipple 229-40913-02 14 Control Display Assembly SEE PAGE 6 15 Cleanout Cover Access 243-20299-00 16 Screw 5/16 - 18 x 3/4 (5 req'd) 239-46037-01 17 Cleanout Cover <			Model
2 Jacket Head 239-53427-00 3 Hex Nut 1/4-20 Serrated 239-53037-00 4 Exhaust Collector 239-53037-00 5 Baffle 4" Flue (1 req'd) 239-45039-00 6 Baffle 5" Flue (1 req'd) 239-45658-00 8 Sensor Well 239-45658-01 9 Top Outlet Nipple 229-40913-01 10 Power Anode (2 req'd) 224-46075-00 11 T&P Valve 230-33630-04 12 T&P Nipple 229-40913-01 10 Power Anode (2 req'd) 224-46075-00 11 T&P Valve 230-33630-04 12 T&P Nipple 229-50053-02 13 Front Outlet Nipple 229-40913-02 14 Control Display Assembly SEE PAGE 6 15 Cleanout Cover Access 243-20299-00 16 Screw 5/16 - 18 x 3/4 (5 req'd) 239-32970-00 17 Cleanout Cover 205-18427-00 18 Cleanout Cover 205-18427-00 19 Inlet Diptube <t< td=""><td>Item</td><td>Description</td><td>EF120T4003N</td></t<>	Item	Description	EF120T4003N
3 Hex Nut 1/4-20 Serrated 239-43297-00 4 Exhaust Collector 239-53037-00 5 Baffle 4" Flue (1 req'd) 239-46099-00 6 Baffle 2" Flue (2 req'd) 239-4658-00 7 Baffle 2" Flue (19 Req'd) 239-46558-01 9 Top Outlet Nipple 239-46558-01 9 Top Outlet Nipple 239-43658-01 10 Power Anode (2 req'd) 224-46075-00 11 T&P Valve 230-33630-04 12 T&P Naple 229-50053-02 13 Front Outlet Nipple 229-50053-02 13 Front Outlet Nipple 229-40913-02 14 Control Display Assembly SEE PAGE 6 15 Cleanout Cover Access 243-20299-00 16 Screw 5/16 - 18 x 3/4 (5 req'd) 239-3207-00 17 Cleanout Cover 205-18427-00 18 Cleanout Gasket 205-18427-00 19 Inlet Diptube 239-43238-03 20 Exhaust Limit Switch 239-43238-03 21 <td< td=""><td>1</td><td>Surround with Latches</td><td>239-53581-00</td></td<>	1	Surround with Latches	239-53581-00
4 Exhaust Collector 239-53037-00 5 Baffle 4" Flue (1 req'd) 239-46099-00 6 Baffle 5" Flue (2 req'd) 239-45658-00 7 Baffle 2" Flue (19 Req'd) 239-45658-00 8 Sensor Well 233-46558-01 9 Top Outlet Nipple 229-40913-01 10 Power Anode (2 req'd) 224-46075-00 11 T&P Nipple 229-50053-02 13 Front Outlet Nipple 229-40913-02 14 Control Display Assembly SEE PAGE 6 15 Cleanout Cover Access 243-20299-00 16 Screw 5/16 - 18 x 3/4 (5 req'd) 239-4507-00 17 Cleanout Cover Access 243-20299-00 18 Cleanout Cover Access 243-20299-00 16 Screw 5/16 - 18 x 3/4 (5 req'd) 239-4503-01 17 Cleanout Gasket 205-18428-00 20 Exhaust Pressure Switch 239-4603-01 21 Intel Diptube 239-45338-00 22 Exhaust Limit Switch 239-43238-03 23 Service Door Right 239-53384-00	2	Jacket Head	239-53427-00
5 Baffle 4" Flue (1 req'd) 239-46099-00 6 Baffle 5" Flue (2 req'd) 239-3308-00 7 Baffle 5" Flue (2 req'd) 239-4658-00 8 Sensor Well 233-46558-01 9 Top Outlet Nipple 229-40913-01 10 Power Anode (2 req'd) 224-46075-00 11 T&P Valve 230-33630-04 12 T&P Nipple 229-50053-02 13 Front Outlet Nipple 229-40913-01 14 Control Display Assembly SEE PAGE 6 15 Cleanout Cover Access 243-20299-00 16 Screw 5/16 - 18 x 3/4 (5 req'd) 239-32970-00 17 Cleanout Cover 205-18428-00 18 Cleanout Cover 205-18427-00 19 Inlet Diptube 229-53188-00 20 Exhaust Pressure Switch 239-43238-03 21 Pressure Switch Cover 239-53487-00 22 Exhaust Limit Switch 239-53384-00 23 Exhaust Coupler 239-53385-00 23 Exha	3	Hex Nut 1/4-20 Serrated	239-43297-00
6 Baffle 5" Flue (2 req'd) 239-53308-00 7 Baffle 2" Flue (19 Req'd) 239-45658-00 8 Sensor Well 233-46558-01 9 Top Outlet Nipple 229-40913-01 10 Power Anode (2 req'd) 224-46075-00 11 T&P Valve 230-33630-04 12 T&P Nipple 229-50053-02 13 Front Outlet Nipple 229-40913-02 14 Control Display Assembly SEE PAGE 6 15 Cleanout Cover Access 243-20299-00 16 Screw 5/16 - 18 x 3/4 (5 req'd) 239-32970-00 17 Cleanout Cover 205-18428-00 18 Cleanout Cover 205-18427-00 19 Inlet Diptube 229-53188-00 20 Exhaust Pressure Switch 239-4037-01 21 Pressure Switch Cover 239-43238-03 22 Exhaust Limit Switch 239-53384-00 23 Exhaust Coupler 239-53384-00 24 Exhaust Coupler 239-53385-00 23 Drain Valv	4	Exhaust Collector	239-53037-00
7 Baffle 2" Flue (19 Req'd) 239-45658-00 8 Sensor Well 233-46558-01 9 Top Outlet Nipple 229-40913-01 10 Power Anode (2 req'd) 224-46075-00 11 T&P Valve 230-33630-04 12 T&P Nipple 229-50053-02 13 Front Outlet Nipple 229-40913-01 14 Control Display Assembly SEE PAGE 6 15 Cleanout Cover Access 243-20299-00 16 Screw 5/16 - 18 x 3/4 (5 req'd) 239-33970-00 17 Cleanout Cover 205-18428-00 18 Cleanout Cover 205-18427-00 19 Inlet Diptube 229-53188-00 20 Exhaust Pressure Switch 239-43037-01 21 Pressure Switch Cover 239-80281-03 22 Exhaust Limit Switch 239-53487-00 24 Exhaust Coupler 239-53487-00 24 Exhaust Coupler 239-53385-00 23 Service Door Right 239-53385-00 24 Exhaust Coupler 239-53385-00 25 Condensate Elbow	5	Baffle 4" Flue (1 req'd)	239-46099-00
8 Sensor Well 233-46558-01 9 Top Outlet Nipple 229-40913-01 10 Power Anode (2 req'd) 224-46075-00 11 T&P Valve 230-33630-04 12 T&P Nipple 229-50053-02 13 Front Outlet Nipple 229-40913-02 14 Control Display Assembly SEE PAGE 6 15 Cleanout Cover Access 243-20299-00 16 Screw 5/16 - 18 x 3/4 (5 req'd) 239-32970-00 17 Cleanout Cover 205-18428-00 18 Cleanout Cover 205-18428-00 18 Cleanout Gasket 205-18427-00 19 Inlet Diptube 229-53188-00 20 Exhaust Pressure Switch 239-46037-01 21 Pressure Switch Cover 239-46037-01 22 Exhaust Limit Switch 239-43238-03 23 Service Door Right 239-53384-00 24 Exhaust Coupler 239-53384-00 25 Condensate Coupler 239-53385-00 27 Drain Valve	6	Baffle 5" Flue (2 req'd)	239-53308-00
9 Top Outlet Nipple 229-40913-01 10 Power Anode (2 req'd) 224-46075-00 11 T&P Valve 230-33630-04 12 T&P Nipple 229-40913-02 13 Front Outlet Nipple 229-40913-02 14 Control Display Assembly SEE PAGE 6 15 Cleanout Cover Access 243-20299-00 16 Screw 5/16 - 18 x 3/4 (5 req'd) 239-32970-00 17 Cleanout Cover 205-18428-00 18 Cleanout Gasket 205-18427-00 19 Inlet Diptube 229-40037-01 21 Pressure Switch 239-46037-01 21 Pressure Switch Cover 239-80281-03 22 Exhaust Limit Switch 239-53384-00 23 Service Door Right 239-53384-00 24 Exhaust Coupler 239-53384-00 25 Condensate Elbow 239-53386-00 26 Condensate Elbow 239-53386-00 27 Darin Valve 227-48070-02 28 Service Door Left	7	Baffle 2" Flue (19 Req'd)	239-45658-00
10 Power Anode (2 req'd) 224-46075-00 11 T&P Valve 230-33630-04 12 T&P Nipple 229-50053-02 13 Front Outlet Nipple 229-40913-02 14 Control Display Assembly SEE PAGE 6 15 Cleanout Cover Access 243-20299-00 16 Screw 5/16 - 18 x 3/4 (5 req'd) 239-32970-00 17 Cleanout Cover 220-518428-00 18 Cleanout Gasket 205-18427-00 19 Inlet Diptube 229-53188-00 20 Exhaust Pressure Switch 239-46037-01 21 Pressure Switch Cover 239-80281-03 22 Exhaust Limit Switch 239-53384-00 23 Service Door Right 239-53384-00 24 Exhaust Coupler 239-53385-00 23 Service Door Left 239-53385-00 24 Exprise Door Left 239-53486-00 29 Burner Assembly (Specify Model) SEE PAGE 4 30 Control Panel Assembly SEE PAGE 6 31	8	Sensor Well	233-46558-01
11 T&P Valve 230-33630-04 12 T&P Nipple 229-50053-02 13 Front Outlet Nipple 229-40913-02 14 Control Display Assembly SEE PAGE 6 15 Cleanout Cover Access 243-20299-00 16 Screw 5/16 - 18 x 3/4 (5 reg'd) 239-32970-00 17 Cleanout Cover 205-18428-00 18 Cleanout Gasket 205-18428-00 19 Inlet Diptube 229-53188-00 20 Exhaust Pressure Switch 239-46037-01 21 Pressure Switch Cover 239-80281-03 22 Exhaust Limit Switch 239-43238-03 23 Service Door Right 239-53487-00 24 Exhaust Coupler 239-53384-00 25 Condensate Elbow 239-53385-00 26 Condensate Coupler 239-53385-00 27 Drain Valve 227-48070-02 28 Service Door Left 239-53486-00 29 Burner Assembly (Specify Model) SEE PAGE 6 31 Thermostatic Mixing (Optional) 239-51778-00	9	Top Outlet Nipple	229-40913-01
12 T&P Nipple 229-50053-02 13 Front Outlet Nipple 229-40913-02 14 Control Display Assembly SEE PAGE 6 15 Cleanout Cover Access 243-20299-00 16 Screw 5/16 - 18 x 3/4 (5 req'd) 239-32970-00 17 Cleanout Cover 205-18428-00 18 Cleanout Gasket 205-18428-00 19 Inlet Diptube 229-53188-00 20 Exhaust Pressure Switch 239-46037-01 21 Pressure Switch Cover 239-480281-03 22 Exhaust Limit Switch 239-43238-03 23 Service Door Right 239-53384-00 24 Exhaust Coupler 239-53384-00 25 Condensate Elbow 239-53384-00 26 Condensate Coupler 239-53385-00 27 Drain Valve 227-48070-02 28 Service Door Left 239-53486-00 29 Burner Assembly (Specify Model) SEE PAGE 6 31 Thermostatic Mixing (Optional) 239-51778-00	10	Power Anode (2 req'd)	224-46075-00
13 Front Outlet Nipple 229-40913-02 14 Control Display Assembly SEE PAGE 6 15 Cleanout Cover Access 243-20299-00 16 Screw 5/16 - 18 x 3/4 (5 req'd) 239-32970-00 17 Cleanout Cover 205-18428-00 18 Cleanout Gasket 205-18427-00 19 Inlet Diptube 229-53188-00 20 Exhaust Pressure Switch 239-46037-01 21 Pressure Switch Cover 239-80281-03 22 Exhaust Limit Switch 239-43238-03 23 Service Door Right 239-53487-00 24 Exhaust Coupler 239-53384-00 25 Condensate Elbow 239-53385-00 27 Drain Valve 227-48070-02 28 Service Door Left 239-53486-00 29 Burner Assembly (Specify Model) SEE PAGE 4 30 Control Panel Assembly SEE PAGE 6 31 Thermostatic Mixing (Optional) 239-51778-00	11	T&P Valve	230-33630-04
14 Control Display Assembly SEE PAGE 6 15 Cleanout Cover Access 243-20299-00 16 Screw 5/16 - 18 x 3/4 (5 req'd) 239-32970-00 17 Cleanout Cover 205-18428-00 18 Cleanout Gasket 205-18427-00 19 Inlet Diptube 229-53188-00 20 Exhaust Pressure Switch 239-46037-01 21 Pressure Switch Cover 239-80281-03 22 Exhaust Limit Switch 239-43238-03 23 Service Door Right 239-53487-00 24 Exhaust Coupler 239-53384-00 25 Condensate Elbow 239-53385-00 27 Drain Valve 227-48070-02 28 Service Door Left 239-53486-00 29 Burner Assembly (Specify Model) SEE PAGE 4 30 Control Panel Assembly SEE PAGE 6 31 Thermostatic Mixing (Optional) 239-51778-00	12		229-50053-02
15 Cleanout Cover Access 243-20299-00 16 Screw 5/16 - 18 x 3/4 (5 req'd) 239-32970-00 17 Cleanout Cover 205-18428-00 18 Cleanout Gasket 205-18428-00 19 Inlet Diptube 229-53188-00 20 Exhaust Pressure Switch 239-46037-01 21 Pressure Switch Cover 239-480281-03 22 Exhaust Limit Switch 239-43238-03 23 Service Door Right 239-53384-00 24 Exhaust Coupler 239-53384-00 25 Condensate Elbow 239-53385-00 27 Drain Valve 227-48070-02 28 Service Door Left 239-53486-00 29 Burner Assembly (Specify Model) SEE PAGE 4 30 Control Panel Assembly SEE PAGE 6 31 Thermostatic Mixing (Optional) 239-51778-00	13	Front Outlet Nipple	229-40913-02
16 Screw 5/16 - 18 x 3/4 (5 req'd) 239-32970-00 17 Cleanout Cover 205-18428-00 18 Cleanout Gasket 205-18427-00 19 Inlet Diptube 229-53188-00 20 Exhaust Pressure Switch 239-46037-01 21 Pressure Switch Cover 239-80281-03 22 Exhaust Limit Switch 239-43238-03 23 Service Door Right 239-53487-00 24 Exhaust Coupler 239-53384-00 25 Condensate Elbow 239-53384-00 26 Condensate Elbow 239-53385-00 27 Drain Valve 227-48070-02 28 Service Door Left 239-53486-00 29 Burner Assembly (Specify Model) SEE PAGE 4 30 Control Panel Assembly SEE PAGE 6 31 Thermostatic Mixing (Optional) 239-51778-00	14	Control Display Assembly	SEE PAGE 6
17 Cleanout Cover 205-18428-00 18 Cleanout Gasket 205-18427-00 19 Inlet Diptube 229-53188-00 20 Exhaust Pressure Switch 239-46037-01 21 Pressure Switch Cover 239-80281-03 22 Exhaust Limit Switch 239-43238-03 23 Service Door Right 239-53487-00 24 Exhaust Coupler 239-53384-00 25 Condensate Elbow 239-53384-00 26 Condensate Elbow 239-53385-00 27 Drain Valve 227-48070-02 28 Service Door Left 239-53486-00 29 Burner Assembly (Specify Model) SEE PAGE 4 30 Control Panel Assembly SEE PAGE 6 31 Thermostatic Mixing (Optional) 239-51778-00	15	Cleanout Cover Access	243-20299-00
18 Cleanout Gasket 205-18427-00 19 Inlet Diptube 229-53188-00 20 Exhaust Pressure Switch 239-46037-01 21 Pressure Switch Cover 239-80281-03 22 Exhaust Limit Switch 239-43238-03 23 Service Door Right 239-53487-00 24 Exhaust Coupler 239-53384-00 25 Condensate Elbow 239-53384-00 26 Condensate Elbow 239-53385-00 27 Drain Valve 227-48070-02 28 Service Door Left 239-53486-00 29 Burner Assembly (Specify Model) SEE PAGE 4 30 Control Panel Assembly SEE PAGE 6 31 Thermostatic Mixing (Optional) 239-51778-00	16	Screw 5/16 - 18 x 3/4 (5 req'd)	239-32970-00
19 Inlet Diptube 229-53188-00 20 Exhaust Pressure Switch 239-46037-01 21 Pressure Switch Cover 239-80281-03 22 Exhaust Limit Switch 239-43238-03 23 Service Door Right 239-53487-00 24 Exhaust Coupler 239-53384-00 25 Condensate Elbow 239-53384-00 26 Condensate Elbow 239-53385-00 27 Drain Valve 227-48070-02 28 Service Door Left 239-53486-00 29 Burner Assembly (Specify Model) SEE PAGE 4 30 Control Panel Assembly SEE PAGE 6 31 Thermostatic Mixing (Optional) 239-51778-00	17	Cleanout Cover	205-18428-00
20 Exhaust Pressure Switch 239-46037-01 21 Pressure Switch Cover 239-80281-03 22 Exhaust Limit Switch 239-43238-03 23 Service Door Right 239-53487-00 24 Exhaust Coupler 239-53384-00 25 Condensate Elbow 239-53384-00 26 Condensate Coupler 239-53385-00 27 Drain Valve 227-48070-02 28 Service Door Left 239-53486-00 29 Burner Assembly (Specify Model) SEE PAGE 4 30 Control Panel Assembly SEE PAGE 6 31 Thermostatic Mixing (Optional) 239-51778-00	18	Cleanout Gasket	205-18427-00
21 Pressure Switch Cover 239-80281-03 22 Exhaust Limit Switch 239-43238-03 23 Service Door Right 239-53487-00 24 Exhaust Coupler 239-53384-00 25 Condensate Elbow 239-53384-00 26 Condensate Coupler 239-53385-00 27 Drain Valve 227-48070-02 28 Service Door Left 239-53486-00 29 Burner Assembly (Specify Model) SEE PAGE 4 30 Control Panel Assembly SEE PAGE 6 31 Thermostatic Mixing (Optional) 239-51778-00	19	Inlet Diptube	229-53188-00
22 Exhaust Limit Switch 239-43238-03 23 Service Door Right 239-53487-00 24 Exhaust Coupler 239-53384-00 25 Condensate Elbow 239-53384-00 26 Condensate Coupler 239-53385-00 27 Drain Valve 227-48070-02 28 Service Door Left 239-53486-00 29 Burner Assembly (Specify Model) SEE PAGE 4 30 Control Panel Assembly SEE PAGE 6 31 Thermostatic Mixing (Optional) 239-51778-00	20	Exhaust Pressure Switch	239-46037-01
23 Service Door Right 239-53487-00 24 Exhaust Coupler 239-53384-00 25 Condensate Elbow 239-53041-00 26 Condensate Coupler 239-53385-00 27 Drain Valve 227-48070-02 28 Service Door Left 239-53486-00 29 Burner Assembly (Specify Model) SEE PAGE 4 30 Control Panel Assembly SEE PAGE 6 31 Thermostatic Mixing (Optional) 239-51778-00	21		239-80281-03
24 Exhaust Coupler 239-53384-00 25 Condensate Elbow 239-53041-00 26 Condensate Coupler 239-53385-00 27 Drain Valve 227-48070-02 28 Service Door Left 239-53486-00 29 Burner Assembly (Specify Model) SEE PAGE 4 30 Control Panel Assembly SEE PAGE 6 31 Thermostatic Mixing (Optional) 239-51778-00	22	Exhaust Limit Switch	239-43238-03
25 Condensate Elbow 239-53041-00 26 Condensate Coupler 239-53385-00 27 Drain Valve 227-48070-02 28 Service Door Left 239-53486-00 29 Burner Assembly (Specify Model) SEE PAGE 4 30 Control Panel Assembly SEE PAGE 6 31 Thermostatic Mixing (Optional) 239-51778-00	23	Service Door Right	239-53487-00
26Condensate Coupler239-53385-0027Drain Valve227-48070-0228Service Door Left239-53486-0029Burner Assembly (Specify Model)SEE PAGE 430Control Panel AssemblySEE PAGE 631Thermostatic Mixing (Optional)239-51778-00	24	Exhaust Coupler	239-53384-00
27Drain Valve227-48070-0228Service Door Left239-53486-0029Burner Assembly (Specify Model)SEE PAGE 430Control Panel AssemblySEE PAGE 631Thermostatic Mixing (Optional)239-51778-00	25	Condensate Elbow	239-53041-00
28Service Door Left239-53486-0029Burner Assembly (Specify Model)SEE PAGE 430Control Panel AssemblySEE PAGE 631Thermostatic Mixing (Optional)239-51778-00	26	Condensate Coupler	239-53385-00
29Burner Assembly (Specify Model)SEE PAGE 430Control Panel AssemblySEE PAGE 631Thermostatic Mixing (Optional)239-51778-00	27	Drain Valve	227-48070-02
30Control Panel AssemblySEE PAGE 631Thermostatic Mixing (Optional)239-51778-00	28	Service Door Left	239-53486-00
31 Thermostatic Mixing (Optional) 239-51778-00	29	Burner Assembly (Specify Model)	SEE PAGE 4
	30	Control Panel Assembly	SEE PAGE 6
	31	Thermostatic Mixing (Optional)	239-51778-00
	32		239-53455-00







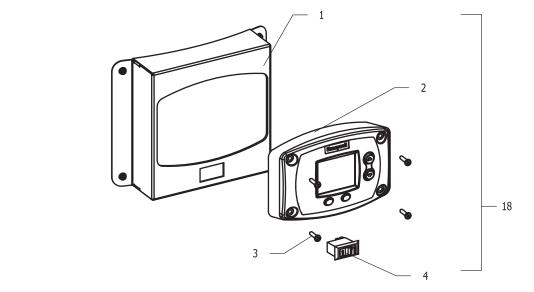
		Model
Item	Description	EF120T4003N
1	Blower w/Gasket	415-51310-00
2	Blower Transition Gasket	239-43241-00
3	Venturi & Gas Valve Assembly	243-53478-01
4	Ground Wire	239-51994-00
5	Washer - #10 Lockwasher (4 Req'd)	239-18461-00
6	Venturi Gasket ◊	239-51397-00
7	Gas Piping assembly*	243-53497-00
8	Screw 10-32 x .75 Skt Head Cap (4 Req'd)	239-43273-00
9	Transition Tube Blower to Burner	239-52974-00
10	Screw - #8-32 x 1/4 (4 Req'd)	239-43272-00
11	Spark Rod	233-53078-00
12	Gasket Spark Rod	239-43370-00
13	Flame Sensor w/Gasket	415-43232-00
14	Gasket Flame Sensor	239-43371-00
15	Nut Hex Washer 1/4-20 Serrated(4 req'd for Trans Tube)	239-43297-00
16	Gasket Burner (2 Req'd)●	239-53301-00
17	Burner w/Gasket	265-53033-00
18	Burner Mounting Assembly	239-53027-00
19	Combustion Assembly Gasket	239-53445-00
20	Screw 5/16-18 x 3/4 (5 Req'd)	239-32970-00
21	Burner Assembly *	243-53476-00
22	Blower and Gas Valve Assembly *	243-53480-01
23	Assy-Complete Combustion System*	243-53482-01

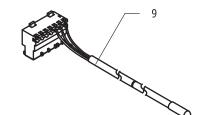
. . . .

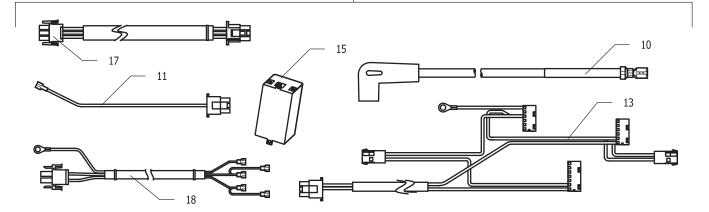
* Ordering a complete assembly may increase delivery time. Please order the specific component required for the ◊ Included with Item 1 & 3
• Included with Items 17 & 21

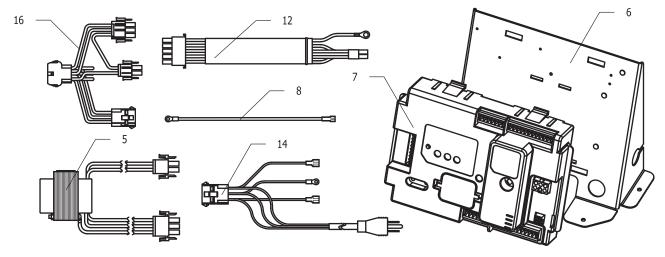
* To be purchased seperatly









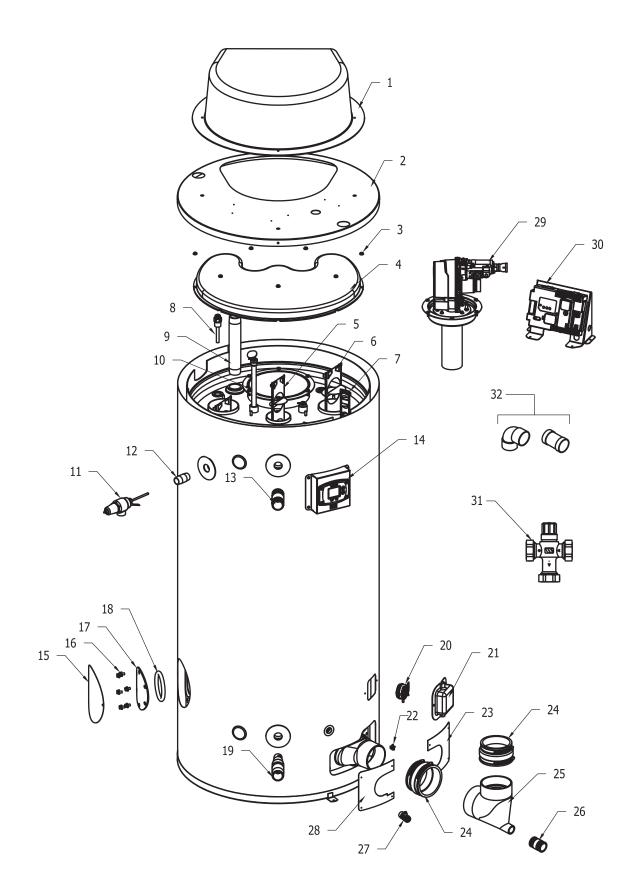




		Model
Item	Description	EF120T4003N
1	Display Mount	239-50508-00
2	Control Display-Honeywell Integrated Control w/Harness	415-48231-00
3	Screw-#8-18 X .75 for Control Display (4 req'd)	239-41104-00
4	Main Power Switch	239-50586-00
5	Transformer 120V to 24V	233-50559-00
6	Control Panel	239-50514-00
7	Integrated Control Board	233-53470-00
8	Ground Wire	239-38951-91
9	T-Stat Sensor Harness	239-53458-00
10	High Voltage Spark Cable	239-50887-00
11	Flame Sensor Wire	239-48237-00
12	Blower Modulation Harness	239-48170-00
13	Ignition Control Harness	239-53460-00
14	Power Cord Harness	239-53464-00
15	Power Anode Module	239-46229-00
16	Power Switch Harness	239-53459-00
17	Blower Power Harness	239-53465-00
18	Display Assembly*	243-51213-00
19	Control Assembly*	243-53474-01

* Ordering a complete assembly may increase delivery time. Please order the specific component required for the

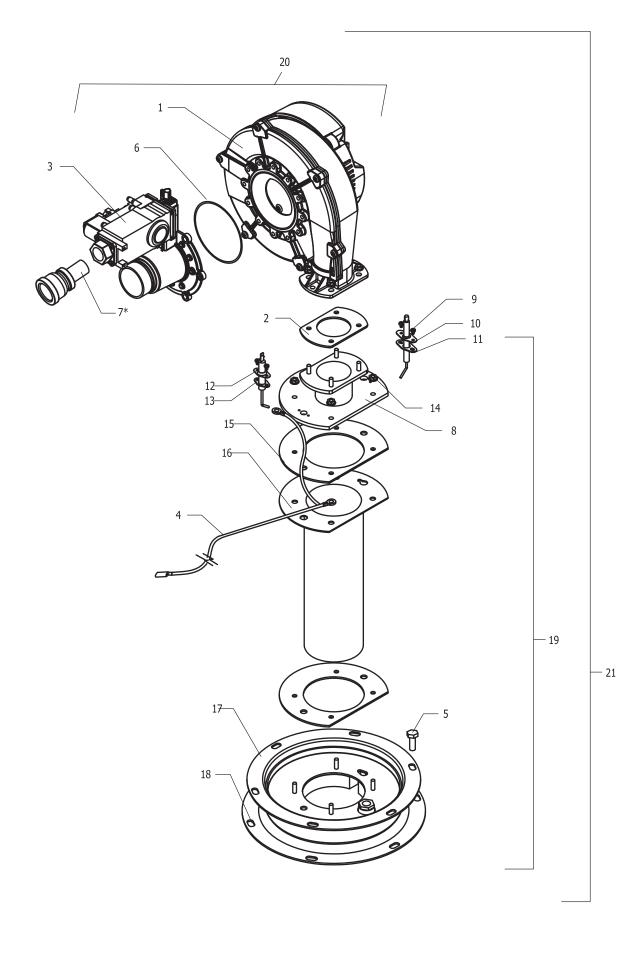






Item Description EF120T5003N 1 Surround with Latches 239-53581-00 239-53581-00 2 Jacket Head 239-53327-00 239-43297-00 3 Hex Nut 1/4-20 Seratted 239-43297-00 239-43297-00 4 Exhaust Collector 239-53037-00 239-53037-00 5 Baffle 4" Flue (1 req'd) 239-53308-00 239-45658-00 6 Baffle 5" Flue (2 req'd) 239-45658-01 239-45658-01 9 Top Outlet Nipple 229-40913-01 229-40913-01 10 Power Anode (2 req'd) 224-46075-00 11 T&P Valve 230-33630-04 11 T&P Valve 230-33630-04 229-50053-02 13 Front Outlet Nipple 229-40913-02 14 Control Display Assembly SEE PAGE 12 215 Cleanout Cover Access 243-20299-00 16 Screw 5/16 - 18 x 1/2 (6 req'd) 239-33297-00 17 Cleanout Cover 205-18428-00 18 Cleanout Cover 205-18428-00 18 Cleanout Cover 205-18428-00 18 Cleanout Cover <td< th=""><th></th><th></th><th>Model</th></td<>			Model
2 Jacket Head 239-53427-00 3 Hex Nut 1/4-20 Seratted 239-53427-00 4 Exhaust Collector 239-43297-00 5 Baffle 4" Flue (1 req'd) 239-453037-00 6 Baffle 5" Flue (2 req'd) 239-45089-00 7 Baffle 2" Flue (19 Req'd) 239-45658-00 8 Sensor Well 233-45658-01 9 Top Outlet Nipple 229-40913-01 10 Power Anode (2 req'd) 224-46075-00 11 T&P Valve 230-33630-04 12 T&P Nipple 229-40913-01 13 Front Outlet Nipple 229-40913-02 14 Control Display Assembly SEE PAGE 12 15 Cleanout Cover Access 243-20299-00 16 Screw 5/16 - 18 x 1/2 (6 req'd) 239-332970-00 17 Cleanout Cover 205-18427-00 18 Cleanout Cover 205-18427-00 19 Inlet Diptube 229-53188-00 20 Exhaust Pressure Switch 239-43238-03 21 Pressure Switch 239-43238-03 22 Service Door Right	Item	Description	EF120T5003N
3 Hex Nut 1/4-20 Seratted 239-43297-00 4 Exhaust Collector 239-53037-00 5 Baffle 4" Flue (1 req'd) 239-46099-00 6 Baffle 2" Flue (19 Req'd) 239-45658-00 8 Sensor Well 239-45658-01 9 Top Outlet Nipple 229-40913-01 10 Power Anode (2 req'd) 224-46075-00 11 T&P Valve 230-33630-04 12 T&P Nipple 229-50053-02 13 Front Outlet Nipple 229-40913-02 14 Control Display Assembly SEE PAGE 12 15 Cleanout Cover Access 243-20299-00 16 Screw 5/16 - 18 x 1/2 (6 req'd) 239-32970-00 17 Cleanout Gasket 205-18428-00 18 Cleanout Gasket 205-18428-00 19 Inlet Diptube 239-43037-01 20 Exhaust Pressure Switch 239-46037-01 21 Pressure Switch 239-43038-03 22 Exhaust Limit Switch 239-53384-00 23 Serv	1	Surround with Latches	239-53581-00
4 Exhaust Collector 239-53037-00 5 Baffle 4" Flue (1 req'd) 239-46099-00 6 Baffle 5" Flue (2 req'd) 239-46099-00 7 Baffle 5" Flue (19 Req'd) 239-45658-00 8 Sensor Well 233-46558-01 9 Top Outlet Nipple 229-40913-01 10 Power Anode (2 req'd) 224-46075-00 11 T&P Nipple 229-50053-02 13 Front Outlet Nipple 229-40913-01 21 Seter PAGE 12 229-40913-02 14 Control Display Assembly SEE PAGE 12 15 Cleanout Cover Access 243-20299-00 16 Screw 5/16 - 18 x 1/2 (6 req'd) 239-532970-00 17 Cleanout Cover 205-18428-00 18 Cleanout Gasket 205-18428-00 20 Exhaust Pressure Switch 239-53384-00 20 Exhaust Pressure Switch 239-53384-00 21 Pressure Switch Cover 239-53385-00 21 Prain Valve 239-53385-00 22	2	Jacket Head	239-53427-00
5 Baffle 4" Flue (1 req'd) 239-46099-00 6 Baffle 5" Flue (2 req'd) 239-53308-00 7 Baffle 5" Flue (19 Req'd) 239-45658-00 8 Sensor Well 233-46558-01 9 Top Outlet Nipple 229-40913-01 10 Power Anode (2 req'd) 224-46075-00 11 T&P Valve 230-33630-04 12 T&P Nipple 229-50053-02 13 Front Outlet Nipple 229-40913-01 14 Control Display Assembly SEE PAGE 12 15 Cleanout Cover Access 243-20299-00 16 Screw 5/16 - 18 x 1/2 (6 req'd) 239-32970-00 17 Cleanout Cover 205-18428-00 18 Cleanout Cover 205-18428-00 19 Inlet Diptube 229-53188-00 20 Exhaust Pressure Switch 239-40037-01 21 Pressure Switch Cover 239-4328-03 22 Exhaust Limit Switch 239-4328-03 23 Exhaust Coupler 239-53384-00 24 Exhaust Coupler 239-53384-00 25 Condensate Elb	3	Hex Nut 1/4-20 Seratted	239-43297-00
6 Baffle 5" Flue (2 req'd) 239-53308-00 7 Baffle 2" Flue (19 Req'd) 239-45658-00 8 Sensor Well 233-46558-01 9 Top Outlet Nipple 229-40913-01 10 Power Anode (2 req'd) 224-46075-00 11 T&P Valve 230-33630-04 12 T&P Nipple 229-50053-02 13 Front Outlet Nipple 229-40913-02 14 Control Display Assembly SEE PAGE 12 15 Cleanout Cover Access 243-20299-00 16 Screw 5/16 - 18 x 1/2 (6 req'd) 239-332970-00 17 Cleanout Cover 205-18428-00 18 Cleanout Gasket 205-18427-00 19 Inlet Diptube 229-53188-00 20 Exhaust Pressure Switch 239-43238-03 22 Exhaust Pressure Switch 239-43238-03 23 Service Door Right 239-53384-00 23 Service Door Right 239-53384-00 24 Exhaust Coupler 239-53385-00 23 Con	4	Exhaust Collector	239-53037-00
7 Baffle 2" Flue (19 Req'd) 239-45658-00 8 Sensor Well 233-46558-01 9 Top Outlet Nipple 229-40913-01 10 Power Anode (2 req'd) 224-46075-00 11 T&P Valve 230-33630-04 12 T&P Nipple 229-40913-02 13 Front Outlet Nipple 229-50053-02 13 Front Outlet Nipple 229-40913-02 14 Control Display Assembly SEE PAGE 12 15 Cleanout Cover Access 243-20299-00 16 Screw 5/16 - 18 x 1/2 (6 req'd) 239-3382-00 17 Cleanout Cover 205-18428-00 18 Cleanout Cover 205-18427-00 19 Inlet Diptube 229-53188-00 20 Exhaust Pressure Switch 239-43038-03 21 Pressure Switch Cover 239-80281-03 22 Exhaust Limit Switch 239-53487-00 24 Exhaust Coupler 239-53484-00 25 Condensate Coupler 239-53484-00 26 Condensate	5	Baffle 4" Flue (1 req'd)	239-46099-00
8 Sensor Well 233-46558-01 9 Top Outlet Nipple 229-40913-01 10 Power Anode (2 req'd) 224-46075-00 11 T&P Valve 230-33630-04 12 T&P Nipple 229-50053-02 13 Front Outlet Nipple 229-40913-02 14 Control Display Assembly SEE PAGE 12 15 Cleanout Cover Access 243-20299-00 16 Screw 5/16 - 18 x 1/2 (6 req'd) 239-32970-00 17 Cleanout Cover 205-18428-00 18 Cleanout Gover 205-18427-00 19 Inlet Diptube 229-5018428-00 12 Pressure Switch 239-40037-01 21 Pressure Switch Cover 239-40037-01 21 Pressure Switch Cover 239-4037-01 22 Exhaust Limit Switch 239-43238-03 23 Service Door Right 239-53384-00 24 Exhaust Coupler 239-53385-00 23 Service Door Left 239-53486-00 239-53486-00 239-53486-0	6	Baffle 5" Flue (2 req'd)	239-53308-00
9 Top Outlet Nipple 229-40913-01 10 Power Anode (2 req'd) 224-46075-00 11 T&P Valve 230-33630-04 12 T&P Nipple 229-50053-02 13 Front Outlet Nipple 229-40913-02 14 Control Display Assembly SEE PAGE 12 15 Cleanout Cover Access 243-20299-00 16 Screw 5/16 - 18 x 1/2 (6 req'd) 239-32970-00 17 Cleanout Cover 205-18428-00 18 Cleanout Gasket 205-18427-00 19 Inlet Diptube 229-4093-01 20 Exhaust Pressure Switch 239-46037-01 21 Pressure Switch Cover 239-80281-03 22 Exhaust Limit Switch 239-43238-03 23 Service Door Right 239-53487-00 24 Exhaust Coupler 239-53384-00 25 Condensate Elbow 239-53384-00 25 Condensate Elbow 239-53385-00 27 Drain Valve 227-48070-02 28 Service Door Left </td <td>7</td> <td>Baffle 2" Flue (19 Req'd)</td> <td>239-45658-00</td>	7	Baffle 2" Flue (19 Req'd)	239-45658-00
10 Power Anode (2 req'd) 224-46075-00 11 T&P Valve 230-33630-04 12 T&P Nipple 229-50053-02 13 Front Outlet Nipple 229-40913-02 14 Control Display Assembly SEE PAGE 12 15 Cleanout Cover Access 243-20299-00 16 Screw 5/16 - 18 x 1/2 (6 req'd) 239-32970-00 17 Cleanout Cover 205-18428-00 18 Cleanout Gasket 205-18427-00 19 Inlet Diptube 229-53188-00 20 Exhaust Pressure Switch 239-80281-03 22 Exhaust Limit Switch 239-53487-00 21 Pressure Switch Cover 239-53384-00 22 Exhaust Coupler 239-53384-00 23 Service Door Right 239-53385-00 23 Condensate Elbow 239-53385-00 24 Exhaust Coupler 239-53487-00 24 Exhaust Coupler 239-53385-00 25 Condensate Elbow 239-53385-00 26 Condensate Coup	8	Sensor Well	233-46558-01
11 T&P Valve 230-33630-04 12 T&P Nipple 229-50053-02 13 Front Outlet Nipple 229-40913-02 14 Control Display Assembly SEE PAGE 12 15 Cleanout Cover Access 243-20299-00 16 Screw 5/16 - 18 x 1/2 (6 req'd) 239-32970-00 17 Cleanout Cover 205-18428-00 18 Cleanout Gasket 205-18427-00 19 Inlet Diptube 229-53188-00 20 Exhaust Pressure Switch 239-46037-01 21 Pressure Switch Cover 239-46037-01 21 Pressure Switch Cover 239-46037-01 22 Exhaust Limit Switch 239-43238-03 23 Service Door Right 239-53384-00 24 Exhaust Coupler 239-53384-00 25 Condensate Elbow 239-53385-00 26 Condensate Coupler 239-53385-00 27 Drain Valve 227-48070-02 28 Service Door Left 239-53486-00 29 Burner Assembly	9	Top Outlet Nipple	229-40913-01
12 T&P Nipple 229-50053-02 13 Front Outlet Nipple 229-40913-02 14 Control Display Assembly SEE PAGE 12 15 Cleanout Cover Access 243-20299-00 16 Screw 5/16 - 18 x 1/2 (6 req'd) 239-32970-00 17 Cleanout Cover 205-18428-00 18 Cleanout Gasket 205-18427-00 19 Inlet Diptube 229-53188-00 20 Exhaust Pressure Switch 239-46037-01 21 Pressure Switch Cover 239-80281-03 22 Exhaust Limit Switch 239-53487-00 24 Exhaust Coupler 239-53384-00 25 Condensate Elbow 239-53385-00 27 Drain Valve 227-48070-02 28 Service Door Left 239-53486-00 29 Burner Assembly (Specify Model) SEE PAGE 10 30 Control Panel Assembly SEE PAGE 12 31 Thermostatic Mixing (Optional) 239-51778-00	10	Power Anode (2 req'd)	224-46075-00
13 Front Outlet Nipple 229-40913-02 14 Control Display Assembly SEE PAGE 12 15 Cleanout Cover Access 243-20299-00 16 Screw 5/16 - 18 x 1/2 (6 req'd) 239-32970-00 17 Cleanout Cover 205-18428-00 18 Cleanout Gasket 205-18427-00 19 Inlet Diptube 229-53188-00 20 Exhaust Pressure Switch 239-46037-01 21 Pressure Switch Cover 239-80281-03 22 Exhaust Limit Switch 239-43238-03 23 Service Door Right 239-53487-00 24 Exhaust Coupler 239-53384-00 25 Condensate Elbow 239-53384-00 25 Condensate Coupler 239-53385-00 27 Drain Valve 227-48070-02 28 Service Door Left 239-53486-00 29 Burner Assembly (Specify Model) SEE PAGE 10 30 Control Panel Assembly SEE PAGE 12 31 Thermostatic Mixing (Optional) 239-51778-00	11	T&P Valve	230-33630-04
14 Control Display Assembly SEE PAGE 12 15 Cleanout Cover Access 243-20299-00 16 Screw 5/16 - 18 x 1/2 (6 req'd) 239-32970-00 17 Cleanout Cover 205-18428-00 18 Cleanout Gasket 205-18427-00 19 Inlet Diptube 229-53188-00 20 Exhaust Pressure Switch 239-46037-01 21 Pressure Switch Cover 239-80281-03 22 Exhaust Limit Switch 239-43238-03 23 Service Door Right 239-53487-00 24 Exhaust Coupler 239-53041-00 25 Condensate Elbow 239-53385-00 27 Drain Valve 227-48070-02 28 Service Door Left 239-53486-00 29 Burner Assembly (Specify Model) SEE PAGE 10 30 Control Panel Assembly SEE PAGE 12 31 Thermostatic Mixing (Optional) 239-51778-00	12	T&P Nipple	229-50053-02
15 Cleanout Cover Access 243-20299-00 16 Screw 5/16 - 18 x 1/2 (6 req'd) 239-32970-00 17 Cleanout Cover 205-18428-00 18 Cleanout Gasket 205-18427-00 19 Inlet Diptube 229-53188-00 20 Exhaust Pressure Switch 239-46037-01 21 Pressure Switch Cover 239-80281-03 22 Exhaust Limit Switch 239-43238-03 23 Service Door Right 239-53384-00 24 Exhaust Coupler 239-53384-00 25 Condensate Elbow 239-53385-00 27 Drain Valve 227-48070-02 28 Service Door Left 239-53486-00 29 Burner Assembly (Specify Model) SEE PAGE 10 30 Control Panel Assembly SEE PAGE 12 31 Thermostatic Mixing (Optional) 239-51778-00	13	Front Outlet Nipple	229-40913-02
16 Screw 5/16 - 18 x 1/2 (6 req'd) 239-32970-00 17 Cleanout Cover 205-18428-00 18 Cleanout Gasket 205-18427-00 19 Inlet Diptube 229-53188-00 20 Exhaust Pressure Switch 239-46037-01 21 Pressure Switch Cover 239-80281-03 22 Exhaust Limit Switch 239-43238-03 23 Service Door Right 239-53384-00 24 Exhaust Coupler 239-53384-00 25 Condensate Elbow 239-53385-00 27 Drain Valve 227-48070-02 28 Service Door Left 239-53385-00 29 Burner Assembly (Specify Model) SEE PAGE 10 30 Control Panel Assembly SEE PAGE 12 31 Thermostatic Mixing (Optional) 239-51778-00	14	Control Display Assembly	SEE PAGE 12
17 Cleanout Cover 205-18428-00 18 Cleanout Gasket 205-18427-00 19 Inlet Diptube 229-53188-00 20 Exhaust Pressure Switch 239-46037-01 21 Pressure Switch Cover 239-80281-03 22 Exhaust Limit Switch 239-43238-03 23 Service Door Right 239-53487-00 24 Exhaust Coupler 239-53384-00 25 Condensate Elbow 239-53384-00 26 Condensate Elbow 239-53385-00 27 Drain Valve 227-48070-02 28 Service Door Left 239-53486-00 29 Burner Assembly (Specify Model) SEE PAGE 10 30 Control Panel Assembly SEE PAGE 12 31 Thermostatic Mixing (Optional) 239-51778-00	15	Cleanout Cover Access	243-20299-00
18 Cleanout Gasket 205-18427-00 19 Inlet Diptube 229-53188-00 20 Exhaust Pressure Switch 239-46037-01 21 Pressure Switch Cover 239-80281-03 22 Exhaust Limit Switch 239-43238-03 23 Service Door Right 239-53487-00 24 Exhaust Coupler 239-53384-00 25 Condensate Elbow 239-53384-00 26 Condensate Coupler 239-53385-00 27 Drain Valve 227-48070-02 28 Service Door Left 239-53486-00 29 Burner Assembly (Specify Model) SEE PAGE 10 30 Control Panel Assembly SEE PAGE 12 31 Thermostatic Mixing (Optional) 239-51778-00	16	Screw 5/16 - 18 x 1/2 (6 req'd)	239-32970-00
19 Inlet Diptube 229-53188-00 20 Exhaust Pressure Switch 239-46037-01 21 Pressure Switch Cover 239-80281-03 22 Exhaust Limit Switch 239-43238-03 23 Service Door Right 239-53487-00 24 Exhaust Coupler 239-53384-00 25 Condensate Elbow 239-53384-00 26 Condensate Coupler 239-53385-00 27 Drain Valve 227-48070-02 28 Service Door Left 239-53348-00 29 Burner Assembly (Specify Model) SEE PAGE 10 30 Control Panel Assembly SEE PAGE 12 31 Thermostatic Mixing (Optional) 239-51778-00	17	Cleanout Cover	205-18428-00
20 Exhaust Pressure Switch 239-46037-01 21 Pressure Switch Cover 239-80281-03 22 Exhaust Limit Switch 239-43238-03 23 Service Door Right 239-53487-00 24 Exhaust Coupler 239-53384-00 25 Condensate Elbow 239-53384-00 26 Condensate Coupler 239-53385-00 27 Drain Valve 227-48070-02 28 Service Door Left 239-53486-00 29 Burner Assembly (Specify Model) SEE PAGE 10 30 Control Panel Assembly SEE PAGE 12 31 Thermostatic Mixing (Optional) 239-51778-00	18	Cleanout Gasket	205-18427-00
21 Pressure Switch Cover 239-80281-03 22 Exhaust Limit Switch 239-43238-03 23 Service Door Right 239-53487-00 24 Exhaust Coupler 239-53384-00 25 Condensate Elbow 239-53384-00 26 Condensate Coupler 239-53385-00 27 Drain Valve 227-48070-02 28 Service Door Left 239-53486-00 29 Burner Assembly (Specify Model) SEE PAGE 10 30 Control Panel Assembly SEE PAGE 12 31 Thermostatic Mixing (Optional) 239-51778-00	19	Inlet Diptube	229-53188-00
22 Exhaust Limit Switch 239-43238-03 23 Service Door Right 239-53487-00 24 Exhaust Coupler 239-53384-00 25 Condensate Elbow 239-53384-00 26 Condensate Coupler 239-53385-00 27 Drain Valve 227-48070-02 28 Service Door Left 239-53486-00 29 Burner Assembly (Specify Model) SEE PAGE 10 30 Control Panel Assembly SEE PAGE 12 31 Thermostatic Mixing (Optional) 239-51778-00	20	Exhaust Pressure Switch	239-46037-01
23 Service Door Right 239-53487-00 24 Exhaust Coupler 239-53384-00 25 Condensate Elbow 239-53384-00 26 Condensate Coupler 239-53385-00 27 Drain Valve 227-48070-02 28 Service Door Left 239-53486-00 29 Burner Assembly (Specify Model) SEE PAGE 10 30 Control Panel Assembly SEE PAGE 12 31 Thermostatic Mixing (Optional) 239-51778-00	21	Pressure Switch Cover	239-80281-03
24 Exhaust Coupler 239-53384-00 25 Condensate Elbow 239-53041-00 26 Condensate Coupler 239-53385-00 27 Drain Valve 227-48070-02 28 Service Door Left 239-53486-00 29 Burner Assembly (Specify Model) SEE PAGE 10 30 Control Panel Assembly SEE PAGE 12 31 Thermostatic Mixing (Optional) 239-51778-00	22	Exhaust Limit Switch	239-43238-03
25 Condensate Elbow 239-53041-00 26 Condensate Coupler 239-53385-00 27 Drain Valve 227-48070-02 28 Service Door Left 239-53486-00 29 Burner Assembly (Specify Model) SEE PAGE 10 30 Control Panel Assembly SEE PAGE 12 31 Thermostatic Mixing (Optional) 239-51778-00	23	Service Door Right	239-53487-00
26Condensate Coupler239-53385-0027Drain Valve227-48070-0228Service Door Left239-53486-0029Burner Assembly (Specify Model)SEE PAGE 1030Control Panel AssemblySEE PAGE 1231Thermostatic Mixing (Optional)239-51778-00	24	Exhaust Coupler	239-53384-00
27 Drain Valve 227-48070-02 28 Service Door Left 239-53486-00 29 Burner Assembly (Specify Model) SEE PAGE 10 30 Control Panel Assembly SEE PAGE 12 31 Thermostatic Mixing (Optional) 239-51778-00	25	Condensate Elbow	239-53041-00
28Service Door Left239-53486-0029Burner Assembly (Specify Model)SEE PAGE 1030Control Panel AssemblySEE PAGE 1231Thermostatic Mixing (Optional)239-51778-00	26	Condensate Coupler	239-53385-00
29Burner Assembly (Specify Model)SEE PAGE 1030Control Panel AssemblySEE PAGE 1231Thermostatic Mixing (Optional)239-51778-00	27	Drain Valve	227-48070-02
30Control Panel AssemblySEE PAGE 1231Thermostatic Mixing (Optional)239-51778-00	28	Service Door Left	239-53486-00
31 Thermostatic Mixing (Optional) 239-51778-00	29	Burner Assembly (Specify Model)	SEE PAGE 10
	30	Control Panel Assembly	SEE PAGE 12
	31	Thermostatic Mixing (Optional)	239-51778-00
	32		239-53455-00







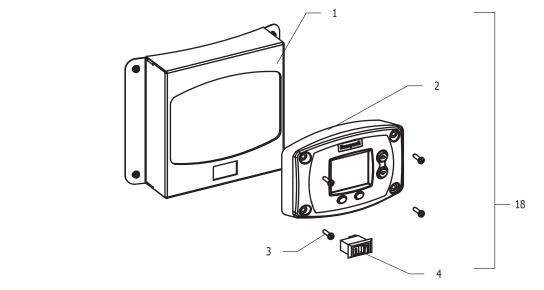
Item	Description	Model EF120T5003N
1	Blower w/Gasket	415-53065-00
2	Blower Transition Gasket	239-53444-00
3	Venturi & Gas Valve Assembly	243-53479-01
4	Ground Wire	239-53462-00
5	Screw 5/16-18 x 3/4 (5 Req'd)	239-32970-00
6	Venturi Gasket ◊	239-53064-00
7	Gas Piping assembly*	243-53497-00
8	Transition Tube Blower to Burner	239-53088-00
9	Screw - #8-32 x 1/4 (4 Req'd)	239-43272-00
10	Spark Rod	233-53079-00
11	Gasket Spark Rod	239-43370-00
12	Flame Sensor w/Gasket	415-53438-00
13	Gasket Flame Sensor	239-43371-00
14	Nut Hex Washer 1/4-20 serrated (4 req'd for Trans Tube)	239-43297-00
15	Gasket Burner (2 Req'd)●	239-53304-00
16	Burner w/Gasket	265-53399-00
17	Burner Mounting Assembly	239-53028-00
18	Combustion Assembly Gasket	239-53445-00
19	Burner Assembly *	243-53477-00
20	Blower and Gas Valve Assembly *	243-53481-01
21	Assy-Complete Combustion System*	243-53483-01

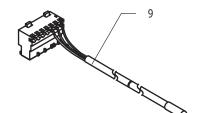
 * Ordering a complete assembly may increase delivery time. Please order the specific component required for the \Diamond Included with Item 1 & 3

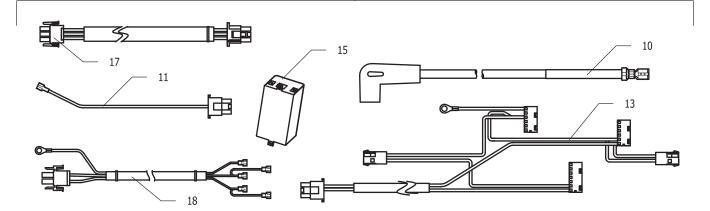
Included with Items 17 & 21

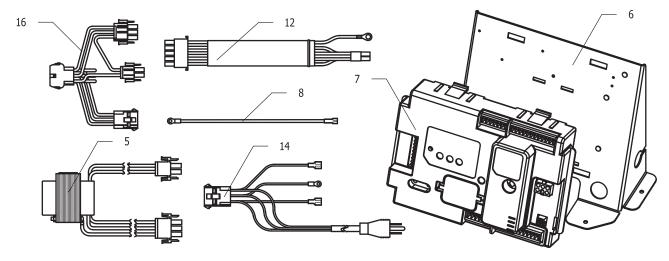
* To be purchased seperatly













		Model
Item	Description	EF120T5003N
1	Display Mount	239-50508-00
2	Control Display-Honeywell Integrated Control	415-48231-00
3	Screw-#8-18 X .75 for Control Display (4 req'd)	239-41104-00
4	Main Power Switch	239-50586-00
5	Transformer 120V to 24V	233-50559-00
6	Control Panel	239-50514-00
7	Integrated Control Board	233-53470-00
8	Ground Wire	239-38951-91
9	T-Stat Sensor Harness	239-53458-00
10	High Voltage Spark Cable	239-50887-00
11	Flame Sensor Wire	239-48237-00
12	Blower Modulation Harness	239-48170-00
13	Ignition Control Harness	239-53460-00
14	Power Cord Harness	239-53464-00
15	Power Anode Module	239-46229-00
16	Power Switch Harness	239-53459-00
17	Blower Power Harness	239-53465-00
18	Display Assembly*	243-51213-00
19	Control Assembly*	243-53474-01

* Ordering a complete assembly may increase delivery time. Please order the specific component required for the



NOTES



NOTES





Ambler, PA

For U.S. and Canada field service, contact your professional installer or local Bradford White sales representative.

Sales/800-523-2931

Technical Support/800-334-3393 Email/techserv@bradfordwhite.com

Warranty/**800-531-2111** Email/**warranty@bradfordwhite.com**

Service Parts/800-538-2020 Email/Parts@bradfordwhite.com

International: international@bradfordwhite.com



Halton Hills, Ontario, Canada

Sales & Technical Support/866-690-0961 905-203-0600

Fax/905-636-0666

Email

Warranty/**bwccwarranty@bradfordwhite.com** Technical Support/**BWCCTech@bradfordwhite.com** Parts/**orders@bradfordwhitecanada.com** Orders/**ca.orders@bradfordwhite.com**

www.bradfordwhite.com