Little GIANT.

2-ABS SERIES

APPLICATIONS

 Utilizing a sealed submersible pump, the 2-ABS is ideal for in-pan placement for condensate removal. An integrated unique float switch design assures reliability and security while providing easy access to the float for servicing.

FEATURES

- Permanently lubricated motor bearings require no maintenance during life of pump
- Oil-filled to maximize heat dissipation
- Epoxy-coated cast aluminum pump housing
- Easy to remove float housing for servicing
- Includes removable inlet filter screen
- ¼" MNPT discharge is suitable for ½" I.D. vinyl tubing
- Automatic operation: On level: 3" Off Level: 2"
- Suitable for intermittent water temperature up to 120 °F
- Includes 9 ft power cord with molded plug (115 V version)

SERIES SPECIFICATIONS

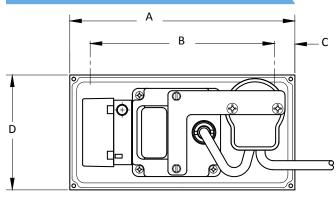
| item No. | Model | HP | Input | LI-7 | Amps | Watts | Discharge Size | Pe | erformance GP | PH (LPH) @ H | ead | Shut-Off Ft. | PSI | Cord | Weight (lbs) |
|---------------|-------|------|---------|-----------------|---------|-------|----------------|------------|---------------|--------------|------------|---------------|-----|-------------|--------------|
| item No. Mode | Model | пр | Voltage | e ^{HZ} | (FLÅ) | (kW) | Discharge Size | 1′ | 3' | 5′ | 10′ | Shut-Off FL | | | |
| 551020 | 2-ABS | 1/40 | 115 | 60 | 1.7 | 100 | 1/4" MNPT | 300 (1137) | 255 (966.5) | 205 (777) | 70 (265.3) | 11.8' (3.6 m) | 5.1 | 9' (2.7 m) | 6.8 (3.1 Kg) |
| 551030 | 2-ABS | 1/40 | 230 | 50/60 | 0.9/0.7 | 100 | 1/4" MNPT | 300 (1137) | 255 (966.5) | 205 (777) | 70 (265.3) | 11.8' (3.6 m) | 5.1 | 11' (3.4 m) | 7 (3.12 Kg) |

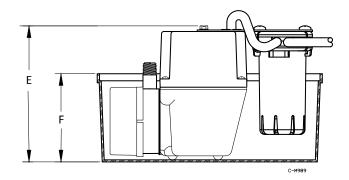
2-ABS SERIES

REPLACEMENT PARTS & KITS

| Item | Part Number |
|-------------------|-------------|
| Volute | 102378 |
| Impeller | 102470 |
| Seal Ring | 102601 |
| Screen | 101376 |
| Tank | 150102 |
| Float Replacement | 950061 |
| Float Screen | 950284 |

ENGINEERING DATA

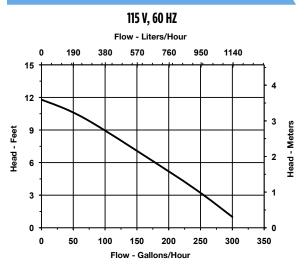




 A
 B
 C
 D
 E
 F

 8.94 (227.08)
 7.32 (185.93)
 0.81 (20.57)
 4.56 (115.82)
 4.9 (124.46)
 3.5 (88.9)

PERFORMANCE DATA



CONSTRUCTION

| Motor | 1/40 hp |
|----------------|----------------------------|
| Discharge | 1/4" MNPT |
| Housing | Epoxy-coated cast aluminum |
| Cover | Epoxy-coated cast aluminum |
| Volute | Nylon |
| Impeller | Nylon |
| Shaft Seal | Nitrile |
| Screen | Polyethylene |
| Switch Bracket | Stainless steel |