

Pipe rollers and roller supports offered in this section are designed to compensate for longitudinal movement due to the expansion or contraction of both insulated or non-insulated pipe.

#### **Materials**

Carbon Steel with Cast Iron rollers are used in the manufacture of pipe roller supports. Stainless Steel and other materials are available.

#### **Finishes**

The standard finishes for mechanical supports are plain steel (oil coated) sometimes referred to as black and Electro-Galvanized Zinc (ASTM B633 SC3). Hot-Dip Galvanized After Fabrication (ASTM A123), Red Primer, Plastic Coating, DURA GREEN™ and other special coatings are available upon request.

Note: Due to the design of some products, (threads, connecting hardware, swivels, etc.) items may or may not be uniformly coated with special finishes. In some cases, the hanger itself may be coated, however, the hardware may be supplied Electro-Plated, Copper plated, or in Stainless Steel.

#### Approvals (as noted)

Items in this section comply with Federal Specification WW-H-171E & A-A-1192A or Manufacturers Standardization Society ANSI/MSS SP-69 SP-58.

#### **B3110 - Adjustable Steel Yoke Pipe Roll**

Size Range: 2" (65mm) thru 24" (600mm) pipe

Material: Cast iron and steel

(Non-metallic polyurethane rollers are available)

Function: For supporting pipe where movement may occur due

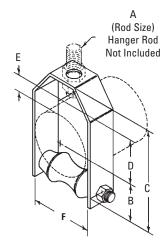
to thermal expansion.

**Approvals:** Conforms to Federal Specification WW-H-171E & A-A-1192A, Type 44, 1" (25mm) thru 20" (500mm), and Manufacturers Standardization Society ANSI/MSS SP-69 & SP-58, Type 43.

**Note:** When pipe line is insulated, total outside diameter of pipe and covering should be used to determine size of hanger; also see B3160 to B3165 on pages 157 thru 162.

**Finish:** Plain. Contact customer service for alternative finishes and materials.

Order By: Part number, pipe size and finish



Center of axle to center of pipe.

C.

Center of axle to top of hanger steel.

D

Rod Take-Out Center of pipe to bottom of hanger rod.

Е

Adjustment
Top of pipe to bottom
of hanger rod nut.

Note: Not for continuous cycling applications.

	Pipe	Size	Rod Size		В	(	C		D		E
Part No.	in.	(mm)	Α	in.	(mm)	in.	(mm)	in.	(mm)	in.	(mm)
B3110-2	2"	(50)	<sup>3</sup> /8"-16	1 <sup>9</sup> /16"	(39.7)	43/4"	(120.6)	23/8"	(60.3)	17/16"	(36.5)
B3110-2 <sup>1</sup> /2	21/2"	(65)	<sup>1</sup> /2"-13	1 <sup>7</sup> /8"	(47.6)	6"	(152.4)	33/16"	(81.0)	2"	(50.8)
B3110-3	3"	(80)	<sup>1</sup> /2"-13	23/16"	(55.6)	6 <sup>5</sup> /8"	(168.3)	31/2"	(88.9)	2"	(50.8)
B3110-3 <sup>1</sup> /2	31/2"	(90)	<sup>1</sup> /2"-13	21/2"	(63.5)	71/4"	(184.1)	33/4"	(95.2)	2"	(50.8)
B3110-4	4"	(100)	<sup>5</sup> /8"-11	23/4"	(69.8)	77/8"	(200.0)	4"	(101.6)	2"	(50.8)
B3110-5	5"	(125)	<sup>5</sup> /8"-11	33/8"	(85.7)	93/16"	(233.4)	4 <sup>9</sup> /16"	(115.9)	2"	(50.8)
B3110-6	6"	(150)	<sup>3</sup> /4"-10	3 <sup>15</sup> /16"	(100.0)	103/8"	(263.5)	5 <sup>1</sup> /16"	(128.6)	2"	(50.8)
B3110-8	8"	(200)	<sup>3</sup> /4"-10	5 <sup>1</sup> /16"	(128.6)	12 <sup>5</sup> /8"	(320.7)	6 <sup>1</sup> /16"	(154.0)	2"	(50.8)
B3110-10	10"	(250)	7/8"-9	61/4"	(158.7)	14 <sup>15</sup> /16"	(379.4)	73/16"	(182.6)	21/16"	(52.4)
B3110-12	12"	(300)	7/8"-9	73/8"	(187.3)	173/8"	(441.3)	83/8"	(212.7)	21/4"	(57.1)
B3110-14	14"	(350)	1"-8	81/4"	(209.5)	19"	(482.6)	83/4"	(222.2)	21/4"	(57.1)
B3110-16	16"	(400)	1"-8	91/4"	(234.9)	203/4"	(527.0)	93/4"	(247.6)	2"	(50.8)
B3110-18	18"	(450)	1"-8	10 <sup>3</sup> /8"	(263.5)	23 <sup>11</sup> /16"	(601.7)	11 <sup>7</sup> /16"	(290.5)	2 <sup>11</sup> /16"	(68.3)
B3110-20	20"	(500)	1 <sup>1</sup> /4"-7	11 <sup>1</sup> /2"	(292.1)	25 <sup>7</sup> /8"	(657.2)	12 <sup>1</sup> /4"	(311.1)	21/2"	(63.5)
B3110-24	24"	(600)	1 <sup>1</sup> /2"-6	13 <sup>13</sup> /16"	(350.8)	31 <sup>9</sup> /16"	(801.7)	15"	(381.0)	31/2"	(88.9)

	F	:	Maximum	O.D. Covering	Desig	n Load	Approx	. Wt./100
Part No.	in.	(mm)	in.	(mm)	lbs.	(kN)	Lbs.	(kg)
B3110-2	27/8"	(73.0)	2 <sup>5</sup> /8"	(66.7)	150	(.67)	123	(55.8)
B3110-2 <sup>1</sup> /2	31/4"	(82.5)	3"	(76.2)	225	(1.00)	178	(80.7)
B3110-3	37/8"	(98.4)	3 <sup>5</sup> /8"	(92.1)	310	(1.38)	206	(93.4)
B3110-3 <sup>1</sup> /2	43/8"	(111.1)	41/8"	(104.8)	390	(1.73)	267	(121.1)
B3110-4	47/8"	(123.8)	4 <sup>11</sup> /16"	(119.1)	475	(2.11)	344	(156.0)
B3110-5	5 <sup>15</sup> /16"	(150.8)	5 <sup>3</sup> /4"	(146.0)	685	(3.04)	600	(272.1)
B3110-6	7"	(177.8)	63/4"	(171.4)	780	(3.47)	800	(362.9)
B3110-8	9"	(228.6)	83/4"	(222.2)	780	(3.47)	1300	(589.7)
B3110-10	11 <sup>1</sup> /8"	(282.6)	10 <sup>3</sup> /4"	(273.0)	965	(4.29)	1600	(725.7)
B3110-12	13 <sup>3</sup> /8"	(339.7)	13"	(330.2)	1200	(5.34)	2600	(1179.3)
B3110-14	14 <sup>1</sup> /2"	(368.3)	14 <sup>1</sup> /4"	(361.9)	1200	(5.34)	3400	(1542.2)
B3110-16	16 <sup>3</sup> /8"	(415.9)	16 <sup>1</sup> /8"	(409.6)	1200	(5.34)	3900	(1769.0)
B3110-18	18 <sup>3</sup> /8"	(466.7)	18 <sup>1</sup> /8"	(460.4)	1400	(6.23)	4900	(2222.6)
B3110-20	203/8"	(517.5)	201/8"	(511.2)	1600	(7.11)	6686	(3032.7)
B3110-24	24 <sup>5</sup> /8"	(625.5)	243/8"	(619.1)	1800	(8.00)	11630	(5275.3)



Notes: If using D.I. pipe refer to page 307 for sizing. Non-metallic rollers with stainless steel yoke and hardware are available for most sizes (B3110NM-Pipe Size). Contact Eaton Engineering for more information.

Material: Cast iron and steel axle

(Non-metallic polyurethane rollers are available)

Function: For supporting pipe where expansion may occur due to thermal movement. Double rod design provides support for greater loads.

Approvals: Conforms to Federal Specification WW-H-171E & A-A-1192A, Type 42, 2" (50mm) thru 24" (600mm), and Manufacturers Standardization Society ANSI/MSS SP-69 & SP-58, Type 41

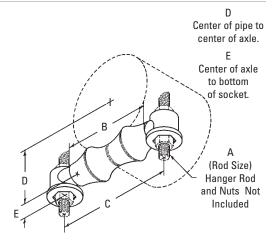
Note: When pipe line is insulated, total outside diameter of pipe and covering should be used to determine size of hanger; also see B3160 to B3165 on pages 157 thru 162.

Finish: Plain. Contact customer service for alternative finishes and materials.

Order By: Part number, pipe size and finish Note: Not for continuous cycling applications.

	Pipe Size	Rod Size	В	C	D
Part No.	in. (mm)	Α	in. (mm)	in. (mm)	in. (mm)
B3114-2	2" (50)	<sup>3</sup> /8"-16	2 <sup>5</sup> /8" (66.7)	4 <sup>1</sup> /8" (104.8)	1 <sup>9</sup> /16" (39.7)
B3114-2 <sup>1</sup> /2	21/2" (65)	1/2"-13	31/8" (79.4)	4 <sup>7</sup> /8" (123.8)	1 <sup>7</sup> /8" (47.6)
B3114-3	3" (80)	1/2"-13	3 <sup>3</sup> /4" (95.2)	5 <sup>1</sup> /2" (139.7)	2 <sup>3</sup> /16" (55.6)
B3114-3 <sup>1</sup> / <sub>2</sub>	3 <sup>1</sup> /2" (90)	<sup>1</sup> /2"-13	4 <sup>1</sup> /4" (107.9)	6 <sup>1</sup> /8" (155.6)	2 <sup>1</sup> /2" (63.5)
B3114-4	4" (100)	<sup>5</sup> /8"-11	4 <sup>3</sup> /4" (120.6)	6 <sup>3</sup> /4" (171.4)	2 <sup>3</sup> /4" (69.8)
B3114-5	5" (125)	<sup>5</sup> /8"-11	5 <sup>13</sup> /16" (147.6)	81/16" (204.8)	3 <sup>3</sup> /8" (85.7)
B3114-6	6" (150)	3/4"-10	6 <sup>7</sup> /8" (174.6)	99/16" (242.9)	3 <sup>15</sup> /16" (100.0)
B3114-8	8" (200)	7/8"-9	87/8" (225.4)	11 <sup>15</sup> /16" (303.2)	5 <sup>1</sup> /16" (128.6)
B3114-10	10" (250)	7/8"-9	11" (279.4)	14 <sup>1</sup> /16" (357.2)	6 <sup>1</sup> /4" (158.7)
B3114-12	12" (300)	7/8"-9	13" (330.2)	15 <sup>13</sup> /16" (401.6)	7 <sup>3</sup> /8" (187.3)
B3114-14	14" (350)	1"-8	14 <sup>1</sup> /4" (361.9)	17 <sup>3</sup> /4" (450.8)	81/4" (209.5)
B3114-16	16" (400)	1"-8	16 <sup>1</sup> /4" (412.7)	19 <sup>3</sup> /4" (501.6)	91/4" (234.9)
B3114-18	18" (450)	1"-8	181/4" (463.5)	21 <sup>7</sup> /8" (555.6)	10 <sup>3</sup> /8" (263.5)
B3114-20	20" (500)	1 <sup>1</sup> /4"-7	201/4" (514.3)	24 <sup>1</sup> /4" (615.9)	11 <sup>1</sup> /2" (292.1)
B3114-24	24" (600)	11/2"-6	24 <sup>1</sup> /4" (615.9)	28 <sup>7</sup> /8" (733.4)	13 <sup>13</sup> /16" (350.8)
B3114-30	30" (750)	11/2"-6	301/4" (768.3)	35 <sup>1</sup> /2" (901.7)	171/4" (438.1)

	ı	E	Max. O.D.	Covering	Design	Load	Approx.	Wt./100
Part No.	in.	(mm)	in.	(mm)	Lbs.	(kN)	Lbs.	(kg)
B3114-2	3/4"	(19.0)	3 <sup>3</sup> /4"	(82.5)	600	(2.67)	119	(54.0)
B3114-2 <sup>1</sup> /2	3/4"	(19.0)	33/4"	(95.2)	660	(2.93)	140	(63.5)
B3114-3	3/4"	(19.0)	41/2"	(114.3)	700	(3.11)	158	(71.6)
B3114-3 <sup>1</sup> / <sub>2</sub>	3/4"	(19.0)	5"	(127.0)	750	(3.33)	170	(77.1)
B3114-4	3/4"	(19.0)	5 <sup>7</sup> /8"	(149.2)	750	(3.33)	188	(85.3)
B3114-5	3/4"	(19.0)	7"	(177.8)	750	(3.33)	246	(111.6)
B3114-6	11/8"	(28.6)	81/4"	(209.5)	1070	(4.76)	504	(228.6)
B3114-8	11/8"	(28.6)	10 <sup>1</sup> /2"	(266.7)	1350	(6.00)	658	(298.4)
B3114-10	11/8"	(28.6)	12 <sup>3</sup> /4"	(323.8)	1730	(7.69)	849	(385.1)
B3114-12	1 <sup>1</sup> /8"	(28.6)	14 <sup>3</sup> /4"	(374.6)	2400	(10.67)	1200	(544.3)
B3114-14	11/2"	(38.1)	16 <sup>1</sup> /4"	(412.7)	3130	(13.92)	2289	(1038.3)
B3114-16	11/2"	(38.1)	18"	(457.2)	3970	(17.66)	2497	(1132.6)
B3114-18	11/2"	(38.1)	201/4"	(514.3)	4200	(18.68)	2899	(1315.0)
B3114-20	11/2"	(38.1)	221/2"	(571.5)	4550	(20.24)	3637	(1649.7)
B3114-24	2"	(50.8)	26 <sup>1</sup> /2"	(673.1)	6160	(27.40)	5664	(2569.2)
B3114-30	2"	(50.8)	321/2"	(825.5)	7290	(32.42)	9437	(4280.6)





Notes: If using D.I. pipe refer to page 307 for sizing. Non-metallic rollers with hot-dip galvanized sockets and stainless steel hardware are available for most sizes (B3114NM-Pipe Size). Contact Eaton Engineering for more information.

> 36" (900) available upon request.

Eaton

### **B3122 - Adjustable Roller Support**

Size Range: 2" (25mm) thru 24" (750mm) pipe

Material: Cast iron and steel

(Non-metallic polyurethane rollers are available)

Function: Designed for suspending pipe where longitudinal movement and vertical

adjustment is required.

**Approvals:** Conforms to Federal Specification WW-H-171E & A-A-1192A, Type 42, 2" (50mm) thru 24" (600mm), and Manufacturers Standardization Society ANSI/MSS SP-69 & SP-58, Type 41

**Note:** When pipe line is insulated, total outside diameter of pipe and covering should be used to determine size of hanger; also see B3160 to B3165 on pages 157 thru 162.

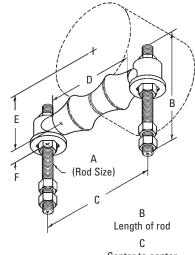
Finish: Plain. Contact customer service for alternative finishes and materials.

Furnished With: B3114 Roller, two support rods and eight HN Hex Nuts — not assembled.

**Order By:** Part number, pipe size and finish **Note:** Not for continuous cycling applications.

	Pipe Size	Rod Size		В	(	;		)
Part No.	in. (mm)	Α	in.	(mm)	in.	(mm)	in.	(mm)
B3122-2	2" (50)	3/8"-16	12"	(304.8)	41/8"	(104.8)	2 <sup>5</sup> /8"	(66.7)
B3122-2 <sup>1</sup> /2	21/2" (65)	1/2"-13	12"	(304.8)	47/8"	(123.8)	31/8"	(79.4)
B3122-3	3" (80)	1/2"-13	12"	(304.8)	51/2"	(139.7)	3 <sup>3</sup> / <sub>4</sub> "	(95.2)
B3122-3 <sup>1</sup> /2	31/2" (90)	1/2"-13	12"	(304.8)	61/8"	(155.6)	41/4"	(107.9)
B3122-4	4" (100)	<sup>5</sup> /8"-11	12"	(304.8)	63/4"	(171.4)	43/4"	(120.6)
B3122-5	5" (125)	<sup>5</sup> /8"-11	12"	(304.8)	8 <sup>1</sup> /16"	(204.8)	5 <sup>13</sup> /16"	(147.6)
B3122-6	6" (150)	<sup>3</sup> /4"-10	12"	(304.8)	9 <sup>9</sup> /16"	(242.9)	67/8"	(174.6)
B3122-8	8" (200)	7/8"-9	12"	(304.8)	11 <sup>15</sup> /16"	(303.2)	87/8"	(225.4)
B3122-10	10" (250)	7/8"-9	12"	(304.8)	14 <sup>1</sup> /16"	(357.2)	11"	(279.4)
B3122-12	12" (300)	7/8"-9	12"	(304.8)	15 <sup>13</sup> /16"	(401.6)	13"	(330.2)
B3122-14	14" (350)	1"-8	12"	(304.8)	17 <sup>3</sup> /4"	(450.8)	14 <sup>1</sup> /4"	(361.9)
B3122-16	16" (400)	1"-8	18"	(457.2)	19 <sup>3</sup> /4"	(501.6)	16 <sup>1</sup> /4"	(412.7)
B3122-18	18" (450)	1"-8	18"	(457.2)	21 <sup>7</sup> /8"	(555.6)	18 <sup>1</sup> /4"	(463.5)
B3122-20	20" (500)	11/4"-7	18"	(457.2)	241/4"	(615.9)	201/4"	(514.3)
B3122-24	24" (600)	1 <sup>1</sup> /2"-6	24"	(609.6)	28 <sup>7</sup> /8"	(733.4)	24 <sup>1</sup> /4"	(615.9)

	Е			F	Desig	n Load	Approx.	Wt./100
Part No.	in.	(mm)	in.	(mm)	Lbs.	(kN)	Lbs.	(kg)
B3122-2	1 <sup>9</sup> /16"	(39.7)	3/4"	(19.0)	600	(2.67)	194	(88.0)
B3122-21/2	1 <sup>7</sup> /8"	(47.6)	3/4"	(19.0)	660	(2.93)	284	(128.8)
B3122-3	2 <sup>3</sup> /16"	(55.6)	3/4"	(19.0)	700	(3.11)	302	(137.0)
B3122-3 <sup>1</sup> /2	21/2"	(63.5)	3/4"	(19.0)	750	(3.33)	314	(142.4)
B3122-4	23/4"	(69.8)	3/4"	(19.0)	750	(3.33)	438	(198.7)
B3122-5	3 <sup>3</sup> /8"	(85.7)	3/4"	(19.0)	750	(3.33)	495	(224.5)
B3122-6	3 <sup>15</sup> /16"	(100.0)	11/8"	(28.6)	1070	(4.76)	867	(393.3)
B3122-8	5 <sup>1</sup> /16"	(128.6)	11/8"	(28.6)	1350	(6.00)	1176	(533.4)
B3122-10	61/4"	(158.7)	11/8"	(28.6)	1730	(7.69)	1368	(620.5)
B3122-12	73/8"	(187.3)	11/8"	(28.6)	2400	(10.67)	1861	(844.1)
B3122-14	81/4"	(209.5)	11/2"	(38.1)	3130	(13.92)	3116	(1413.4)
B3122-16	97/16"	(239.7)	11/2"	(38.1)	3970	(17.66)	3550	(1610.3)
B3122-18	101/2"	(266.7)	11/2"	(38.1)	4200	(18.68)	4328	(1963.2)
B3122-20	11 <sup>1</sup> /2"	(292.1)	11/2"	(38.1)	4550	(20.24)	5241	(2377.3)
B3122-24	13 <sup>13</sup> /16"	(350.8)	2"	(50.8)	6160	(27.40)	7773	(3525.8)



Center to center distance of rod. D Length of Roller

E Center of axle to center of pipe.

F Center of axle to bottom of socket.



Notes: If using D.I. pipe refer to page 307 for sizing. Non-metallic rollers with hot-dip galvanized sockets and stainless steel hardware are available for most sizes (B3122NM-Pipe Size). Contact Eaton Engineering for more information.

#### **B3122A - Adjustable Double Roller Guide**

Size Range: 2" (50mm) thru 24" (600mm) pipe

Material: Cast iron and steel

(Non-metallic polyurethane rollers are available)

Function: Designed for supporting and guiding pipe where longitudinal movement and

vertical adjustment are required.

Approvals: Conforms to Federal Specification WW-H-171E & A-A-1192A, Type 42, 2" (50mm)

thru 24" (600mm), and Manufacturers Standardization Society ANSI/MSS SP-69 &

SP-58, Type 41

**Note:** When pipe line is insulated, total outside diameter of pipe and covering should be used to determine size of hanger; also see B3160 to B3165 on pages 157 thru 162.

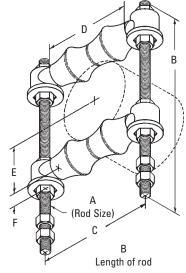
Finish: Plain. Contact customer service for alternative finishes and materials.

Furnished With: B3114 Roller, two support rods and twelve HN Hex Nuts — not assembled.

**Order By:** Part number, pipe size and finish **Note:** Not for continuous cycling applications.

	Pipe	Size	Rod Size		В	С		D
Part No.	in.	(mm)	Α	in.	(mm)	in. (mm	in.	(mm)
B3122A-2	2"	(50)	<sup>3</sup> /8"-16	12"	(304.8)	4 <sup>1</sup> /8" (104.	8) 2 <sup>5</sup> /8"	(66.7)
B3122A-2 <sup>1</sup> /2	21/2"	(65)	<sup>1</sup> /2"-13	14"	(355.6)	4 <sup>7</sup> /8" (123.	8) 31/8"	(79.4)
B3122A-3	3"	(80)	<sup>1</sup> /2"-13	14"	(355.6)	5 <sup>1</sup> /2" (139.	7) 3 <sup>3</sup> /4"	(95.2)
B3122A-3 <sup>1</sup> /2	31/2"	(90)	1/2"-13	14"	(355.6)	6 <sup>1</sup> /8" (155.	6) 41/4"	(107.9)
B3122A-4	4"	(100)	<sup>5</sup> /8"-11	18"	(457.2)	6 <sup>3</sup> /4" (171.	4) 43/4"	(120.6)
B3122A-5	5"	(125)	<sup>5</sup> /8"-11	18"	(457.2)	81/16" (204.	8) 5 <sup>13</sup> /16"	(147.6)
B3122A-6	6"	(150)	<sup>3</sup> /4"-10	24"	(609.6)	9 <sup>9</sup> /16" (242.	9) 67/8"	(174.6)
B3122A-8	8"	(200)	7/8"-9	24"	(609.6)	11 <sup>15</sup> /16" (303.	2) 87/8"	(225.4)
B3122A-10	10"	(250)	7/8"-9	30"	(762.0)	14 <sup>1</sup> /16" (357.	2) 11"	(279.4)
B3122A-12	12"	(300)	7/8"-9	30"	(762.0)	15 <sup>13</sup> /16" (401.	6) 13"	(330.2)
B3122A-14	14"	(350)	1"-8	36"	(914.4)	17 <sup>3</sup> /4" (450.	8) 14 <sup>1</sup> / <sub>4</sub> "	(361.9)
B3122A-16	16"	(400)	1"-8	36"	(914.4)	19 <sup>3</sup> /4" (501.	6) 16 <sup>1</sup> /4"	(412.7)
B3122A-18	18"	(450)	1"-8	42"	(1066.8)	21 <sup>7</sup> /8" (555.	6) 18 <sup>1</sup> / <sub>4</sub> "	(463.5)
B3122A-20	20"	(500)	11/4"-7	42"	(1066.8)	24 <sup>1</sup> /4" (615.	9) 201/4"	(514.3)
B3122A-24	24"	(600)	1 <sup>1</sup> /2"-6	48"	(1219.2)	28 <sup>7</sup> /8" (733.	4) 24 <sup>1</sup> /4"	(615.9)

	E			F	Desig	ın Load	Approx.	Wt./100
Part No.	in.	(mm)	in.	(mm)	Lbs.	(kN)	Lbs.	(kg)
B3122A-2	1 <sup>9</sup> /16"	(39.7)	3/4"	(19.0)	600	(2.67)	323	(146.5)
B3122A-2 <sup>1</sup> /2	17/8"	(47.6)	3/4"	(19.0)	660	(2.93)	465	(210.9)
B3122A-3	2 <sup>3</sup> /16"	(55.6)	3/4"	(19.0)	700	(3.11)	501	(227.2)
B3122A-3 <sup>1</sup> /2	21/2"	(63.5)	3/4"	(19.0)	750	(3.33)	525	(238.1)
B3122A-4	23/4"	(69.8)	3/4"	(19.0)	750	(3.33)	757	(343.4)
B3122A-5	33/8"	(85.7)	3/4"	(19.0)	750	(3.33)	872	(395.5)
B3122A-6	3 <sup>15</sup> /16"	(100.0)	11/8"	(28.6)	1070	(4.76)	1687	(765.2)
B3122A-8	5 <sup>1</sup> /16"	(128.6)	11/8"	(28.6)	1350	(6.00)	2277	(1032.8)
B3122A-10	61/4"	(158.7)	11/8"	(28.6)	1730	(7.69)	2830	(1283.7)
B3122A-12	73/8"	(187.3)	11/8"	(28.6)	2400	(10.67)	3817	(1731.4)
B3122A-14	81/4"	(209.5)	11/2"	(38.1)	3130	(13.92)	6513	(2954.3)
B3122A-16	97/16"	(242.9)	11/2"	(38.1)	3970	(17.66)	6759	(3065.9)
B3122A-18	101/2"	(266.7)	11/2"	(38.1)	4200	(18.68)	7518	(3410.1)
B3122A-20	11 <sup>1</sup> /2"	(292.1)	11/2"	(38.1)	4550	(20.24)	11222	(5090.3)
B3122A-24	13 <sup>13</sup> /16"	(350.8)	2"	(50.8)	6160	(27.40)	17666	(8013.3)



C Center to center distance of rod.

D Length of Roller

Length of Rolle F

Center of axle to center of pipe.

Center of axle to bottom of socket.



Notes: If using D.I. pipe refer to page 307 for sizing. Non-metallic rollers with hot-dip galvanized sockets and stainless steel hardware are available for most sizes (B3122ANM-Pipe Size). Contact Eaton Engineering for more information.

### **B3120 - Roller Chair**

Size Range: 2" (50mm) thru 24" (600mm) pipe

Material: Cast iron and steel

(Non-metallic polyurethane rollers are available)

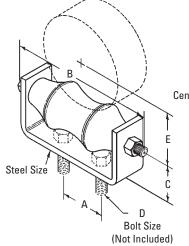
**Function:** For supporting pipe where movement may occur due to thermal expansion. Used when ceiling suspension is impractical.

**Approvals:** Conforms to Federal Specification WW-H-171E & A-A-1192A, Type 45 and Manufacturers Standardization Society ANSI/MSS SP-69 & SP-58, Type 44.

**Note:** When pipe line is insulated, total outside diameter of pipe and covering should be used to determine size of hanger; also see B3160 to B3165 on pages 157 thru 162.

**Finish:** Plain. Contact customer service for alternative finishes and materials.

**Order by:** Part number, pipe size and finish **Note:** Not for continuous cycling applications.



Recommended

A Center to center of mounting holes B

**Pipe Rollers & Roller Supports** 

Overall Bolt Length

C
Center of axle to bottom of steel strap.

Center of axle to center of pipe.



	Dino	Ciro	,			В		С	Bolt Size D
Part No.	in.	Size (mm)	in.	4 (mm)	in.	(mm)	in.	(mm)	(Not Included)
B3120-2	2"	(50)	1 <sup>1</sup> /4"	(31.7)	<b>4</b> <sup>5</sup> /8"	(117.5)	1 <sup>1</sup> /2"	(38.1)	<sup>3</sup> /8"-16 x 1 <sup>1</sup> /2"
B3120-2 <sup>1</sup> /2	21/2"	(65)	11/4"	(31.7)	53/8"	(136.5)	1 <sup>5</sup> /8"	(41.3)	<sup>3</sup> /8"-16 x 1 <sup>1</sup> /2"
B3120-3	3"	(80)	2"	(50.8)	6"	(152.4)	13/4"	(44.4)	<sup>3</sup> /8"-16 x 1 <sup>1</sup> /2"
B3120-3 <sup>1</sup> /2	31/2"	(90)	2"	(50.8)	63/4"	(171.4)	2 <sup>1</sup> /16"	(52.4)	$^{3}/8"-16 \times 1^{1}/2"$
B3120-4	4"	(100)	2"	(50.8)	71/4"	(184.1)	2 <sup>5</sup> /16"	(58.7)	<sup>1</sup> /2"-13 x 1 <sup>1</sup> /2"
B3120-5	5"	(125)	3"	(76.2)	87/16"	(214.3)	21/2"	(63.5)	<sup>1</sup> /2"-13 x 1 <sup>1</sup> /2"
B3120-6	6"	(150)	31/8"	(79.4)	93/4"	(247.6)	23/4"	(69.8)	<sup>1</sup> /2"-13 x 1 <sup>1</sup> /2"
B3120-8	8"	(200)	33/8"	(85.7)	12"	(304.8)	3"	(76.2)	<sup>5</sup> /8"-11 x 1 <sup>1</sup> /2"
B3120-10	10"	(250)	5 <sup>1</sup> /4"	(133.3)	14 <sup>7</sup> /16"	(366.7)	3 <sup>5</sup> /8"	(92.1)	<sup>5</sup> /8"-11 x 2"
B3120-12	12"	(300)	51/2"	(139.7)	16 <sup>5</sup> /8"	(422.3)	41/8"	(104.8)	<sup>5</sup> /8"-11 x 2"
B3120-14	14"	(350)	6"	(152.4)	18 <sup>1</sup> /4"	(463.5)	4 <sup>5</sup> /8"	(117.5)	<sup>5</sup> /8"-11 x 2"
B3120-16	16"	(400)	8"	(203.2)	21"	(533.4)	5"	(127.0)	<sup>5</sup> /8"-11 x 2 <sup>1</sup> /2"
B3120-18	18"	(450)	9"	(228.6)	23"	(584.2)	51/4"	(133.3)	<sup>5</sup> /8"-11 x 2 <sup>1</sup> /2"
B3120-20	20"	(500)	10"	(254.0)	25"	(635.0)	53/4"	(146.0)	<sup>3</sup> /4"-10 x 3"
B3120-24	24"	(600)	12"	(304.8)	30"	(762.0)	7"	(177.8)	<sup>3</sup> /4"-10 x 3"

Notes: If using D.I. pipe refer to page 307 for sizing. Non-metallic rollers with stainless steel chair and hardware are available for most sizes (B3120NM-Pipe Size). Contact Eaton Engineering for more information.

		E	Stee	l Size	Desig	n Load	Approx	. Wt./100
Part No.	in.	(mm)	in.	(mm)	lbs.	(kN)	lbs.	(kg)
B3120-2	1 <sup>9</sup> /16"	(39.7)	<sup>1</sup> /4" x 1 <sup>1</sup> /4"	(6.3 x 31.7)	600	(2.67)	119	(54.0)
B3120-2 <sup>1</sup> /2	17/8"	(47.6)	1/4" x 1 <sup>1</sup> /4"	(6.3 x 31.7)	660	(2.93)	146	(66.2)
B3120-3	23/16"	(55.6)	<sup>1</sup> /4" x 1 <sup>1</sup> /4"	(6.3 x 31.7)	700	(3.11)	172	(78.0)
B3120-3 <sup>1</sup> /2	21/2"	(63.5)	<sup>3</sup> /8" x 1 <sup>1</sup> /2"	(9.5 x 38.1)	750	(3.33)	264	(119.7)
B3120-4	23/4"	(69.8)	<sup>3</sup> /8" x 1 <sup>1</sup> /2"	(9.5 x 38.1)	750	(3.33)	303	(137.4)
B3120-5	33/8"	(85.7)	<sup>3</sup> /8" x 1 <sup>1</sup> /2"	(9.5 x 38.1)	750	(3.33)	401	(181.9)
B3120-6	3 <sup>15</sup> /16"	(100.0)	<sup>3</sup> /8" x 2"	(9.5 x 50.8)	1070	(4.76)	620	(281.2)
B3120-8	5 <sup>1</sup> /16"	(128.6)	<sup>3</sup> /8" x 2"	(9.5 x 50.8)	1350	(6.00)	874	(396.4)
B3120-10	61/4"	(158.7)	<sup>1</sup> /2" x 2"	(12.7 x 50.8)	1730	(7.69)	1270	(576.1)
B3120-12	73/8"	(187.3)	<sup>1</sup> /2" x 2"	(12.7 x 50.8)	2400	(10.67)	1918	(870.0)
B3120-14	81/4"	(209.5)	<sup>1</sup> /2" x 2"	(12.7 x 50.8)	3130	(13.92)	2629	(1192.5)
B3120-16	91/4"	(234.9)	<sup>5</sup> /8" x 2 <sup>1</sup> /2"	(15.9 x 63.5)	3970	(17.66)	3248	(1473.3)
B3120-18	10 <sup>3</sup> /8"	(263.5)	<sup>5</sup> /8" x 2 <sup>1</sup> /2"	(15.9 x 63.5)	4200	(18.68)	4120	(1868.8)
B3120-20	11 <sup>1</sup> /2"	(292.1)	<sup>5</sup> /8" x 3"	(15.9 x 76.2)	4550	(20.24)	5630	(3553.7)
B3120-24	13 <sup>3</sup> /4"	(349.2)	<sup>3</sup> / <sub>4</sub> " x 3"	(19.0 x 76.2)	6160	(27.40)	7702	(3493.6)

### **B3124 - Roller Support**

Size Range: 2" (50mm) thru 20" (500mm) pipe

Material: Cast iron and steel

(Non-metallic polyurethane rollers are available)

**Function:** Designed for supporting pipe where longitudinal movement and vertical adjustment are required.

Note: When pipe line is insulated, total outside diameter of pipe and covering should be used to determine size of hanger; also see B3160 to B3165 on pages 157 thru 162.

Finish: Plain. Contact customer service for alternative

finishes and materials.

Order By: Part number, pipe size and finish Note: Not for continuous cycling applications. Overall Bolt Length

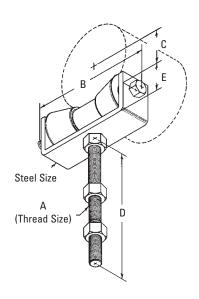
Center of axle to center of pipe.

Overall Stud Height

Ε

Center of roller to bottom of chair.





	Pipe	Size	Thread		В	С		D
Part No.	in.	(mm)	Size A	in.	(mm)	in. (n	nm) in.	(mm)
	2"	(50)	<sup>5</sup> /8"-11	43/4"	(120.6)	1 <sup>3</sup> /4" (4	4.4) 5"	(127.0)
D2124 2 to 21/2	2 <sup>1</sup> /2"	(65)	<sup>5</sup> /8"-11	43/4"	(120.6)	2 <sup>1</sup> /8" (5	4.0) 5"	(127.0)
B3124-2 to 3 <sup>1</sup> /2	3"	(80)	<sup>5</sup> /8"-11	43/4"	(120.6)	2 <sup>3</sup> /8" (6	0.3) 5"	(127.0)
	31/2"	(90)	<sup>5</sup> /8"-11	43/4"	(120.6)	2 <sup>5</sup> /8" (6	6.7) 5"	(127.0)
	4"	(100)	<sup>3</sup> /4"-10	5 <sup>7</sup> /8"	(149.2)	2 <sup>3</sup> /4" (6	9.8) 6"	(152.4)
B3124-4 to 6	5"	(125)	<sup>3</sup> /4"-10	5 <sup>7</sup> /8"	(149.2)	3 <sup>3</sup> /8" (8	5.7) 6"	(152.4)
	6"	(150)	3/4"-10	5 <sup>7</sup> /8"	(149.2)	4" (10	01.6) 6"	(152.4)
B3124-8 to 10	8"	(200)	7/8"-9	83/4"	(222.2)	5 <sup>1</sup> /4" (13	33.3) 6"	(152.4)
D3124-0 to 10	10"	(250)	7/8"-9	83/4"	(222.2)	6 <sup>3</sup> /8" (16	61.9) 6"	(152.4)
B3124-12 to 14	12"	(300)	1"-8	11 <sup>1</sup> /4"	(285.7)	7 <sup>1</sup> /2" (19	90.5) 7"	(177.8)
D3124-12 t0 14	14"	(350)	1"-8	111/4"	(285.7)	81/8" (20	06.4) 7"	(177.8)
	16"	(400)	1 <sup>1</sup> /8"-7	12 <sup>1</sup> /2"	(317.5)	93/8" (23	38.1) 8"	(203.2)
B3124-16 to 20	18"	(450)	1 <sup>1</sup> /8"-7	12 <sup>1</sup> /2"	(317.5)	10 <sup>3</sup> /8" (26	63.5) 8"	(203.2)
	20"	(500)	1 <sup>1</sup> /8"-7	121/2"	(317.5)	11 <sup>3</sup> /8" (28	88.9) 8"	(203.2)

Notes: If using D.I. pipe refer to page 307 for sizing. Non-metallic rollers with stainless steel chair and hardware are available for most sizes (B3124NM-Pipe Size). Contact Eaton Engineering for more information.

			Length	of Roller	Stee	l Size	Desig	n Load	Approx.	Wt./100
Part No.	in.	(mm)	in.	(mm)	in.	(mm)	Lbs.	(kN)	Lbs.	(kg)
B3124-2 to 3 <sup>1</sup> /2	1 <sup>13</sup> /16"	(46.0)	23/4"	(69.8)	<sup>3</sup> /16" x 1 <sup>1</sup> /2"	(4.8 x 38.1)	390	(1.73)	233	(105.7)
B3124-4 to 6	2"	(50.8)	33/4"	(95.2)	1/4" x 2"	(6.3 x 50.8)	600	(2.67)	368	(166.9)
B3124-8 to 10	2 <sup>11</sup> /16"	(68.3)	6"	(152.4)	<sup>3</sup> /8" x 2"	(9.5 x 50.8)	800	(3.56)	919	(416.8)
B3124-12 to 14	31/4"	(82.5)	8"	(203.2)	1/2" x 2"	(12.7 x 50.8)	1300	(5.78)	1660	(753.0)
B3124-16 to 20	3 <sup>1</sup> /2"	(88.9)	9"	(228.6)	<sup>1</sup> /2" x 2"	(12.7 x 50.8)	2300	(10.23)	2250	(1020.6)

### **B3126 Roller Support**

Size Range: 2" (50mm) thru 20" (500mm) pipe

Material: Steel with Cast Iron Roller

(Non-metallic polyurethane rollers are available)

**Function:** Designed to mount on strut (metal framing) for the support of pipe with longitudinal movement.


**Note:** When pipe line is insulated, total outside diameter of pipe and covering should be used to determine size of hanger; also see B3160 to B3165 on pages 157 thru 162.

Finish: Plain. Contact customer service for alternative

finishes and materials.

Order By: Part number, pipe size and finish

Notes: If using D.I. pipe refer to page 307 for sizing. Non-metallic rollers with stainless steel chair and hardware are available for most sizes (B3126NM-Pipe Size). Contact Eaton Engineering for more information.



	Pipe	Size		4		В	(	C		D
Part No.	in.	(mm)	in.	(mm)	in.	(mm)	in.	(mm)	in.	(mm)
	2"	(50)	1 <sup>7</sup> /16"	(36.5)	6"	(152.4)	311/64"	(80.6)	<b>7</b> <sup>5</sup> /8"	(193.7)
Dago 0	21/2"	(65)	1 <sup>7</sup> /16"	(36.5)	6"	(152.4)	3 <sup>27</sup> /64"	(86.9)	7 <sup>5</sup> /8"	(193.7)
B3126-2 to 3 <sup>1</sup> / <sub>2</sub>	3"	(80)	1 <sup>7</sup> /16"	(36.5)	6"	(152.4)	3 <sup>47</sup> /64"	(94.8)	7 <sup>5</sup> /8"	(193.7)
	31/2"	(90)	1 <sup>7</sup> /16"	(36.5)	6"	(152.4)	363/64"	(101.2)	7 <sup>5</sup> /8"	(193.7)
	4"	(100)	1 <sup>7</sup> /16"	(36.5)	7"	(177.8)	4 <sup>13</sup> / <sub>64</sub> "	(106.8)	8 <sup>5</sup> /8"	(219.1)
B3126-4 to 6	5"	(125)	1 <sup>7</sup> /16"	(36.5)	7"	(177.8)	4 <sup>47</sup> /64"	(120.2)	85/8"	(219.1)
	6"	(150)	1 <sup>7</sup> /16"	(36.5)	7"	(177.8)	5 <sup>17</sup> / <sub>64</sub> "	(133.8)	85/8"	(219.1)
B3126-8 to 10	8"	(200)	1 <sup>13</sup> /16"	(46.0)	83/4"	(222.3)	7"	(177.8)	10 <sup>3</sup> /8"	(263.5)
D3120-0 to 10	10"	(250)	1 <sup>13</sup> /16"	(46.0)	83/4"	(222.3)	81/16"	(204.8)	10 <sup>3</sup> /8"	(263.5)
B3126-12 to 14	12"	(300)	2 <sup>7</sup> /16"	(61.9)	12 <sup>1</sup> /8"	(308.0)	9 <sup>27</sup> / <sub>32</sub> "	(250.1)	14 <sup>3</sup> /8"	(365.1)
D3120-12 (U 14	14"	(350)	2 <sup>7</sup> /16"	(61.9)	12 <sup>1</sup> /8"	(308.0)	10 <sup>15</sup> /32"	(265.9)	14 <sup>3</sup> /8"	(365.1)
B3126-16 to 20	16"	(400)	2 <sup>5</sup> /8"	(66.7)	13 <sup>1</sup> /8"	(333.4)	11 <sup>7</sup> /8"	(301.6)	15 <sup>3</sup> /8"	(390.5)
	18"	(450)	2 <sup>5</sup> /8"	(66.7)	13 <sup>1</sup> /8"	(333.4)	12 <sup>7</sup> /8"	(327.1)	15 <sup>3</sup> /8"	(390.5)
	20"	(500)	2 <sup>5</sup> /8"	(66.7)	13 <sup>1</sup> /8"	(333.4)	13 <sup>7</sup> /8"	(352.4)	15 <sup>3</sup> /8"	(390.5)

	E	Steel Size	Design Load	Approx. Wt./100
Part No.	in. (mm)	in. (mm)	Lbs. (kN)	Lbs. (kg)
B3126-2 to 3 <sup>1</sup> /2	<sup>9</sup> /16" (14.3)	<sup>1</sup> / <sub>4</sub> " x 1 <sup>5</sup> / <sub>8</sub> " (6.3 x 41.3)	390 (1.73)	177 (80.3)
B3126-4 to 6	<sup>9</sup> /16" (14.3)	<sup>1</sup> / <sub>4</sub> " x 1 <sup>5</sup> / <sub>8</sub> " (6.3 x 41.3)	600 (2.67)	231 (104.8)
B3126-8 to 10	<sup>9</sup> /16" (14.3)	<sup>1</sup> / <sub>4</sub> " x 1 <sup>5</sup> / <sub>8</sub> " (6.3 x 41.3)	800 (3.56)	542 (245.8)
B3126-12 to 14	<sup>13</sup> / <sub>16</sub> " (20.6)	<sup>3</sup> /8" x 2" (9.5 x 50.8)	1300 (5.78)	1040 (471.7)
B3126-16 to 20	<sup>13</sup> /16" (20.6)	<sup>3</sup> /8" x 2" (9.5 x 50.8)	2300 (10.23)	1508 (684.0)

## B218 Pipe Rollers-1/2" (15mm) to 8" (200mm) Pipe

Size Range: 1/2" (15mm) thru 8" (200mm) pipe Material: Steel with Malleable Iron Roller

Function: Designed to mount on strut (metal framing) for

the support of pipe with longitudinal movement.

**Note:** When pipe line is insulated, total outside diameter of pipe and covering should be used to determine size of hanger; also see B3160 to B3165 on pages 157 thru 162.

Finish: Electro-Galvanized

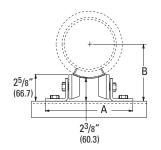
Order By: Part number, pipe size and finish


Design Load: 500 Lbs. (2.22kN)

**Weight:** Approx. weight per 100 - 256.0 Lbs. (116.1kg)) **Notes:** If using D.I. pipe refer to page 307 for sizing.

Not for continuous cycling applications.

# Channel and mounting hardware not included.







### Reference Chart - A Dimension in. (mm)

			I	nsulation Thicknes	s		
Pipe Size	0" (0.0mm)	1" (25.4mm)	1 <sup>1</sup> /2" (38.1mm)	2" (50.8mm)	2 <sup>1</sup> /2" (63.5mm)	3" (76.2mm)	4" (101.6mm)
<sup>1</sup> /2" (15)	7 <sup>1</sup> /4" (184.1)						
3/4" (20)	71/4" (184.1)	7 <sup>1</sup> /4" (184.1)	7 <sup>5</sup> /8" (193.7)	8" (203.2)			
1" (25)	71/4" (184.1)	71/4" (184.1)	7 <sup>5</sup> /8" (193.7)	81/4" (209.5)			
11/4" (32)	7 <sup>1</sup> /4" (184.1)	71/4" (184.1)	8" (203.2)	81/4" (209.5)			
11/2" (40)	71/4" (184.1)	7 <sup>5</sup> /8" (193.7)	8" (203.2)	81/2" (215.9)	9" (228.6)		
2" (50)	7 <sup>1</sup> /4" (184.1)	7 <sup>5</sup> /8" (193.7)	81/2" (215.9)	8 <sup>1</sup> /2" (215.9)	9" (228.6)		
21/2" (65)	71/4" (184.1)	8" (203.2)	81/2" (215.9)	9" (228.6)	10" (254.0)		
3" (80)	7 <sup>1</sup> /4" (184.1)	8 <sup>1</sup> /2" (215.9)	9" (228.6)	9" (228.6)	10" (254.0)	10" (254.0)	
31/2" (90)	71/4" (184.1)	81/2" (215.9)	9" (228.6)	10" (254.0)	10" (254.0)	10" (254.0)	
4" (100)	7 <sup>5</sup> /8" (193.7)	9" (228.6)	9" (228.6)	10" (254.0)	10" (254.0)	10" (254.0)	
5" (125)	8 <sup>1</sup> /2" (215.9)	9" (228.6)	10" (254.0)	10" (254.0)	11" (279.4)	11" (279.4)	12" (304.8)
6" (150)	9" (228.6)	10" (254.0)	10" (254.0)	11" (279.4)	11" (279.4)	11" (279.4)	12" (304.8)
8" (200)	10" (254.0)	11" (279.4)	11" (279.4)	11" (279.4)	12" (304.8)		

#### Reference Chart - B Dimension in. (mm)

			I	nsulation Thicknes	s		
Pipe Size	0" (0.0mm)	1" (25.4mm)	1 <sup>1</sup> /2" (38.1mm)	2" (50.8mm)	2 <sup>1</sup> /2" (63.5mm)	3" (76.2mm)	4" (101.6mm)
<sup>1</sup> /2" (15)	1 <sup>11</sup> /16" (68.3)						
3/4" (20)	2 <sup>13</sup> /16" (71.4)	3 <sup>7</sup> /8" (98.4)	4 <sup>3</sup> /8" (111.1)	4 <sup>7</sup> /8" (123.8)			
1" (25)	2 <sup>15</sup> /16" (74.6)	4 <sup>3</sup> /16" (106.4)	4 <sup>11</sup> /16" (119.1)	5 <sup>1</sup> /16" (128.6)			
11/4" (32)	31/8" (79.4)	4 <sup>3</sup> /16" (106.4)	4 <sup>5</sup> /8" (117.5)	5 <sup>1</sup> /8" (130.2)			
11/2" (40)	31/4" (82.5)	4 <sup>3</sup> /8" (111.1)	4 <sup>7</sup> /8" (123.8)	5 <sup>5</sup> /16" (134.9)	5 <sup>3</sup> /4" (146.0)		
2" (50)	3 <sup>9</sup> /16" (90.5)	4 <sup>11</sup> /16" (119.1)	5 <sup>1</sup> /16" (128.6)	5 <sup>5</sup> /8" (142.9)	6 <sup>1</sup> /16" (154.0)		
2 <sup>1</sup> /2" (65)	3 <sup>13</sup> /16" (96.8)	4 <sup>7</sup> /8" (123.8)	5 <sup>5</sup> /16" (134.9)	6" (152.4)	6 <sup>3</sup> /8" (161.9)		
3" (80)	4 <sup>1</sup> /8" (104.8)	5 <sup>1</sup> /16" (128.6)	5 <sup>9</sup> /16" (141.3)	6 <sup>1</sup> /8" (155.6)	6 <sup>7</sup> /16" (163.5)	7" (177.8)	
31/2" (90)	4 <sup>3</sup> /8" (111.1)	5 <sup>5</sup> /16" (134.9)	5 <sup>13</sup> /16" (147.6)	6 <sup>1</sup> /4" (158.7)	6 <sup>11</sup> /16" (169.9)	7 <sup>1</sup> /4" (184.1)	
4" (100)	4 <sup>5</sup> /8" (117.5)	5 <sup>9</sup> /16" (141.3)	6 <sup>1</sup> /16" (154.0)	6 <sup>7</sup> /16" (163.5)	6 <sup>15</sup> /16" (176.2)	7 <sup>3</sup> /8" (187.3)	
5" (125)	5 <sup>1</sup> /2" (127.0)	6 <sup>1</sup> /16" (154.0)	6 <sup>7</sup> /16" (163.5)	7" (177.8)	7 <sup>3</sup> /8" (187.3)	7 <sup>7</sup> /8" (200.0)	8 <sup>13</sup> /16" (223.8)
6" (150)	5 <sup>1</sup> /2" (139.7)	6 <sup>7</sup> /16" (163.5)	6 <sup>15</sup> /16" (176.2)	7 <sup>3</sup> /8" (187.3)	7 <sup>15</sup> /16" (201.6)	8 <sup>1</sup> /2" (215.9)	91/2" (241.3)
8" (200)	6 <sup>15</sup> /16" (160.3)	7 <sup>3</sup> /8" (187.3)	7 <sup>15</sup> /16" (201.6)	8 <sup>7</sup> /16" (214.3)	8 <sup>15</sup> /16" (227.0)		

# B219 Pipe Rollers 3/4" (15mm) to 12" (300mm) Pipe

Size Range: 1/2" (20mm) thru 12" (300mm) pipe Material: Steel with Malleable Iron Roller

**Function:** Designed to mount on strut (metal framing) for the support of pipe with longitudinal movement.

the support of pipe with longitudinal movement.

**Note:** When pipe line is insulated, total outside diameter of pipe and covering should be used to determine size of hanger; also see B3160 to B3165 on pages 157 thru 162.

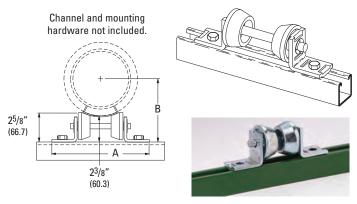
Finish: Electro-Galvanized

Order By: Part number, pipe size and finish

Design Load: 750 Lbs. (3.33kN)

Notes: If using D.I. pipe refer to page 307 for sizing.

Not for continuous cycling applications.



### **B219 Sizing Chart**



#### **Reference Chart - A Dimension**

	Α	Wt./100
Part No.	in. (mm)	Lbs. (kg)
B219	7 <sup>1</sup> /4" (184.1)	253 (114.7)
B219-1	8" (203.2)	258 (117.0)
B219-2	9" (228.6)	263 (119.3)
B219-3	10" (254.0)	269 (122.0)
B219-4	10 <sup>7</sup> /8" (276.2)	274 (124.8)
B219-5	11 <sup>5</sup> /8" (295.3)	279 (126.5)

			Insulation	Thickness i	n. (mm)		
Pipe Size	0" (0.0)	1" (25.4)	1 <sup>1</sup> /2" (38.1)	2" (50.8)	<b>2</b> <sup>1</sup> /2" (63.5)	3" (76.2)	4" (101.6)
<sup>1</sup> /2" (15)	B219						
<sup>3</sup> /4" (20)	B219	B219	B219	B219-1			
1" (25)	B219	B219	B219-1	B219-1			
1 <sup>1</sup> /4" (32)	B219	B219	B219-1	B219-1			
1 <sup>1</sup> /2" (40)	B219	B219	B219-1	B219-2	B219-2		
2" (50)	B219	B219-1	B219-1	B219-2	B219-2		
2 <sup>1</sup> /2" (65)	B219	B219-1	B219-2	B219-2	B219-3		
3" (80)	B219	B219-1	B219-2	B219-2	B219-3	B219-3	
3 <sup>1</sup> /2" (90)	B219-1	B219-2	B219-2	B219-3	B219-3	B219-4	
4" (100)	B219-1	B219-2	B219-2	B219-3	B219-3	B219-4	
5" (125)	B219-1	B219-2	B219-3	B219-3	B219-4	B219-4	B219-5
6" (150)	B219-2	B219-3	B219-3	B219-4	B219-4	B219-5	B219-5
8" (200)	B219-3	B219-4	B219-4	B219-5	B219-5		
10" (250)	B219-4	B219-5					
12" (300)	B219-5						

#### Reference Chart - B Dimension in. (mm)

			1	Insulation Thicknes	s		
Pipe Size	0" (0.0mm)	1" (25.4mm)	1 <sup>1</sup> /2" (38.1mm)	2" (50.8mm)	2 <sup>1</sup> /2" (63.5mm)	3" (76.2mm)	4" (101.6mm)
<sup>1</sup> /2" (15)	2 <sup>11</sup> /16" (68.3)						
3/4" (20)	2 <sup>13</sup> /16" (71.4)	3 <sup>7</sup> /8" (98.4)	4 <sup>1</sup> /2" (114.3)	4 <sup>7</sup> /8" (123.8)			
1" (25)	2 <sup>15</sup> /16" (74.6)	4 <sup>3</sup> /16" (106.4)	4 <sup>5</sup> /8" (117.5)	5 <sup>1</sup> /16" (128.6)			
1 <sup>1</sup> /4" (32)	31/8" (79.4)	4 <sup>3</sup> /16" (106.4)	4 <sup>5</sup> /8" (117.5)	5 <sup>1</sup> /8" (130.2)			
1 <sup>1</sup> /2" (40)	31/4" (82.5)	4 <sup>7</sup> /16" (112.7)	4 <sup>7</sup> /8" (123.8)	5 <sup>1</sup> /4" (133.3)	5 <sup>3</sup> /8" (146.0)		
2" (50)	3 <sup>9</sup> /16" (90.5)	4 <sup>5</sup> /8" (117.5)	5 <sup>3</sup> /16" (131.8)	5 <sup>1</sup> /2" (139.7)	6 <sup>1</sup> /16" (154.0)		
21/2" (65)	3 <sup>3</sup> /4" (95.2)	4 <sup>7</sup> /8" (123.8)	5 <sup>1</sup> /4" (133.3)	6" (152.4)	6 <sup>3</sup> /8" (161.9)		
3" (80)	4 <sup>1</sup> /8" (104.8)	5 <sup>1</sup> /8" (130.2)	5 <sup>9</sup> /16" (141.3)	6 <sup>1</sup> /16" (154.0)	6 <sup>7</sup> /16" (163.5)	6 <sup>15</sup> /16" (176.2)	
31/2" (90)	4 <sup>1</sup> /8" (107.9)	5 <sup>1</sup> /4" (133.3)	5 <sup>13</sup> /16" (147.6)	6 <sup>1</sup> /4" (158.7)	6 <sup>11</sup> /16" (169.9)	7 <sup>1</sup> /16" (179.4)	
4" (100)	4 <sup>9</sup> /16" (115.9)	5 <sup>1</sup> /2" (139.7)	6 <sup>1</sup> /16" (154.0)	6 <sup>7</sup> /16" (163.5)	6 <sup>15</sup> /16" (176.2)	7 <sup>3</sup> /8" (187.3)	
5" (125)	5 <sup>1</sup> /16" (128.6)	6 <sup>1</sup> /16" (154.0)	6 <sup>7</sup> /16" (163.5)	7" (177.8)	73/8" (187.3)	7 <sup>7</sup> /8" (200.0)	8 <sup>15</sup> /16" (211.1)
6" (150)	5 <sup>7</sup> /16" (138.1)	6 <sup>7</sup> /16" (163.5)	6 <sup>15</sup> /16" (176.2)	73/8" (187.3)	7 <sup>7</sup> /8" (200.0)	8 <sup>15</sup> /16" (211.1)	99/16" (242.9)
8" (200)	6 <sup>3</sup> /8" (161.9)	7 <sup>7</sup> /16" (188.9)	7 <sup>15</sup> /16" (201.6)	83/8" (212.7)	9" (228.6)		
10" (250)	7 <sup>5</sup> /16" (185.7)	8 <sup>3</sup> /16" (208.0)					
12" (300)	81/4" (209.5)						

### B379 Pipe Roller - 6" (150mm) to 18" (450mm) Pipe

Size Range: 6" (150mm) thru 18" (450mm) pipe Material: Steel with Malleable Iron Roller

Function: Designed to mount on strut (metal framing) for

the support of pipe with longitudinal movement.

Note: When pipe line is insulated, total outside diameter of pipe and covering should be used to determine size of hanger; also see B3160 to B3165 on pages 157 thru 162.

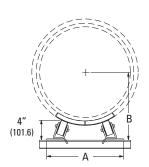
Finish: Electro-Galvanized

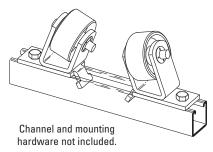
Order By: Part number, pipe size and finish

Design Load: 1500 Lbs. (6.67kN)

Weight: Approx. weight per 100 - 558.0 Lbs. (253.1kg)) Notes: If using D.I. pipe refer to page 307 for sizing.

Not for continuous cycling applications.









### Reference Chart - A Dimension in. (mm)

		Insulation Thickness										
Pipe Size	<b>0</b> " (0.0mm)	1" (25.4mm)	1 <sup>1</sup> /2" (38.1mm)	2" (50.8mm)	2 <sup>1</sup> /2" (63.5mm)	3" (76.2mm)	4" (101.6mm)					
6" (150)	9 <sup>9</sup> /16" (242.9)	10 <sup>3</sup> /16" (258.8)	10 <sup>5</sup> /8" (269.9)	11" (279.4)	11 <sup>3</sup> /8" (288.9)	11 <sup>3</sup> /4" (298.4)	12 <sup>1</sup> /2" (317.5)					
8" (200)	10 <sup>1</sup> /4" (260.3)	11 <sup>1</sup> /16" (281.0)	11 <sup>3</sup> /8" (288.9)	11 <sup>3</sup> /4" (298.4)	12 <sup>3</sup> /16" (309.6)	12 <sup>1</sup> /2" (317.5)	13 <sup>1</sup> /4" (336.5)					
10" (250)	11" (279.4)	11 <sup>3</sup> /4" (298.4)	12 <sup>1</sup> /8" (308.0)	12 <sup>1</sup> /2" (317.5)	12 <sup>13</sup> /16" (325.4)	13 <sup>1</sup> /8" (333.4)	13 <sup>7</sup> /8" (352.4)					
12" (300)	11 <sup>11</sup> /16" (296.9)	12 <sup>9</sup> /16" (319.1)	12 <sup>7</sup> /8" (327.0)	13 <sup>1</sup> /4" (336.5)	13 <sup>9</sup> /16" (344.5)	13 <sup>7</sup> /8" (352.4)	14 <sup>5</sup> /8" (371.5)					
14" (350)	12 <sup>1</sup> /16" (306.4)	12 <sup>7</sup> /8" (327.0)	13 <sup>3</sup> /16" (335.0)	13 <sup>9</sup> /16" (344.5)	13 <sup>7</sup> /8" (352.4)	14 <sup>1</sup> /4" (361.9)	14 <sup>7</sup> /8" (377.8)					
16" (400)	12 <sup>3</sup> /4" (323.8)	13 <sup>1</sup> /2" (342.9)	13 <sup>7</sup> /8" (352.4)	14 <sup>13</sup> /16" (360.4)	14 <sup>1</sup> /2" (368.3)	14 <sup>7</sup> /8" (377.8)	15 <sup>1</sup> /2" (393.7)					
18" (450)	13 <sup>1</sup> /2" (342.9)	14 <sup>1</sup> /4" (361.9)	14 <sup>5</sup> /8" (371.5)	15" (381.0)	15 <sup>5</sup> /16" (388.9)	15 <sup>5</sup> /8" (396.9)	16 <sup>5</sup> /16" (414.3)					

#### Reference Chart - B Dimension in. (mm)

			Insulation Thickness										
Pipe S	Size	<b>0</b> " (0.0mm)	1" (25.4mm)	1 <sup>1</sup> /2" (38.1mm)	2" (50.8mm)	2 <sup>1</sup> /2" (63.5mm)	3" (76.2mm)	4" (101.6mm)					
6" (	150)	6 <sup>7</sup> /8" (174.6)	7 <sup>7</sup> /8" (200.0)	8 <sup>3</sup> /8" (212.7)	8 <sup>7</sup> /8" (225.4)	9 <sup>3</sup> /8" (238.1)	9 <sup>7</sup> /8" (250.8)	10 <sup>15</sup> /16"(277.8)					
8" (2	200)	7 <sup>13</sup> /16" (198.4)	8 <sup>7</sup> /8" (225.4)	9 <sup>3</sup> /8" (238.1)	9 <sup>7</sup> /8" (250.8)	10 <sup>7</sup> /16" (265.1)	10 <sup>15</sup> /16"(277.8)	11 <sup>7</sup> /8" (301.6)					
10" (2	250)	8 <sup>13</sup> /16" (223.8)	9 <sup>7</sup> /8" (250.8)	10 <sup>7</sup> /16" (265.1)	10 <sup>15</sup> /16"(277.8)	11 <sup>3</sup> /8" (288.9)	11 <sup>7</sup> /8" (301.6)	12 <sup>13</sup> /16" (325.4)					
12" (3	300)	93/4" (247.6)	10 <sup>15</sup> /16"(277.8)	113/8" (288.9)	11 <sup>7</sup> /8" (301.6)	12 <sup>5</sup> /16" (312.7)	12 <sup>13</sup> /16"(325.4)	13 <sup>3</sup> /4" (349.2)					
14" (3	350)	10 <sup>5</sup> /16" (261.9)	11 <sup>3</sup> /8" (288.9)	11 <sup>7</sup> /8" (301.6)	12 <sup>5</sup> /16" (312.7)	12 <sup>13</sup> /16" (325.4)	13 <sup>1</sup> /4" (336.5)	14 <sup>1</sup> /4" (361.9)					
16" (4	400)	11 <sup>5</sup> /16" (287.3)	12 <sup>5</sup> /16" (312.7)	12 <sup>13</sup> /16" (325.4)	13 <sup>1</sup> /4" (336.5)	13 <sup>3</sup> /4" (349.2)	14 <sup>1</sup> /4" (361.9)	15 <sup>1</sup> /8" (384.2)					
18" (4	450)	12 <sup>1</sup> /4" (311.1)	13 <sup>1</sup> /4" (336.5)	13 <sup>3</sup> /4" (349.2)	14 <sup>3</sup> /16" (360.4)	14 <sup>11</sup> /16" (373.1)	15 <sup>1</sup> /8" (384.2)	16 <sup>1</sup> /16" (408.0)					

### B479 Pipe Roller - 16" (400mm) to 30" (750mm) Pipe

Size Range: 16" (400mm) thru 30" (750mm) pipe Material: Steel with Malleable Iron Roller

**Function:** Designed to mount on strut (metal framing) for

the support of pipe with longitudinal movement.

**Note:** When pipe line is insulated, total outside diameter of pipe and covering should be used to determine size of hanger; also see B3160 to B3165 on pages 157 thru 162.

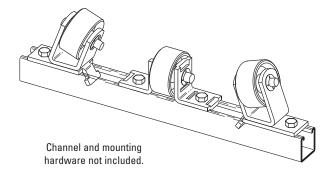
Finish: Electro-Galvanized

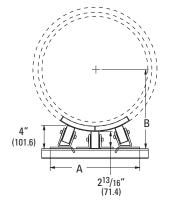
Order By: Part number, pipe size and finish

Design Load: 2000 Lbs. (8.89kN)

**Weight:** Approx. weight per 100 - 889.0 Lbs. (403.2kg) **Notes:** If using D.I. pipe refer to page 307 for sizing.

Not for continuous cycling applications.







#### Reference Chart - A Dimension in. (mm)

		Insulation Thickness										
Pipe Size	0" (0.0mm)	1" (25.4mm)	1 <sup>1</sup> /2" (38.1mm)	2" (50.8mm)	2 <sup>1</sup> /2" (63.5mm)	3" (76.2mm)	4" (101.6mm)					
16" (400)	15 <sup>3</sup> /16" (385.8)	15 <sup>5</sup> /8" (396.9)	15 <sup>7</sup> /8" (403.2)	16" (406.4)	16 <sup>1</sup> /4" (412.7)	16 <sup>1</sup> /2" (419.1)	17" (431.8)					
18" (450)	15 <sup>1</sup> /2" (393.7)	16" (406.4)	16 <sup>3</sup> /16" (411.2)	16 <sup>3</sup> /8" (415.9)	16 <sup>9</sup> /16" (420.7)	16 <sup>3</sup> /4" (425.4)	17 <sup>3</sup> /16" (436.6)					
20" (500)	16" (406.4)	16 <sup>3</sup> /8" (415.9)	16 <sup>9</sup> /16" (420.7)	16 <sup>7</sup> /8" (428.6)	16 <sup>15</sup> /16" (430.2)	17 <sup>3</sup> /16" (436.6)	17 <sup>1</sup> /2" (444.5)					
24" (600)	16 <sup>13</sup> /16" (427.0)	17 <sup>5</sup> /16" (439.7)	17 <sup>1</sup> /2" (444.5)	17 <sup>1</sup> /2" (444.5)	17 <sup>11</sup> /16" (449.3)	17 <sup>7</sup> /8" (454.0)	18 <sup>1</sup> /8" (460.4)					
30" (750)	17 <sup>13</sup> /16" (452.4)	181/4" (463.5)	18 <sup>3</sup> /8" (466.7)	18 <sup>9</sup> /16" (471.5)	18 <sup>7</sup> /8" (476.2)	18 <sup>7</sup> /8" (476.2)	19 <sup>1</sup> /4" (488.9)					

#### Reference Chart - B Dimension in. (mm)

	Insulation Thickness										
Pipe Size	0" (0.0mm)	1" (25.4mm)	1 <sup>1</sup> /2" (38.1mm)	2" (50.8mm)	2 <sup>1</sup> /2" (63.5mm)	3" (76.2mm)	4" (101.6mm)				
16" (400)	10 <sup>13</sup> /16" (274.6)	11 <sup>15</sup> /16" (303.2)	12 <sup>3</sup> /8" (314.3)	12 <sup>15</sup> /16" (328.6)	13 <sup>3</sup> /8" (339.7)	13 <sup>15</sup> /16"(354.0)	14 <sup>15</sup> /16"(379.4)				
18" (450)	11 <sup>7</sup> /8" (301.6)	12 <sup>15</sup> /16" (328.6)	13 <sup>7</sup> /16" (341.3)	13 <sup>15</sup> /16" (354.0)	14 <sup>7</sup> /16" (366.7)	14 <sup>15</sup> /16"(379.4)	15 <sup>15</sup> /16"(404.8)				
20" (500)	12 <sup>3</sup> /16" (325.4)	13 <sup>15</sup> /16" (354.0)	14 <sup>7</sup> /16" (366.7)	14 <sup>7</sup> /8" (377.8)	15 <sup>7</sup> /16" (392.1)	15 <sup>7</sup> /8" (403.2)	16 <sup>15</sup> /16"(430.2)				
24" (600)	14 <sup>13</sup> /16" (376.2)	15 <sup>7</sup> /8" (403.2)	16 <sup>3</sup> /8" (415.9)	16 <sup>7</sup> /8" (428.6)	17 <sup>3</sup> /8" (441.3)	17 <sup>7</sup> /8" (454.0)	18 <sup>7</sup> /8" (479.4)				
30" (750)	17 <sup>13</sup> /16" (452.4)	18 <sup>7</sup> /8" (476.2)	19 <sup>3</sup> /8" (492.1)	19 <sup>7</sup> /8" (504.8)	20 <sup>3</sup> /8" (517.5)	20 <sup>5</sup> /16" (531.8)	21 <sup>15</sup> /16"(557.2)				

#### **B3117SL Steel Roller Stand**

**Size Range:** 2" (50mm) thru 42" (1067mm) **Material:** Cast Iron Roller and Steel Base

(Non-metallic polyurethane rollers are available)

**Function:** Designed to support pipe where movement may occur due to thermal expansion. When used with insulated pipe, see B3160-B3165 pipe covering protection saddle charts for proper sizing on pages 157 thru 162.

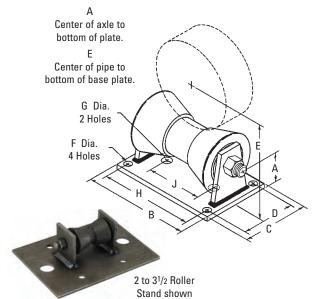
**Approvals:** Conforms to Federal Specification WW-H-171E & A-A-1192A, Type 45 and Manufacturers Standardization Society ANSI/MSS SP-69 & SP-58, Type 44.

Standard Finish: Plain, Available in Electro-Galvanized and

HDG finish or Stainless Steel material **Order By:** Part number and finish.

Notes: If using D.I. pipe refer to page 307 for sizing. Non-metallic rollers with stainless steel bases are available for most sizes (B3117SLNM-Pipe Size). Contact Eaton Engineering for more information.

Not for continuous cycling applications.



	Pipe	Size		Α		В		С		D	Е	
Part No.	in.	(mm)	in.	(mm)	in.	(mm)	in.	(mm)	in.	(mm)	in.	(mm)
	2"	(50)	1 <sup>3</sup> /4"	(44.4)	83/8"	(212.7)	6"	(152.4)	4"	(101.6)	3 <sup>11</sup> /16"	(93.7)
B3117SL-2 to 3 <sup>1</sup> / <sub>2</sub>	21/2"	(65)	13/4"	(44.4)	83/8"	(212.7)	6"	(152.4)	4"	(101.6)	3 <sup>15</sup> /16"	(100.0)
	3"	(80)	1 <sup>3</sup> /4"	(44.4)	83/8"	(212.7)	6"	(152.4)	4"	(101.6)	41/4"	(107.9)
	31/2"	(90)	13/4"	(44.4)	83/8"	(212.7)	6"	(152.4)	4"	(101.6)	41/2"	(114.3)
	4"	(100)	21/16"	(52.4)	97/8"	(250.8)	6"	(152.4)	41/4"	(107.9)	5"	(127.0)
B3117SL-4 to 6	5"	(125)	21/16"	(52.4)	97/8"	(250.8)	6"	(152.4)	41/4"	(107.9)	5 <sup>9</sup> /16"	(141.3)
	6"	(150)	21/16"	(52.4)	97/8"	(250.8)	6"	(152.4)	41/4"	(107.9)	61/16"	(154.0)
B3117SL-8 to 10	8"	(200)	3 <sup>7</sup> /16"	(87.3)	85/8"	(219.1)	8"	(203.2)	5"	(127.0)	8 <sup>13</sup> /16"	(223.8)
D31173L-0 to 10	10"	(250)	3 <sup>7</sup> /16"	(87.3)	85/8"	(219.1)	8"	(203.2)	5"	(127.0)	97/8"	(250.8)
B3117SL-12 to 14	12"	(300)	37/8"	(98.4)	10 <sup>15</sup> /16"	(277.8)	8"	(203.2)	6"	(152.4)	11 <sup>7</sup> /16"	(290.5)
D31173L-12 to 14	14"	(350)	37/8"	(98.4)	10 <sup>15</sup> /16"	(277.8)	8"	(203.2)	6"	(152.4)	12 <sup>1</sup> /16"	(306.4)
	16"	(400)	41/4"	(107.9)	12 <sup>3</sup> /8"	(314.3)	10"	(254.0)	6 <sup>1</sup> /2"	(165.1)	13 <sup>5</sup> /8"	(346.1)
B3117SL-16 to 20	18"	(450)	41/4"	(107.9)	12 <sup>3</sup> /8"	(314.3)	10"	(254.0)	61/2"	(165.1)	14 <sup>11</sup> /16"	(373.1)
	20"	(500)	41/4"	(107.9)	123/8"	(314.3)	10"	(254.0)	61/2"	(165.1)	15 <sup>11</sup> /16"	(398.5)
B3117SL-24	24"	(600)	43/8"	(111.1)	13 <sup>1</sup> /2"	(342.9)	103/4	(273.0)	6 <sup>1</sup> /2"	(165.1)	17 <sup>11</sup> /16"	(449.3)
B3117SL-30	30"	(750)	51/8"	(130.2)	17"	(431.8)	10 <sup>3</sup> /4'	(273.0)	8"	(203.2)	21 <sup>3</sup> /4"	(552.4)
B3117SL-36 to 42	36"	(900)	53/4"	(146.0)	20"	(508.0)	12"	(304.8)	9"	(203.2)	25 <sup>5</sup> /16"	(642.9)
551170L-30 to 42	42"	(1050)	5 <sup>3</sup> /4"	(146.0)	20"	(508.0)	12"	(304.8)	9"	(203.2)	28 <sup>5</sup> /16"	(719.1)

	Dia. F		Dia	Dia. G		Н		J		Design Load		Wt./100
Part No.	in.	(mm)	in.	(mm)	in.	(mm)	in.	(mm)	Lbs.	(kN)	Lbs.	(kg)
B3117SL-2 to 3 <sup>1</sup> / <sub>2</sub>	1/2"	(12.7)	1"	(25.4)	37/16"	(87.3)	63/8"	(161.9)	390	(1.73)	508	(230.4)
B3117SL-4 to 6	1/2"	(12.7)	1"	(25.4)	4 <sup>11</sup> /16"	(119.1)	77/8"	(200.0)	950	(4.22)	631	(286.2)
B3117SL-8 to 10	5/8"	(15.9)	1"	(25.4)	7"	(177.8)	4"	(101.6)	2100	(9.34)	1271	(576.5)
B3117SL-12 to 14	3/4"	(19.0)	1"	(25.4)	91/16"	(230.2)	5 <sup>3</sup> /4"	(146.0)	3075	(13.68)	1994	(904.5)
B3117SL-16 to 20	<sup>13</sup> /16"	(20.6)	1"	(25.4)	10 <sup>1</sup> /4"	(260.3)	63/4"	(171.4)	4980	(22.15)	3423	(1552.7)
B3117SL-24	13/16"	(20.6)	1"	(25.4)	11 <sup>3</sup> /8"	(288.9)	71/2"	(190.5)	6100	(27.13)	4710	(2136.4)
B3117SL-30	1 <sup>1</sup> /16"	(27.0)	1"	(25.4)	141/4"	(361.9)	10"	(254.0)	7500	(33.36)	7132	(3235.1)
B3117SL-36 to 42	1 <sup>3</sup> /16"	(30.2)	1"	(25.4)	17"	(431.8)	12"	(304.8)	12000	(53.37)	10386	(4711.1)

### **B3118SL Adjustable Roller Stand with Base Plate**

Size Range: 2" (50mm) thru 30" (750mm)

Material: Cast Iron Roller and Steel Base

(Non-metallic polyurethane rollers are available)

**Function:** Designed to support pipe where movement may occur due to thermal expansion. Set screws allow for vertical adjustment. When used with insulated pipe, see B3160-B3165 pipe covering protection saddle charts for proper sizing on pages 157 thru 162.

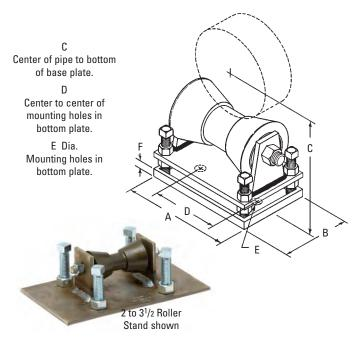
**Approvals:** Conforms to Federal Specification WW-H-171E & A-A-1192A, Type 47 and Manufacturers Standardization Society ANSI/MSS SP-69 & SP-58, Type 46.

**Finish:** Plain, Available in Electro-Galvanized and HDG finish or Stainless Steel material

Order by: Part number and finish.

Notes: If using D.I. pipe refer to page 307 for sizing. Non-metallic rollers with stainless steel bases are available for most sizes (B3118SLNM-Pipe Size). Contact Eaton

Engineering for more information. Not for continuous cycling applications.



	Pipe Size	Α	В	Minimum C I	Vlaximum	D
Part No.	in. (mm)	in. (mm)	in. (mm)	in. (mm)	in. (mm)	in. (mm)
	2" (50)	6 <sup>7</sup> /8" (174.6)	6" (152.4)	4 <sup>3</sup> / <sub>4</sub> " (120.6) 5	<sup>5</sup> /8" (142.9)	3 <sup>7</sup> /8" (98.4)
B3118SL-2 to 3 <sup>1</sup> / <sub>2</sub>	2 <sup>1</sup> /2" (65)	6 <sup>7</sup> /8" (174.6)	6" (152.4)	5" (127.0) 5	<sup>7</sup> /8" (142.9)	3 <sup>7</sup> /8" (98.4)
B31103L-2 to 3-/2	3" (80)	6 <sup>7</sup> /8" (174.6)	6" (152.4)	5 <sup>5</sup> /16" (134.9) 6 <sup>3</sup>	<sup>3</sup> /16" (157.2)	3 <sup>7</sup> /8" (98.4)
	31/2" (90)	6 <sup>7</sup> /8" (174.6)	6" (152.4)	5 <sup>9</sup> /16" (141.3) 6 <sup>7</sup>	//16" (163.5)	3 <sup>7</sup> /8" (98.4)
B3118SL-4 to 6	4" (100)	81/8" (206.4)	6" (152.4)	6 <sup>3</sup> /16" (157.2) 7 <sup>7</sup>	//16" (188.9)	5 <sup>1</sup> /8" (130.2)
	5" (125)	81/8" (206.4)	6" (152.4)	6 <sup>3</sup> /4" (171.4)	8" (203.2)	5 <sup>1</sup> /8" (130.2)
	6" (150)	81/8" (206.4)	6" (152.4)	7 <sup>1</sup> /4" (184.1) 8	<sup>1</sup> /2" (215.9)	5 <sup>1</sup> /8" (130.2)
B3118SL-8 to 10	8" (200)	10 <sup>5</sup> /8" (269.9)	8" (203.2)	10 <sup>1</sup> /8" (257.2) 11 <sup>1</sup>	11/16" (296.9)	7 <sup>3</sup> /8" (187.3)
D31103L-0 t0 10	10" (250)	10 <sup>5</sup> /8" (269.9)	8" (203.2)	11 <sup>3</sup> /16" (284.2) 12	23/4" (323.8)	7 <sup>3</sup> /8" (187.3)
B3118SL-12 to 14	12" (300)	13" (330.2)	8" (203.2)	12 <sup>3</sup> /4" (323.8) 14	11/8" (358.8)	91/2" (241.3)
D31103L-12 t0 14	14" (350)	13" (330.2)	8" (203.2)	13 <sup>3</sup> /8" (339.7) 14	<sup>13</sup> /8" (365.1)	91/2" (241.3)
	16" (400)	14 <sup>5</sup> /8" (371.5)	10" (254.0)	15 <sup>3</sup> /8" (390.5) 17	<sup>71</sup> /4" (438.1)	11 <sup>1</sup> /8" (282.6)
B3118SL-16 to 20	18" (450)	14 <sup>5</sup> /8" (371.5)	10" (254.0)	16 <sup>3</sup> /8" (415.9) 18	31/4" (463.5)	11 <sup>1</sup> /8" (282.6)
	20" (500)	14 <sup>5</sup> /8" (371.5)	10" (254.0)	17 <sup>3</sup> /8" (441.3) 19	)1/4" (488.9)	11 <sup>1</sup> /8" (282.6)
B3118SL-24	24" (600)	15 <sup>3</sup> /4" (400.0)	10" (254.0)	19 <sup>1</sup> /4" (488.9) 21	1/4" (539.7)	12 <sup>1</sup> /4" (311.1)
B3118SL-30	30" (750)	19 <sup>1</sup> /4" (488.9)	101/2" (266.7)	24 <sup>7</sup> /16" (620.7) 26 <sup>3</sup>	<sup>11</sup> /16" (677.9)	15 <sup>3</sup> /4" (400.0)

	E			F	Desig	n Load	Approx.	Wt./100
Part No.	in.	(mm)	in.	(mm)	Lbs.	(kN)	Lbs.	(kg)
B3118SL-2 to 3 <sup>1</sup> / <sub>2</sub>	1"	(25.4)	1"	(25.4)	390	(1.73)	1100	(498.9)
B3118SL-4 to 6	1"	(25.4)	1"	(25.4)	950	(4.22)	1310	(594.2)
B3118SL-8 to 10	1"	(25.4)	11/8"	(28.6)	2100	(9.34)	2725	(1236.0)
B3118SL-12 to 14	1"	(25.4)	11/8"	(28.6)	3075	(13.68)	3612	(1638.4)
B3118SL-16 to 20	1"	(25.4)	11/4"	(31.7)	4980	(22.15)	6384	(2895.8)
B3118SL-24	1"	(25.4)	13/8"	(34.9)	6100	(27.13)	8437	(3827.0)
B3118SL-30	1"	(25.4)	13/8"	(34.9)	7500	(33.36)	12528	(5682.7)

#### **B3119SL Roller with Steel Base Plate**

Size Range: — 2" (50mm) thru 30" (750mm) pipe

Material: — Steel with Cast Iron Roller

(Non-metallic polyurethane rollers are available)

**Function:** — Designed for the support of pipe with longitudinal movement.

**Note:** — When pipe line is insulated, total outside diameter of pipe and covering should be used to determine size of hanger; also see B3160 to B3165 on pages 157 thru 162.

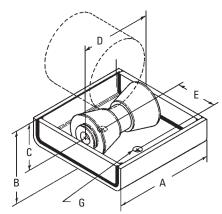
**Approvals:** Conforms to Federal Specification WW-H-171E & A-A-1192A, Type 46 and Manufacturers Standardization Society ANSI/MSS SP-69 & SP-58, Type 45.

**Finish:** — Plain. Contact customer service for alternative finishes and materials.

Order By: Part number, pipe size and finish

Notes: If using D.I. pipe refer to page 307 for sizing. Non-metallic rollers with stainless steel bases are available for most sizes (B3119SLNM-Pipe Size). Contact Eaton Engineering for more information.

Not for continuous cycling applications.



B Center of pipe to bottom of plate.

C

Center of pipe to center of roller.

D Length of Roller

F

Center to center of mounting holes in bottom plate.

Roller Travel

G Dia.

1 hole for sizes 2 thru 6 2 holes for sizes 8 thru 30

Part No.	Pipe Size in. (mm)	Structural Channel Size	A in. (mm)	B in. (mm)	C in. (mm)	<b>D</b> in. (mm)
B3119SL-2 to 3 <sup>1</sup> /2	2" (50)	24.54	4 <sup>3</sup> /4" (120.6)	3 <sup>1</sup> /16" (77.8)	1 <sup>15</sup> /16" (49.2)	2 <sup>3</sup> /4" (69.8)
	21/2" (65)		4 <sup>3</sup> /4" (120.6)	3 <sup>5</sup> /16" (84.1)	2 <sup>3</sup> /16" (55.6)	2 <sup>3</sup> /4" (69.8)
	3" (80)	C4 x 5.4	4 <sup>3</sup> /4" (120.6)	3 <sup>5</sup> /8" (92.1)	2 <sup>1</sup> /2" (63.5)	2 <sup>3</sup> /4" (69.8)
	31/2" (90)		4 <sup>3</sup> /4" (120.6)	3 <sup>7</sup> /8" (98.4)	2 <sup>3</sup> /4" (69.8)	2 <sup>3</sup> /4" (69.8)
	4" (100)		5 <sup>3</sup> /4" (146.0)	4 <sup>1</sup> /8" (104.8)	2 <sup>15</sup> /16" (74.6)	3 <sup>3</sup> /4" (95.2)
B3119SL-4 to 6	5" (125)	C5 x 6.7	5 <sup>3</sup> /4" (146.0)	4 <sup>11</sup> /16" (119.1)	31/2" (88.9)	3 <sup>3</sup> /4" (95.2)
	6" (150)		5 <sup>3</sup> /4" (146.0)	5 <sup>3</sup> /16" (131.8)	4" (101.6)	3 <sup>3</sup> /4" (95.2)
B3119SL-8 to 10	8" (200)	C6 x 8.2	8" (203.2)	7 <sup>3</sup> /16" (182.6)	5 <sup>3</sup> /8" (136.5)	6" (152.4)
D31133L-0 t0 10	10" (250)	00 X 0.2	8" (203.2)	81/4" (209.5)	6 <sup>7</sup> /16" (163.5)	6" (152.4)
B3119SL-12 to 14	12" (300)	C8 x 11.5	10" (254.0)	9 <sup>13</sup> /16" (249.2)	7 <sup>9</sup> /16" (192.1)	8" (203.2)
D01130E 12 t0 14	14" (350)	00 X 11.3	10" (254.0)	10 <sup>7</sup> /16" (265.1)	8 <sup>3</sup> /16" (208.0)	8" (203.2)
	16" (400)		11" (279.4)	11 <sup>7</sup> /8" (301.6)	93/8" (238.1)	9" (228.6)
B3119SL-16 to 20	18" (450)	C8 x 11.5	11" (279.4)	12 <sup>15</sup> /16" (328.6)	10 <sup>7</sup> /16" (265.1)	9" (228.6)
	20" (500)		11" (279.4)	13 <sup>15</sup> /16" (354.0)	11 <sup>7</sup> /16" (290.5)	9" (228.6)
B3119SL-24	24" (600)	C8 x 11.5	12" (304.8)	15 <sup>13</sup> /16" (401.6)	13 <sup>5</sup> /16" (338.1)	10" (254.0)
B3119SL-30	30" (750)	C10 x 15.3	14 <sup>1</sup> /2" (368.3)	19 <sup>5</sup> /8" (498.5)	16 <sup>5</sup> /8" (422.3)	12 <sup>1</sup> /2" (317.5)

	E			F		. <b>G</b>	Desig	n Load	Approx	Wt./100
Part No.	in.	(mm)	in.	(mm)	in.	(mm)	Lbs.	(kN)	Lbs.	(kg)
B3119SL-2 to 3 <sup>1</sup> /2	-	-	1 <sup>3</sup> /4"	(44.4)	<sup>9</sup> /16"	(14.3)	390	(1.73)	314	(142.3)
B3119SL-4 to 6	-	-	21/2"	(63.5)	11/16"	(17.5)	950	(4.22)	489	(225.9)
B3119SL-8 to 10	3"	(76.2)	21/2"	(63.5)	13/16"	(20.6)	2100	(9.34)	950	(430.9)
B3119SL-12 to 14	4"	(101.6)	35/8"	(92.1)	13/16"	(20.6)	3075	(13.68)	1741	(789.7)
B3119SL-16 to 20	4"	(101.6)	31/8"	(79.4)	13/16"	(20.6)	4980	(22.15)	2018	(915.3)
B3119SL-24	4"	(101.6)	31/8"	(79.4)	13/16"	(20.6)	6100	(27.13)	2175	(986.6)
B3119SL-30	6"	(152.4)	41/8"	(104.8)	13/16"	(20.6)	7500	(33.36)	3510	(1592.1)





### **B3264 - Spring Cushion Hanger**

Size Range: 2" (50mm) thru 30" (750mm) pipe

Material: Steel

**Function:** Designed for use with B3114 as a cushion spring for a piping system where vertical movement does not exceed

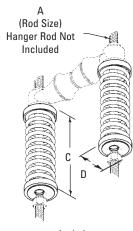
1<sup>1</sup>/4" (31.7mm).

**Approvals:** Conforms to Federal Specification WW-H-171E & A-A-1192A, Type 50 and Manufacturers Standardization Society

ANSI/MSS SP-69 & SP-58, Type 49.

Order By: Part number





Includes: 2 Springs 4 Cup Washers

	Rod Size A		Height C	1	D		eflection pring	Maximun 1" (25. Deflection		Approx. Wt./100 Pair		
Part No.		in.	(mm)	in.	(mm)	Lbs./In.	(kg/mm)	Lbs.	(kN)	Lbs.	(kg)	
B3264-1	3/8"-16	3"	(76.2)	1 <sup>11</sup> /16"	(42.8)	30	(0.5)	78	(.34)	100	(45.3)	
B3264-5	<sup>3</sup> /4"-10	4 <sup>5</sup> /8"	(117.5)	2 <sup>5</sup> /16"	(58.7)	707	(12.6)	1500	(6.67)	400	(181.4)	
B3264-6	1"-8	47/8"	(123.8)	31/4"	(82.5)	1600	(28.6)	3200	(14.23)	700	(317.5)	

## **B3114R Long Pattern Pipe Roller Only**

Size Range: 2" (50mm) thru 30" (750mm) pipe

Material: Cast Iron

(Non-metallic polyurethane rollers are available)

Function: Designed for supporting pipe runs with longitudinal

movement. Use with steel axle rod.

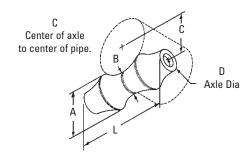
Finish: Plain

Order By: Part number and finish.

**Notes:** If using D.I. pipe refer to page 307 for sizing.

Non-metallic roller with stainless steel axle sleeve are available for most sizes (BFP3114R-Pipe Size). Contact Eaton Engineering

for more information.





	Pipe	Size	ı	1		В	(	;	Axle l	Dia. D		L	Approx	. Wt./100
Part No.	in.	(mm)	in.	(mm)	in.	(mm)	in.	(mm)	in.	(mm)	in.	(mm)	Lbs.	(kg)
B3114R-2	2"	(50)	1 <sup>1</sup> /16"	(27.0)	3/4"	(19.0)	1 <sup>9</sup> /16"	(39.7)	3/8"	(9.5)	2 <sup>5</sup> /8"	(66.7)	29	(13.1)
B3114R-2 <sup>1</sup> /2	21/2"	(65)	11/4"	(31.7)	7/8"	(22.2)	1 <sup>7</sup> /8"	(47.6)	1/2"	(12.7)	31/8"	(79.4)	47	(21.3)
B3114R-3	3"	(80)	1 <sup>3</sup> /8"	(34.9)	7/8"	(22.2)	2 <sup>3</sup> /16"	(55.6)	1/2"	(12.7)	33/4"	(95.2)	62	(28.1)
B3114R-3 <sup>1</sup> /2	31/2"	(90)	11/2"	(38.1)	1"	(25.4)	2 <sup>1</sup> /2"	(63.5)	1/2"	(12.7)	41/4"	(107.9)	71	(32.2)
B3114R-4	4"	(100)	1 <sup>19</sup> /32"	(40.5)	1"	(25.4)	23/4"	(69.8)	1/2"	(12.7)	43/4"	(120.6)	96	(43.5)
B3114R-5	5"	(125)	1 <sup>7</sup> /8"	(47.6)	11/8"	(28.6)	3 <sup>3</sup> /8"	(85.7)	5/8"	(15.9)	5 <sup>13</sup> /16"	(147.6)	131	(59.4)
B3114R-6	6"	(150)	21/8"	(54.0)	11/4"	(31.7)	3 <sup>15</sup> /16"	(100.0)	3/4"	(19.0)	67/8"	(174.6)	207	(93.9)
B3114R-8	8"	(200)	2 <sup>5</sup> /8"	(66.7)	11/2"	(38.1)	5 <sup>1</sup> /16"	(128.6)	7/8"	(22.2)	87/8"	(225.4)	323	(146.5)
B3114R-10	10"	(250)	3 <sup>3</sup> /16"	(81.0)	13/4"	(44.4)	61/4"	(158.7)	7/8"	(22.2)	11"	(279.4)	482	(218.6)
B3114R-12	12"	(300)	3 <sup>3</sup> /4"	(95.2)	2"	(50.8)	73/8"	(187.3)	1"	(25.4)	13"	(330.2)	854	(387.4)
B3114R-14	14"	(350)	43/8"	(111.1)	21/2"	(63.5)	81/4"	(209.5)	11/8"	(28.6)	14 <sup>1</sup> /4"	(361.9)	1150	(521.6)
B3114R-16	16"	(400)	4 <sup>5</sup> /8"	(117.5)	21/2"	(63.5)	91/4"	(234.9)	11/4"	(31.7)	16 <sup>1</sup> /4"	(412.7)	1200	(544.3)
B3114R-18	18"	(450)	51/8"	(130.2)	23/4"	(69.8)	10 <sup>3</sup> /8"	(263.5)	11/4"	(31.7)	18 <sup>1</sup> /4"	(463.5)	1550	(703.1)
B3114R-20	20"	(500)	5 <sup>5</sup> /8"	(142.9)	3"	(76.2)	11 <sup>1</sup> /2"	(292.1)	13/8"	(34.9)	201/4"	(514.3)	2080	(943.5)
B3114R-24	24"	(600)	63/4"	(171.4)	3 <sup>5</sup> /8"	(92.1)	13 <sup>13</sup> /16"	(350.8)	11/2"	(38.1)	241/4"	(615.9)	3300	(1496.9)
B3114R-30	30"	(750)	81/2"	(215.9)	41/2"	(114.3)	171/4"	(438.1)	13/4"	(44.4)	301/4"	(768.3)	6200	(2812.3)

### **B3117R - Short Pattern Pipe Roller Only**

Size Range: 2" (50mm) thru 42" (1050mm) pipe

Material: Cast Iron

(Non-metallic polyurethane rollers are available)

Function: Designed for supporting pipe runs with longitudinal

movement. Use with steel axle rod.

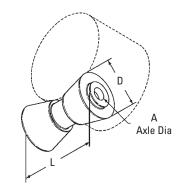
Finish: Plain

Order By: Part number and finish.

Notes: If using D.I. pipe refer to page 307 for sizing.

Non-metallic roller with stainless steel axle sleeve are available for most sizes (BFP3117R-Pipe Size). Contact Eaton Engineering

for more information.





	Pipe Size		Axle Dia. A		1	D		L	Approx.	Wt./100
Part No.	in.	(mm)	in.	(mm)	in.	(mm)	in.	(mm)	Lbs.	(kg)
B3117R-2 to 3 <sup>1</sup> /2	2" to 3 <sup>1</sup> /2"	(50 to 90)	1/2"	(12.7)	1 <sup>7</sup> /8"	(47.6)	23/4"	(69.8)	70	(31.7)
B3117R-4 to 6	4" to 6"	(100 to 150)	1/2"	(12.7)	21/16"	(52.4)	3 <sup>3</sup> /4"	(95.2)	114	(51.7)
B3117R-8 to 10	8", 10"	(200 to 250)	3/4"	(19.0)	31/4"	(82.5)	6"	(152.4)	329	(149.2)
B3117R-12 to 14	12", 14"	(300 to 350)	7/8"	(22.2)	4"	(101.6)	8"	(203.2)	600	(272.1)
B3117R-16 to 20	16" to 20"	(400 to 500)	11/8"	(28.6)	4 <sup>1</sup> /2"	(114.3)	9"	(228.6)	781	(354.2)
B3117R-24	24"	(600)	11/4"	(31.7)	4 <sup>7</sup> /16"	(112.7)	10"	(254.0)	842	(381.9)
B3117R-30	30"	(750)	13/4"	(44.4)	51/2"	(139.7)	121/2"	(317.5)	1385	(628.2)
B3117R-36 to 42	36" to 42"	(900 to 1050)	2"	(50.8)	6"	(152.4)	14 <sup>7</sup> /8"	(377.8)	1585	(718.9)