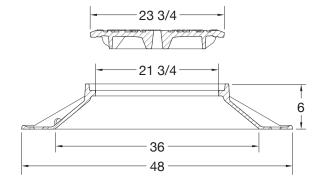
#### **MDC Frame and Cover**

### GENERAL FOUNDRIES





PRODUCT NO.	MARKING	COVER
MDCDS	Sewer	Solid
MDCSS	Storm Drain	Solid
MDCDV	Sewer	1 Vent Hole
MDCSV	Storm Drain	1 Vent Hole

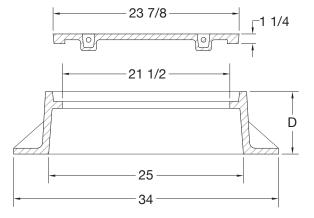
- Dimensions are approximate & in inches
- Gray Iron, Class 30B
- Conforms to ASTM A48 / A48M-03 specifications
  - \* Please specify if required in Class 35B or Ductile Iron



#### Manhole Frame and Cover







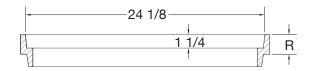
#### NOTES:

- Dimensions are approximate & in inches
- Gray Iron, Class 30B
- Conforms to ASTM A48 / A48M-03 specifications
  - \* Please specify if required in Class 35B or Ductile Iron

	FRAME HEIGHT
PRODUCT NO.	D
W2461	6
W2481	8

#### **Manhole Riser**





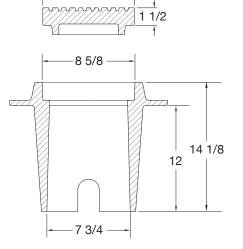
- Dimensions are approximate & in inches
- Gray Iron, Class 30B
- Conforms to ASTM A48 / A48M-03 specifications
  - \* Please specify if required in Class 35B or Ductile Iron

PRODUCT NO.	RAISE
W2415	1-1/2
W2420	2
W2430	3

#### #2 Valve Box

## <u>GENERAL</u> OUNDRIES F





-8 1/2-

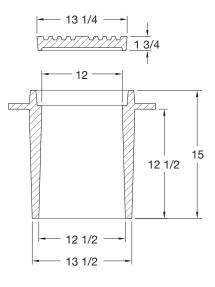
#### NOTES:

- Dimensions are approximate & in inches
- Gray Iron, Class 30B
- Conforms to ASTM A48 / A48M-03 specifications
  - \* Please specify if required in Class 35B or Ductile Iron

PRODUCT NO.	
10814	

#### #3 Valve Box





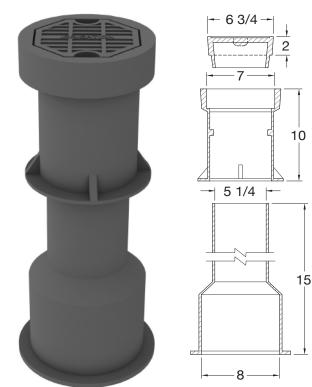
PRODUCT NO.
11315





- Dimensions are approximate & in inches
- Gray Iron, Class 30B
- Conforms to ASTM A48 / A48M-03 specifications
  - \* Please specify if required in Class 35B or Ductile Iron

**Irrigation Valve Box** 

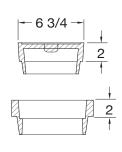


Complete

 $\begin{vmatrix} -6 \ 3/4 \ - \end{vmatrix} = \frac{\sqrt{3/4}}{\sqrt{3/4}}$ 

Special Lid with 1" Riser

Standard Lid with 2" Riser



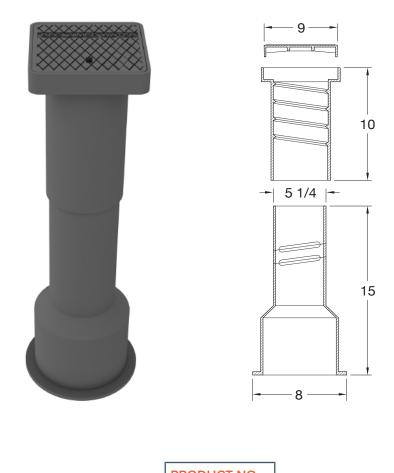
PRODUCT NO.	DESCRIPTION
30466	Complete Valve Box
30410	Special Lid with 1" Riser
30420	Standard Lid with 2" Riser

- Dimensions are approximate & in inches
- Gray Iron, Class 30B
- Conforms to ASTM A48 / A48M-03 specifications \* Please specify if required in Class 35B or Ductile Iron



#### Reclaimed Water Valve Box

### <u>GENERAL</u> FOUNDRIES




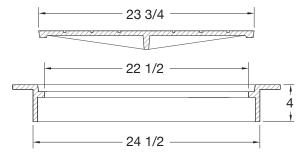
# **PRODUCT NO.** 30469

- Dimensions are approximate & in inches
- Gray Iron, Class 30B
- Conforms to ASTM A48 / A48M-03 specifications
- \* Please specify if required in Class 35B or Ductile Iron



Sidewalk Manhole Frame and Cover





PRODUCT NO.
12344


- Dimensions are approximate & in inches
- Gray Iron, Class 30B
- Conforms to ASTM A48 / A48M-03 specifications \* Please specify if required in Class 35B or Ductile Iron
- Cover is also available without vent holes

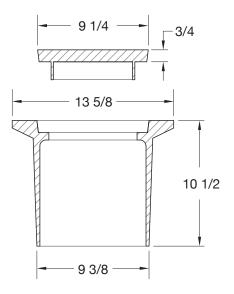


City of Louisville, Kentucky

#### Standard #2 Valve Box

## <u>GENERAL</u> FOUNDRIES





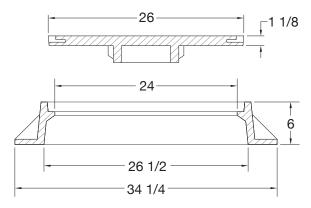
PRODUCT NO.
10910

- Dimensions are approximate & in inches
- Gray Iron, Class 30B
- Conforms to ASTM A48 / A48M-03 specifications
  - \* Please specify if required in Class 35B or Ductile Iron



#### Manhole Frame and Cover





#### NOTES:

- Dimensions are approximate & in inches
- Gray Iron, Class 30B
- Conforms to ASTM A48 / A48M-03 specifications \* Please specify if required in Class 35B or Ductile Iron

PRODUCT NO.
12661

26

24

26 1/2 -34 1/4 -

### Manhole Frame and Grate

1 1/8

6



- Dimensions are approximate & in inches
- Gray Iron, Class 30B
- Conforms to ASTM A48 / A48M-03 specifications
  - \* Please specify if required in Class 35B or Ductile Iron

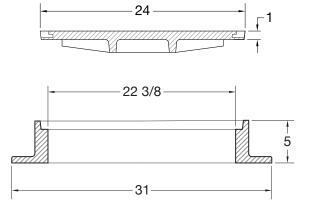
PRODUCT NO.
12666



#### Manhole Frame and Cover

### <u>GENERAL</u> FOUNDRIES





PRODUCT NO.

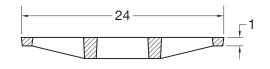
12451

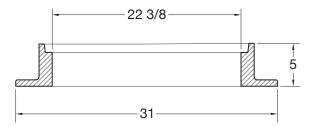
#### NOTES:

- Dimensions are approximate & in inches
- Gray Iron, Class 30B
- Conforms to ASTM A48 / A48-03 specifications
  - \* Please specify if required in Class 35B or Ductile Iron - Markings: Drain, Sewer
  - \* Custom markings / logos available upon request

#### Manhole Frame and Grate







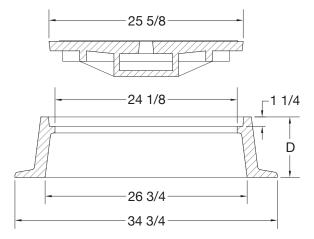
PRODUCT NO.
12452

- Dimensions are approximate & in inches
- Gray Iron, Class 30B
- Conforms to ASTM A48 / A48-03 specifications
  - \* Please specify if required in Class 35B or Ductile Iron



### A2 Manhole Frame and Cover





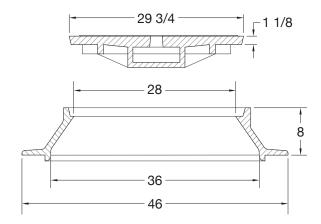
#### NOTES:

- Dimensions are approximate & in inches
- Gray Iron, Class 35B
- Conforms to ASTM A48 / A48M-03 specifications
- Markings: Boston Drain, Boston Sewer
- \* Custom markings / logos available upon request
- 8" high frame also available with locks (please specify)

	HEIGHT
PRODUCT NO.	D
BS4A2	4
BS8A2	8

#### **B5** Manhole Frame and Cover





PRODUCT NO.


**BS8B5** 

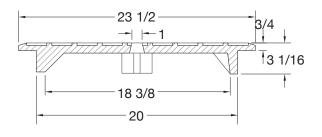
- Dimensions are approximate & in inches
- Gray Iron, Class 35B
- Conforms to ASTM A48 / A48M-03 specifications
- Markings: Boston Drain, Boston Sewer
- \* Custom markings / logos available upon request
- Frame also available with locks (please specify)



#### **Bradley Head Manhole Cover**

GENERAL FOUNDRIES






#### NOTES:

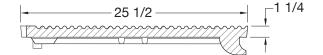
- Dimensions are approximate & in inches

- Gray Iron, Class 35B
- Conforms to ASTM A48 / A48M-03 specifications

PRODUCT NO.	
BSBRD	

#### A3 Sidewalk Manhole Cover




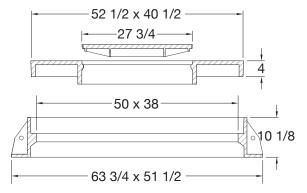


- Dimensions are approximate & in inches
- Gray Iron, Class 35B
- Conforms to ASTM A48 / A48M-03 specifications

PRODUCT NO.
BSA3C

"G" Manhole Frame and Cover





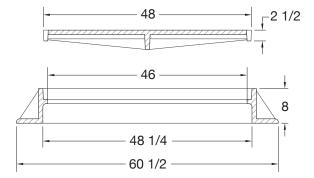
#### NOTES:

- Dimensions are approximate & in inches
- Gray Iron, Class 35B
- Conforms to ASTM A48 / A48M-03 specifications

PRODUCT NO.
BSGMH

#### 48" Manhole Frame and Cover






- Dimensions are approximate & in inches
- Gray Iron, Class 35B
- Conforms to ASTM A48 / A48M-03 specifications

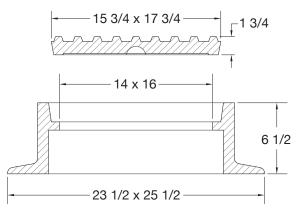
PRODUCT NO.
BSM48



#### 16" X 18" Frame and Cover (Old Design)







#### NOTES:

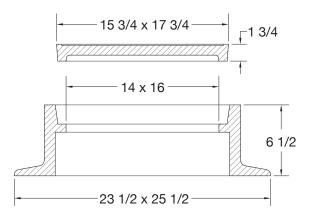
- Dimensions are approximate & in inches

- Gray Iron, Class 35B
- Conforms to ASTM A48 / A48M-03 specifications

PRODUCT NO.
BS68O

#### 16" X 18" Frame and Cover (New Design)






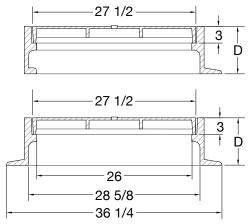
- Dimensions are approximate & in inches
- Gray Iron, Class 35B
- Conforms to ASTM A48 / A48M-03 specifications

PRODUCT NO.
BS68N

"E" Frame and Cover with 3FL Frame

### GENERAL FOUNDRIES






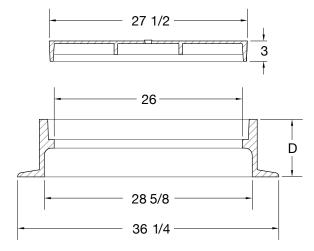
#### NOTES:

- Dimensions are approximate & in inches
- Gray Iron, Class 35B
- Conforms to ASTM A48 / A48M-03 specifications

	FRAME HEIGHT	
PRODUCT NO.	D	FRAME
BSEC4-3	4	3 Flange
BSEC8-3	8	3 Flange

### "E" Frame and Cover with 4FL Frame





- Dimensions are approximate & in inches
- Gray Iron, Class 35B
- Conforms to ASTM A48 / A48M-03 specifications

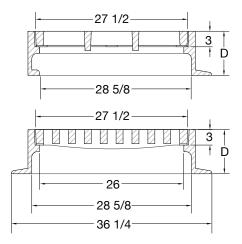
	FRAME HEIGHT	
PRODUCT NO.	D	FRAME
BSEC4-3	4	4 Flange
BSEC8-3	8	4 Flange



#### "E" Catch Basin with 3 FL Frame




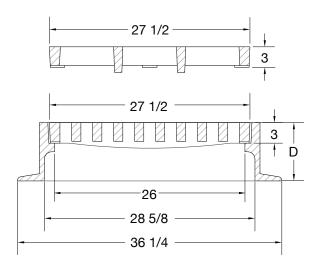




NOTES:  FRAME    - Dimensions are approximate & in inches  HEIGHT			
- Gray Iron, Class 35B	PRODUCT NO.	D	FRAME
- Conforms to ASTM A48 / A48M-03 specifications	BSEG4-3	4	3 Flange
	BSEG8-4	8	3 Flange

#### "E" Catch Basin with 4FL Frame



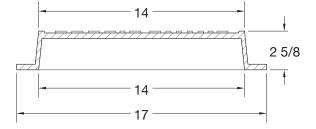


- Dimensions are approximate & in inches
- Gray Iron, Class 35B
- Conforms to ASTM A48 / A48M-03 specifications

	FRAME HEIGHT	
PRODUCT NO.	D	FRAME
BSEG4-3	4	4 Flange
BSEG8-4	8	4 Flange

**Catch Basin Signs** 

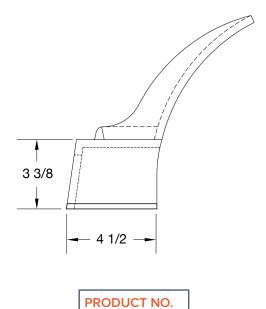




PRODUCT NO.	MARKING
BSSBH	DRAINS TO BOSTON HARBOUR
BSSCR	DRAINS TO CHARLES RIVER
BSSNR	DRAINS TO NEPONSET RIVER
BSSAB	DRAINS TO ALEWIFE BROOK

- Dimensions are approximate & in inches
- Gray Iron, Class 35B
- Conforms to ASTM A48 / A48M-03 specifications






**BSHOE** 

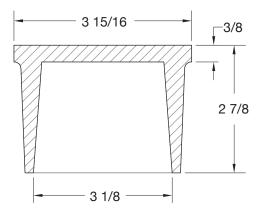
#### NOTES:

- Dimensions are approximate & in inches

- Gray Iron, Class 35B
- Conforms to ASTM A48 / A48M-03 specifications

#### Main Tube Cap





### PRODUCT NO. BSCAP



NOTES:

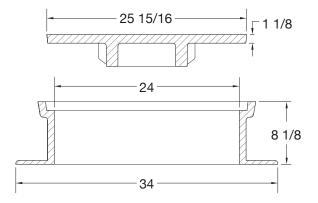
- Gray Iron, Class 35B

- Dimensions are approximate & in inches

- Conforms to ASTM A48 / A48M-03 specifications

**Manhole Frame and Cover** 





PRODUCT NO.
FM268

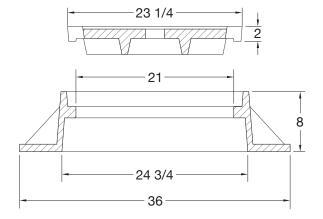
- Dimensions are approximate & in inches
- Gray Iron, Class 30B
- Conforms to ASTM A48 / A48M-03 specifications
- \* Please specify if required in Class 35B or Ductile Iron - Markings: Drain, Sewer
  - \* Custom markings / logos available upon request



#### Manhole Frame and Cover

GENERAL FOUNDRIES



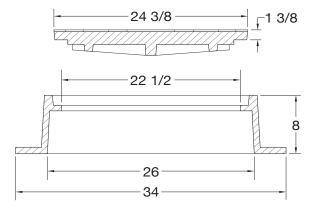


PRODUCT NO.	
LOWMH	

- Dimensions are approximate & in inches
- Gray Iron, Class 30B
- Conforms to ASTM A48 / A48M-03 specifications
- \* Please specify if required in Class 35B or Ductile Iron - Markings: Drain, Sewer
  - \* Custom markings / logos available upon request

Manhole Frame and Cover





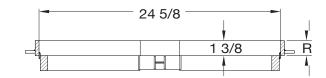
#### NOTES:

- Dimensions are approximate & in inches
- Gray Iron, Class 30B
- Conforms to ASTM A48 / A48M-03 specifications
- \* Please specify if required in Class 35B or Ductile Iron - Markings: Plain, Drain, Electric, Sewer, Water
- \* Custom markings / logos available upon request
- Gasketed covers are also available
- Watertight assembly is also available



**Manhole Riser** 





- Dimensions are approximate & in inches
- Gray Iron, Class 30B
- Conforms to ASTM A48 / A48M-03 specifications
  - \* Please specify if required in Class 35B or Ductile Iron

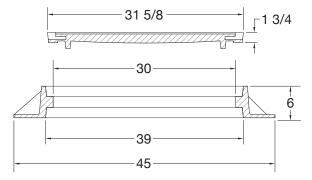
PRODUCT NO.
NWR10
NWR15



#### Manhole Frame and Cover

### GENERAL FOUNDRIES





PRODUCT NO.

WARMH

#### NOTES:

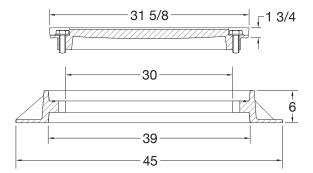
- Dimensions are approximate & in inches
- Gray Iron, Class 30B
- Conforms to ASTM A48 / A48M-03 specifications
  - \* Please specify if required in Class 35B or Ductile Iron

#### **Manhole Frame and Cover**

Watertight



- Dimensions are approximate & in inches
- Gray Iron, Class 30B
- Conforms to ASTM A48 / A48M-03 specifications
  - \* Please specify if required in Class 35B or Ductile Iron



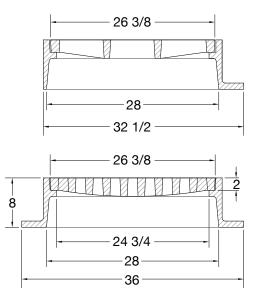
PRODUCT NO.
WARWT



"D" Catch Basin Frame and Grate



### <u>GENERAL</u> FOUNDRIES



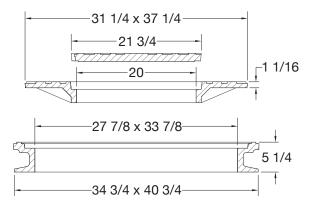
PRODUCT NO.
MADCB

- Dimensions are approximate & in inches
- Gray Iron, Class 30B
- Conforms to ASTM A48 / A48M-03 specifications
  - \* Please specify if required in Class 35B or Ductile Iron



#### Manhole Frame and Cover





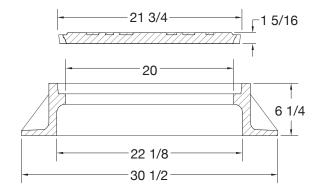
#### NOTES:

- Dimensions are approximate & in inches
- Gray Iron, Class 30B
- Conforms to ASTM A48 / A48M-03 specifications
- \* Please specify if required in Class 35B or Ductile Iron Markings: as per specifications
  - \* Custom markings / logos available upon request



#### Manhole Frame and Cover





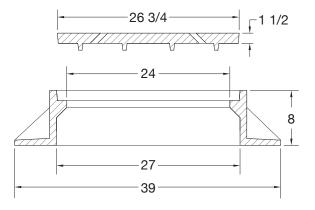
- Dimensions are approximate & in inches
- Gray Iron, Class 30B
- Conforms to ASTM A48 / A48M-03 specifications \* Please specify if required in Class 35B or Ductile Iron
- Please specify if required in Class 35B or Ductile Iro
  Markings: as per specifications
  - \* Custom markings / logos available upon request

$\frown$
5
1

PRODUCT NO.
SL329

27" X 8" Manhole Frame and Cover





PRODUCT NO.
12781


- Dimensions are approximate & in inches
- Gray Iron, Class 35B
- Conforms to ASTM A48 / A48M-03 specifications
- Specification: conforms to NYCDEP STD. DWG. SE39



### 27" X 8" Manhole Riser

## GENERAL FOUNDRIES





RAISE

PRODUCT NO.	R
12720	2
12730	3
12740	4

NOTES:

- Dimensions are approximate & in inches

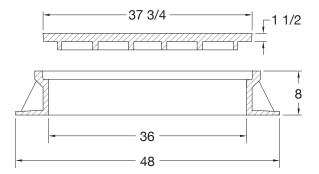
- Gray Iron, Class 35B

- Conforms to ASTM A48 / A48M-03 specifications



36" X 8" Access Manhole Frame and Cover





PRODUCT NO.	
13685	

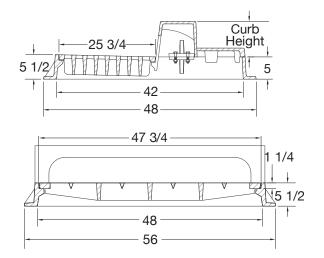
- Dimensions are approximate & in inches
- Gray Iron, Class 35B
- Conforms to ASTM A48 / A48M-03 specifications
- Specifications: conforms to NYCDEP STD. DWG. SE39



#### Type 1 Curb Inlet With Back Plate

### GENERAL FOUNDRIES





PRODUCT NO.	CURB HEIGHT
22594-6R	6
22594-8R	8

NOTES:

- Dimensions are approximate & in inches
- Gray Iron, Class 35B
- Conforms to ASTM A48 / A48M-03 specifications

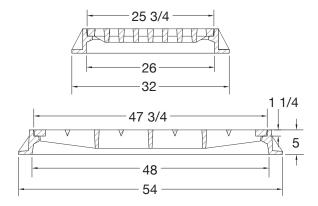
- Specifications: frame conforms to NYCDEP STD. DWG. SE57, grate and back plate conform to NYCDEP STD.DWG. SE59.



### <u>GENERAL</u> FOUNDRIES

Type 2 Flush Inlet



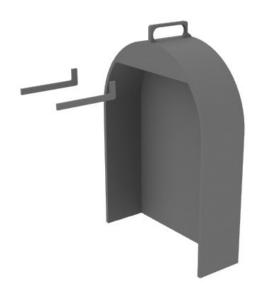


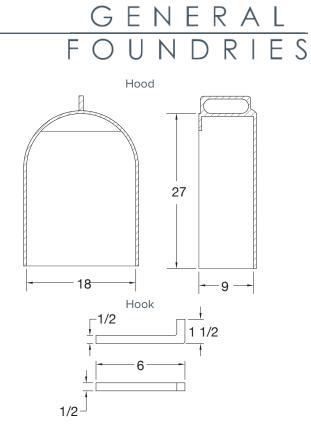
PRODUCT NO.
23407

- Dimensions are approximate & in inches
- Gray Iron, Class 35B
- Conforms to ASTM A48 / A48M-03 specifications
- Specifications: frame conforms to NYCDEP STD. DWG. SE58, grate and back plate conform to NYCDEP STD. DWG. SE59.



#### Catch Basin Hood, Hooks





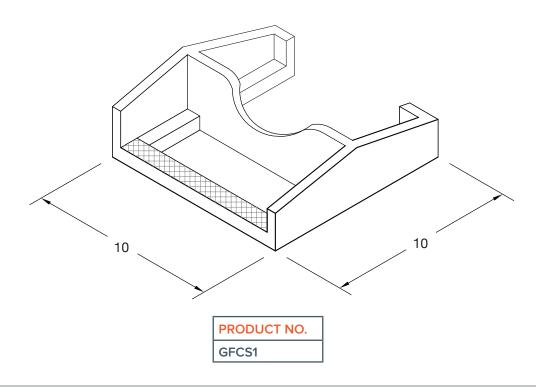
PRODUCT NO.	DESCRIPTION
22564	Catch Basin Hood
22565	Hook

NOTES:

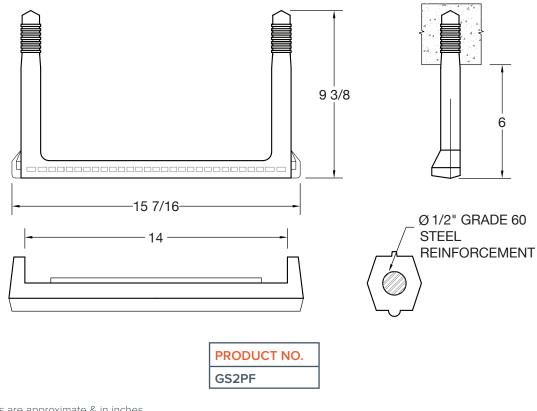
- Dimensions are approximate & in inches
- Gray Iron, Class 35B
- Conforms to ASTM A48 / A48M-03 specifications
- Specifications: frame conforms to NYCDEP STD. DWG. SE60.

Ģ

**Cast Iron Manhole Step** 



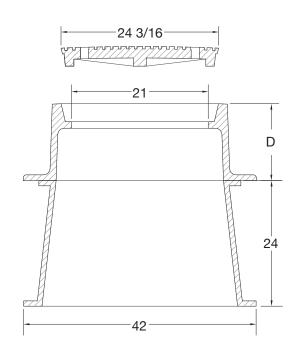
#### Plastic Manhole Step



### NOTES:

- Dimensions are approximate & in inches

#### Mainline Valve Box



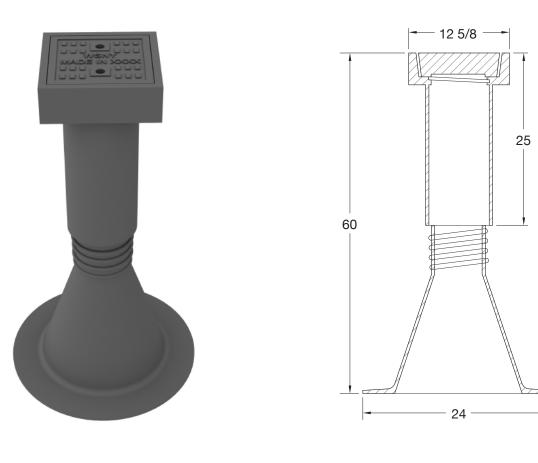
<u>GENERAL</u> FOUNDRIES

	FRAME HEIGHT
PRODUCT NO.	D
34400	6
34403	12

- Dimensions are approximate & in inches
- Gray Iron, Class 35B
- Conforms to ASTM A48 / A48M-03 specifications
- Specifications: frame and cover conform to NYCDEP STD. DWG. 13547-B-Z, skirt conforms to NYCDEP STD. DWG. 10240-A-Z.



**Hydrant Valve Box** 



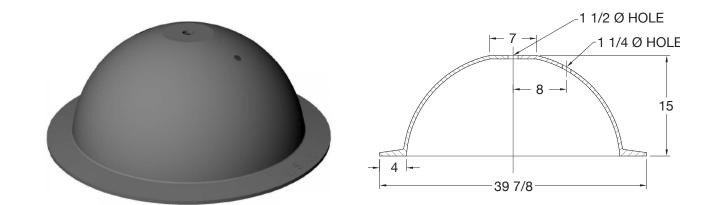
PRODUCT NO.	
34425	

- Dimensions are approximate & in inches
- Gray Iron, Class 35B
- Conforms to ASTM A48 / A48M-03 specifications
- Specifications: Conforms to NYCDEP STD. DWG. 10241-A-Z



#### **Hydrant Drain Base**





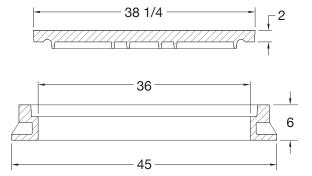
PRODUCT NO.
34435

- Dimensions are approximate & in inches
- Gray Iron, Class 35B
- Conforms to ASTM A48 / A48M-03 specifications
- Specifications: Conforms to NYCDEP STD. DWG. 22809-Z.



38" X 6" Access Manhole Frame and Cover





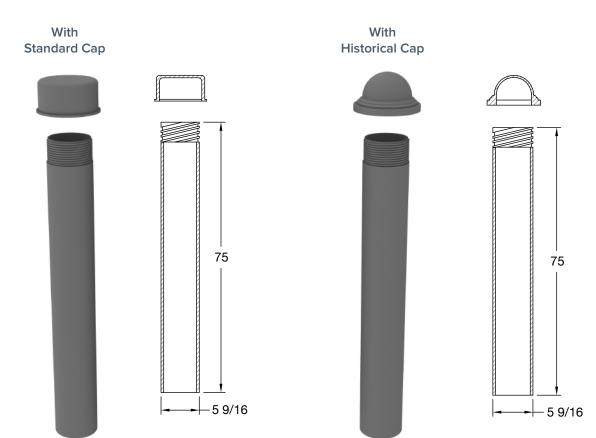
PRODUCT NO.	
13861	

- Dimensions are approximate & in inches
- Gray Iron, Class 35B
- Conforms to ASTM A48 / A48M-03 specifications
- Specifications: Conforms to NYCDEP STD. DWG. 18583-Z.



#### Hydrant Fender With Cap

### GENERAL FOUNDRIES




PRODUCT NO.	САР
99001	Standard
99002	Historical

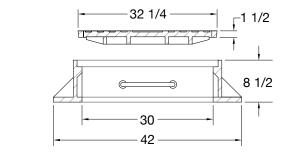
- Dimensions are approximate & in inches
- Cap: Gray iron, Class 35B
- Conforms to ASTM A48 / A48M-03 specifications
- Fender: Schedule 80 Steel Pipe
- Fender with standard cap conforms to NYC DEP DWG. 45161-A-Z. Fender with historical cap conforms to NYC DEP DWG. 49500-Z.

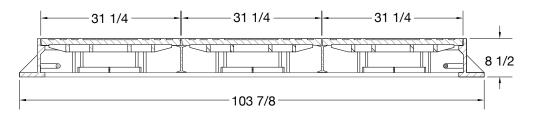


#### **Regulator Frames and Covers**

### GENERAL FOUNDRIES








PRODUCT NO.	
23008	

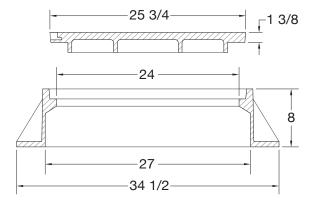
- Dimensions are approximate & in inches
- Gray Iron, Class 35B
- Conforms to ASTM A48 / A48M-03 specifications
- Bolted covers also available
- Combined unit will be supplied unassembled
- Each additional intermediate unit added between the end units will increase the overall length by 31-3/8"



## Drainage Manhole Frame and Cover








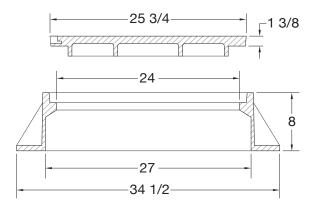
#### NOTES:

- Dimensions are approximate & in inches
- Gray Iron, Class 35B
- Conforms to ASTM A48 / A48M-03 specifications \* Please specify if required in Ductile Iron

PRODUCT NO.
12681PAD

## Sanitary Manhole Frame and Cover



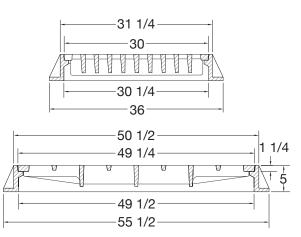


- Dimensions are approximate & in inches
- Gray Iron, Class 35B
- Conforms to ASTM A48 / A48M-03 specifications
- $^{\ast}$  Please specify if required in Ductile Iron

PRODUCT NO.
12681PAS

Type 2 Flush Inlet for Catch Basin





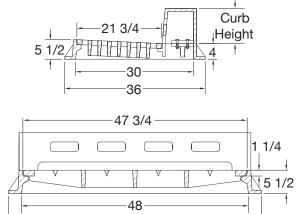
#### NOTES:

- Dimensions are approximate & in inches
- Gray Iron, Class 35B
- Conforms to ASTM A48 / A48M-03 specifications
- \* Please specify if required in Ductile Iron, or with a bolted grate

PRODUCT NO.
23408PA

## Type 4 Curb Inlet for Catch Basin





54

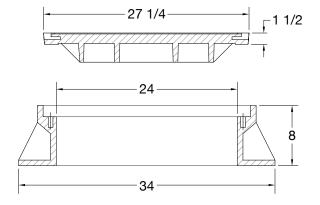
- Dimensions are approximate & in inches
- Gray Iron, Class 35B
- Conforms to ASTM A48 / A48M-03 specifications
- \* Please specify if required in Ductile Iron, or with a bolted grate

PRODUCT NO.	CURB HEIGHT
22617-6N	6
22617-8N	8



GENERAL FOUNDRIES





PRODUCT NO.
12786

- Dimensions are approximate & in inches
- Frame: Gray Iron, Class 30B
- Conforms to ASTM A48 / A48M-03 specifications
- Cover: Ductile Iron
- Conforms to ASTM A536 specifications



Plan



Elevation



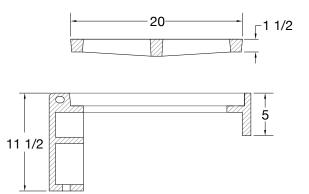
- Dimensions are approximate & in inches
- Frame: Gray Iron, Class 30B
- Conforms to ASTM A48 / A48M-03 specifications
- Cover: Ductile Iron
- Conforms to ASTM A536 specifications



### **Trench Frame, Grate and Curb**







PRODUCT NO.	
JFKCI	

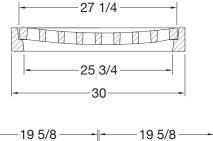
- Dimensions are approximate & in inches
- Gray Iron, Class 30B
- Conforms to ASTM A48 / A48M-03 specifications




### **DOT Drop Inlet Frame and Grate**



<u>GENERAL</u> FOUNDRIES



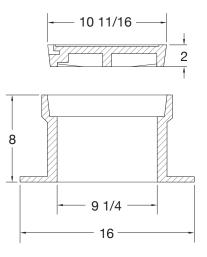


PRODUCT NO.	
28416	

- Dimensions are approximate & in inches
- Gray Iron, Class 30B
- Conforms to ASTM A48 / A48M-03 specifications
- \* Please specify if required in Class 35B or Ductile Iron
- Specifications: Conforms to North Carolina DOT DWG. 840-16







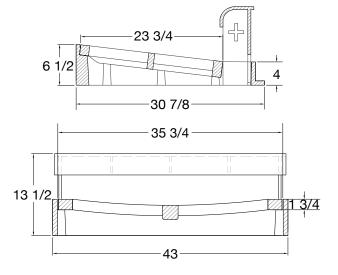
PRODUCT NO.
11081

- Dimensions are approximate & in inches
- Gray Iron, Class 30B
- Conforms to ASTM A48 / A48M-03 specifications
  - \* Please specify if required in Class 35B or Ductile Iron



### **DOT Curb Inlet Frame and Grate**






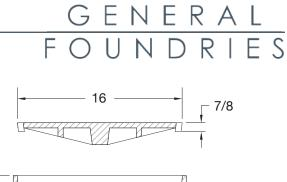
PRODUCT NO.	
28403	

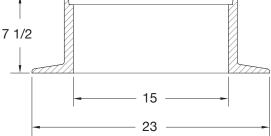
- Dimensions are approximate & in inches
- Gray Iron, Class 30B
- Conforms to ASTM A48 / A48M-03 specifications
- \* Please specify if required in Class 35B or Ductile Iron
- Specifications: Conforms to North Carolina DOT DWG. 840-03



## **Monument Box**







PRODUCT NO.

11671

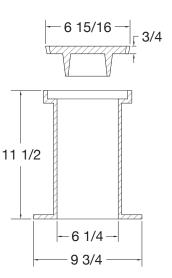
#### NOTES:

- Dimensions are approximate & in inches
- Gray Iron, Class 30B
- Conforms to ASTM A48 / A48M-03 specifications
- \* Please specify if required in Class 35B or Ductile Iron - Markings: Plain, Cleanout, Sewer
  - \* Custom markings / logos available upon request

### **Cleanout Box**



- Dimensions are approximate & in inches
- Gray Iron, Class 30B
- Conforms to ASTM A48 / A48M-03 specifications
  - \* Please specify if required in Class 35B or Ductile Iron

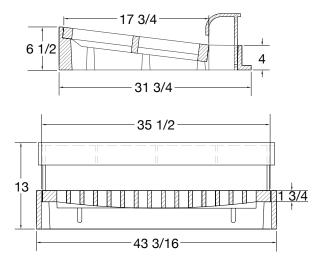


PRODUCT NO.
10711



**Curb Inlet Frame and Grate** 



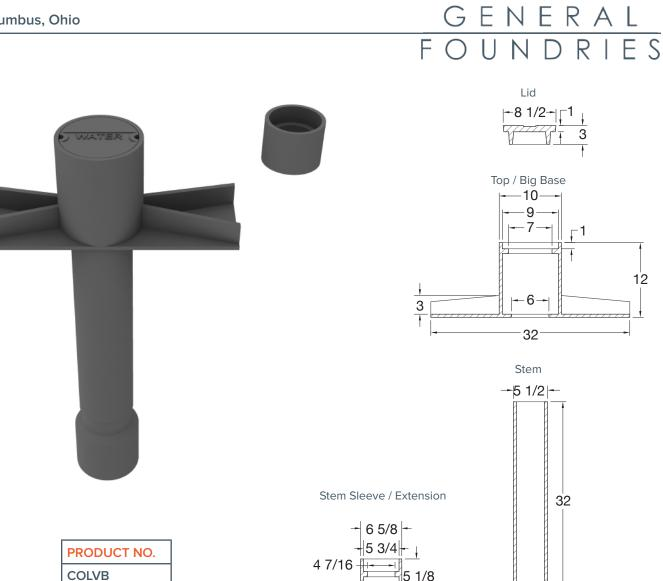


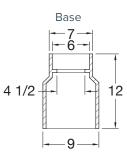
PRODUCT NO.
20074

- Dimensions are approximate & in inches
- Gray Iron, Class 30B
- Conforms to ASTM A48 / A48M-03 specifications
  - \* Please specify if required in Class 35B or Ductile Iron



### Valve Box



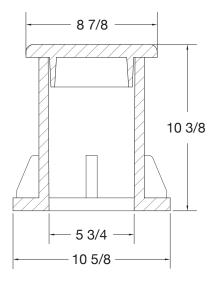


- Dimensions are approximate & in inches
- Gray Iron, Class 30B
- Conforms to ASTM A48 / A48M-03 specifications
- \* Please specify if required in Class 35B or Ductile Iron - Markings: Plain, Sewer, Water
- \* Custom markings / logos available upon request
- 1-1/4" & 1-1/2" cast iron risers available

## **Ferrule Cleanout Box**

# GENERAL FOUNDRIES





PRODUCT NO.
36108

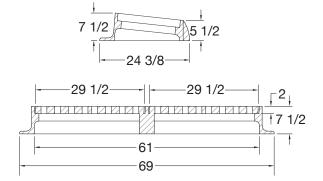
- Dimensions are approximate & in inches
- Gray Iron, Class 30B
- Conforms to ASTM A48 / A48M-03 specifications \* Please specify if required in Class 35B or Ductile Iron
- Use for valves between 3/4"-2"



### **Catch Basin Frame and Grate**

GENERAL FOUNDRIES





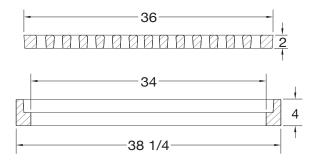
PRODUCT NO.	
OHCBN	

- Dimensions are approximate & in inches
- Gray Iron, Class 30B
- Conforms to ASTM A48 / A48M-03 specifications \* Please specify if required in Class 35B or Ductile Iron
- Please specify if required in Class 556 of Ductile if
- Grate also available in "Vane" style



**Catch Basin Frame and Grate** 





#### NOTES:

- Dimensions are approximate & in inches
- Gray Iron, Class 30B
- Conforms to ASTM A48 / A48M-03 specifications
  - \* Please specify if required in Class 35B or Ductile Iron

PRODUCT NO.
20364

## Manhole Frame and Cover

**−1 1/2** 



## NOTES:

- Dimensions are approximate & in inches
- Gray Iron, Class 30B
- Conforms to ASTM A48 / A48M-03 specifications
  - \* Please specify if required in Class 35B or Ductile Iron
- Optional bolted and gasketed cover available
- Watertight assembly also available



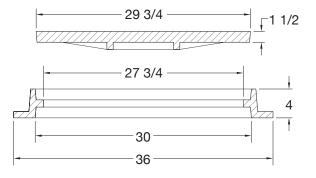
	<u>H</u>	1	
-24-			
			7
—27 -			
— 35 -			
		27	

26

PRODUCT NO.	
12671	

## <u>GENERAL</u> FOUNDRIES





PRODUCT NO.

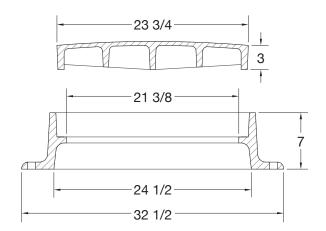
13041

#### NOTES:

- Dimensions are approximate & in inches
- Gray Iron, Class 30B
- Conforms to ASTM A48 / A48M-03 specifications
  - \* Please specify if required in Class 35B or Ductile Iron

## **Manhole Frame and Cover**



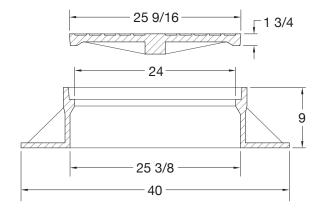


- Dimensions are approximate & in inches
- Gray Iron, Class 30B
- Conforms to ASTM A48 / A48M-03 specifications
  - \* Please specify if required in Class 35B or Ductile Iron

PRODUCT NO.
12478

**Manhole Frame and Cover** 





PRODUCT NO.
RI269

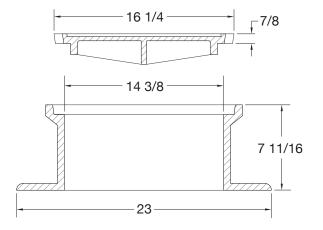
- Dimensions are approximate & in inches
- Gray Iron, Class 30B
- Conforms to ASTM A48 / A48M-03 specifications
- \* Please specify if required in Class 35B or Ductile Iron - Markings: Drain, Electric, Sewer
  - \* Custom markings / logos available upon request



## Cleanout / Monument Box

<u>GENERAL</u> FOUNDRIES





PRODUCT NO.
3NNVB

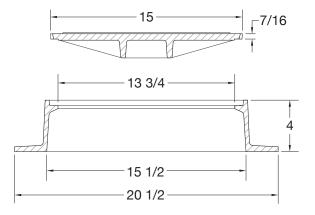
- Dimensions are approximate & in inches
- Gray Iron, Class 30B
- Conforms to ASTM A48 / A48M-03 specifications
  - \* Please specify if required in Class 35B or Ductile Iron



## Cleanout / Monument Box

## GENERAL FOUNDRIES





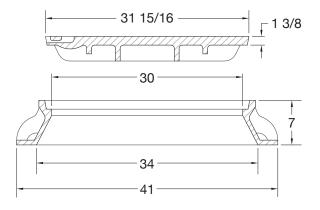
PRODUCT NO.	
CWBVB	

- Dimensions are approximate & in inches
- Gray Iron, Class 30B
- Conforms to ASTM A48 / A48M-03 specifications
  - \* Please specify if required in Class 35B or Ductile Iron



## <u>GENERAL</u> FOUNDRIES





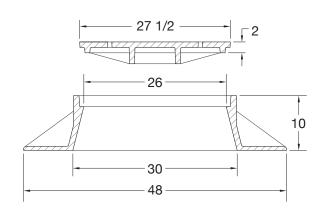
### NOTES:

- Dimensions are approximate & in inches
- Gray Iron, Class 30B
- Conforms to ASTM A48 / A48M-03 specifications \* Please specify if required in Class 35B or Ductile Iron
- Markings: Plain, Communication, Electric, Telephone
  - \* Custom markings / logos available upon request

## Manhole Frame and Cover

PRODUCT NO.	
13278	





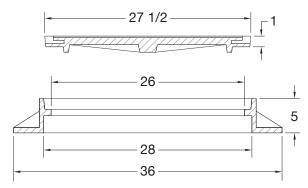
- Dimensions are approximate & in inches
- Gray Iron, Class 30B
- Conforms to ASTM A48 / A48M-03 specifications
- \* Please specify if required in Class 35B or Ductile Iron - Markings: N-Star Electric
  - \* Custom markings / logos available upon request

PRODUCT NO.
12818



### Manhole Frame and Cover






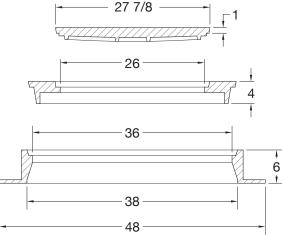
#### NOTES:

- Dimensions are approximate & in inches
- Gray Iron, Class 30B
- Conforms to ASTM A48 / A48M-03 specifications
  - \* Please specify if required in Class 35B or Ductile Iron

PRODUCT NO.
12858

## Manhole Frame and Cover





- Dimensions are approximate & in inches
- Gray Iron, Class 30B
- Conforms to ASTM A48 / A48M-03 specifications
- \* Please specify if required in Class 35B or Ductile Iron - Markings: Electric Service
  - \* Custom markings / logos available upon request



PRODUCT NO.
13868