

NIO-1 Series

1" LED lolite Round & Square trims

Requires NHIOICD-1 New Construction Housing

### PRODUCT DESCRIPTION

NSpec Lighting's lolite Series feature 1" square and round trims. The die cast aluminum trims feature sharp clean edges. The lolite is a powerful 1" aperture downlight. The patent pending new construction housing allows for easy, tool-less removal of driver. The lolite ships with a 60° beam spread reflector installed. A 20° and 40° reflector is also included and can be easily changed in the field. The system provides 600 lumen output, 9 Watts and 96CRI. An obvious choice for Green Energy Efficient lighting in commercial and residential applications.

### **FEATURES**

- 9 Watts
- · Cree LED COB package
- 600 Lumens
- 96 CRI
- 2700K, 3000K, 3500K, 4000K and 5000K color temp.
- · Ideal Connector
- 6" Cable with insulating sleeve
- 60° (Flood) reflector installed, 40° (Narrow flood) and 20° (Spot) reflector included.
- 5-Year limited warranty
- cULus listed for Wet Location
- Dimmable

# **SPECIFICATION**

### TRIM

Trims are constructed of heat dissipating die-cast aluminum. The aluminum die-cast LED heat sink is threaded to fit the die-cast lamp holder. The precision threads and positive fit transfers heat to the trim. Scientifically and specifiable "Unitized Thermal Management" (UTM) provides exceptional cool operation exceeding all industry standards. The 1" lolite offers 2 trim styles in round or square. A sharp edge reflector and bull-nosed soft edge reflector that blends into ceiling lines.

#### MOUNTING

Trim includes Friction Blades to mount trim securely to housing.

### DIMMING

Triac Dimming

LE3 - 120V Triac / ELV Dimming

LE4 - 120V Triac or 0-10V / 277V 0-10 Dimming

**Click Here** or refer to www.NoraLighting.com for complete updated dimmer list in the "Compatibility" page under the "Resource" tab.

### **ELECTRICAL**

Voltage: 120VAC Power Consumption: 9 Watts

Light Source: Cree Integrated Platform

Lumens: 600 lm CRI: 96 CRI

Operating Temperature: 0°C to 75°C ambient temperature

Life Expectancy: 50,000 hours

# COMPATIBLE HOUSINGS (12" x 7-5/8" x 4")

Catalog No. Description

NHIOICD-16LE3: 1" lolite IC Air-Tight LED Dedicated Housing, 120V Triac Dimming

NHIOICD-16LE4: 1" Iolite IC Air-Tight LED Dedicated Housing-120V Triac

or 0-10V / 277V 0-10V Dimming

### **IOLITE SERIES - 1" LED ROUND & SQUARE TRIMS**

Catalog No.	Trim Type	Trim Style	Color Temp.	Beam Spread	Finishes
NIO-1	R= Round	NG = Straight	<b>27</b> = 2700K	<b>X</b> = 20°/40/60°	<b>WW</b> = White, White
	<b>S</b> = Square	<b>NB</b> = Bullnose	<b>30</b> = 3000K		<b>MPW</b> = Mat Powder White
			<b>35</b> = 3500K		NN = Nat. Metal, Nat. Metal
			<b>40</b> = 4000K		<b>BZ</b> = Bronze, Bronze
			<b>50</b> = 5000K		Finishes (Only NG Style)
					<b>HW</b> = Haze White
					BW = Black, White

Type

**Project** 

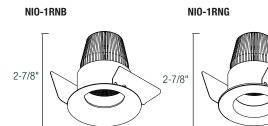
Catalog No.

Lamp/Wattage

Source: LED, 10-11 Watts, 600 Lumens

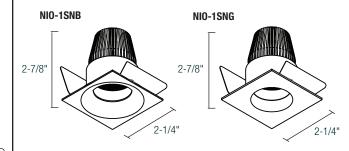
# **DIMENSIONS:**

**ROUND TYPE** 



2-1/4'

SQUARE TYPE



### **ACCESSORIES**

NIO-1HC: HEX CELL LOUVER FOR 1" IOLITE

NIO-1REFL20FR: 20° Reflector w/ Frosted Lens for 1" lolite NIO-1REFL40FR: 40° Reflector w/ Frosted Lens for 1" lolite NIO-1REFL60FR: 60° Reflector w/ Frosted Lens for 1" lolite

NIO-1AS15BLK: IOLITE 1" SNOOT 15MM-5/8" BLACK NIO-1AS15WH: IOLITE 1" SNOOT 15MM-5/8" WHITE NIO-1AS15FR: IOLITE 1" SNOOT 15MM-5/8" FROST

NIO-1AS19BLK: IOLITE 1" SNOOT 19MM-3/4" BLACK NIO-1AS19WH: IOLITE 1" SNOOT 19MM-3/4" WHITE NIO-1AS19FR: IOLITE 1" SNOOT 19MM-3/4" FROST

NIO-1AS24BLK: IOLITE 1" SNOOT 24MM-1" BLACK NIO-1AS24WH: IOLITE 1" SNOOT 24MM-1" WHITE

NIO-1AS24FR: IOLITE 1" SNOOT 24MM-1" FROST

# 1.25° Diameter

NIO-1HC for 1

2-1/4'

# COMPATIBLE PATENT PENDING HOUSINGS

NIO series is compatible with IC Air-Tight LED lolite Series Dedicated housings listed below. The housing is cULus listed for direct contact with insulation and meets ASTM E283 standards for Air Tight. Bar hangers are adjustable from 13 5/8" to 24 ½". Bar hangers are slotted for T-Bar installation and includes alignment feet.

### **LABELS AND LISTINGS**

Title 24 Compliant cULus for Wet Location Energy Star Rated 5 Year Limited Warranty ROHS











Example: NIO-2RNG27XWW = Iolite 1" Round Round Surface Straight Reflector 27K w/ 20°/40°/60° Reflectors, White Finish (Requires NHIOICD-16XXX Housing)

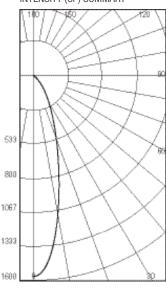
# **PHOTOMETRICS** 1" IOLITE

# 1" IOLITE LED 3000K, 20°

Item Number: NIO-1RNG3020WWLE3

Lamp Output: 605.1 Lumens Max Candela: 1573.3

# INTENSITY (CP) SUMMARY



# ZONAL LUMEN SUMMARY

ZONE	LUMENS	% LUMINAIRE
0-30	462.6	76.4
0-40	532.7	88.0
0-60	581.5	96.1
0-90	605.1	100.0

# ILLUMINANCE AT A DISTANCE

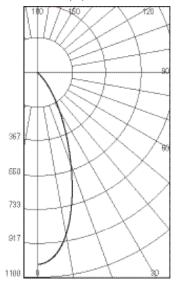
FOOTCANDLES CENTER BEAM	HEIGHT (IN FEET)	BEAM Diameter
393 fc	2'	1.0'
98.3 fc	4'	2.0'
43.7 fc	6'	3.0'
24.6 fc	8'	4.0'
15.7 fc	10'	5.0'
10.9 fc	12'	6.0'

# 1" IOLITE LED 3000K, 40°

Item Number: NIO-1RNG3040WWLE3

Lamp Output: 610 Lumens Max Candela: 1029.0

# INTENSITY (CP) SUMMARY



# ZONAL LUMEN SUMMARY

ZONE	LUMENS	% LUMINAIRE
0-30	440.3	72.2
0-40	515.7	84.5
0-60	571.9	93.7
0-90	610	100.0

# ILLUMINANCE AT A DISTANCE

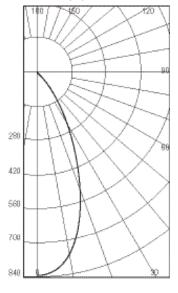
FOOTCANDLES CENTER BEAM	HEIGHT (IN FEET)	BEAM DIAMETER
257 fc	2'	1.5'
64.3 fc	4'	2.9'
28.6 fc	6'	4.4'
16.1 fc	8'	5.9'
10.3 fc	10'	7.4'
7.15 fc	12'	8.8'

# 1" IOLITE LED 3000K, 60°

Item Number: NIO-1RNG3060WWLE3

Lamp Output: 610 Lumens Max Candela: 832.1

# INTENSITY (CP) SUMMARY



# ZONAL LUMEN SUMMARY

ZONE	LUMENS	% LUMINAIRE
0-30	431.2	70.7
0-40	526.4	86.3
0-60	579.7	95.0
0-90	609.9	100.0

## ILLUMINANCE AT A DISTANCE

FOOTCANDLES CENTER BEAM	HEIGHT (IN FEET)	BEAM DIAMETER
208 fc	2'	1.8'
52.0 fc	4'	3.5'
23.1 fc	6'	5.3'
13.0 fc	8'	7.1'
8.32 fc	10'	8.9'
5.78 fc	12'	10.6'