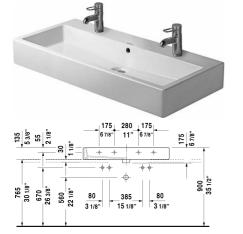
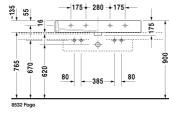
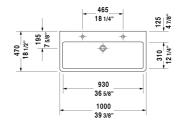


Vero Washbasin ground # 045410..26

|< 39 3/8" Inch >|







Washbasin ground	Dimension	Weight	Order number
with faucet deck, hardware included, wall-mounted, cUPC® listed*, 39 3/8" Inch			
Colors			
00 White 08 Black			
Variant			
●● with overflow	39 3/8" x 18 1	/2" Inch 62.2 lb	04541026
Infobox			
* Complies with following standards: ASME A112.19.2/CSA B sets of basin hardware # 6951000000 are required, Recomm mixers, When mounting 2 one-hole faucets, required space i 045410, 235010 = 18 1/4"	in		
Sanitary ceramics with the special WonderGliss surface finisl time to come. When ordering WonderGliss please add a "1" as eleventh dig			ı long
Accessory for ceramics			
Push button drain assembly for washbasins with overflow	2" Inch	0.8 lb	005052
Design Siphon		3.3 lb	005036
Suitable products			

DURAVIT

Vero Washbasin ground # 045410..26

|< 39 3/8" Inch >|

Vanity unit wall-mounted 2 drawers, upper drawer including cut-out for siphon and siphon cover, countertop including one cut-out, for 1 above-counter basin centered, 47 1/4" x 21 5/8" Inch	47 1/4" x 21 5/8" Inch	KT6656
Vanity unit wall-mounted 1 pull-out compartment, countertop including one cut-out, 48 5/8" x 22 1/4" Inch	48 5/8" x 22 1/4" Inch	S19528 L/M/R
Vanity unit for console wall-mounted 1 pull-out compartment, 47 1/4" x 21 5/8" Inch	47 1/4" x 21 5/8" Inch	XS4902
Vanity unit for console wall-mounted 2 drawers, upper drawer including cut-out for siphon and siphon cover, 47 1/4" x 21 5/8" Inch	47 1/4" x 21 5/8" Inch	XS4912
Vanity unit for console floorstanding 2 pull-out compartments, integrated legs with height adjustment, 47 1/4" x 21 5/8" Inch	47 1/4" x 21 5/8" Inch	XS4922

All drawings contain the necessary measurements which are subject to standard tolerances. They are stated in inch & mm and are nonbinding. Exact measurements, in particular for customized installation scenarios, can only be taken from the finished ceramic piece.