30" Induction Slide-in Range

800 Series - Stainless Steel HII8056U





HII8056U Stainless Steel

Also available in:

HII8046U Black Stainless Steel

The full-depth induction slide-in range allows fast & efficient cooking and has an oven that provides even baking on three racks.

Features & Benefits

Innovative induction technology offers fast precise & efficient cooking.

Induction cooktop offers faster cooking results than gas or electric.

The warming drawer keeps your meals warm and ready to serve.

SpeedBoost® boils water 2x as fast as conventional electric ranges.

Genuine European convection for even baking results on multiple racks.

General Properties		
Cooking modes	Bake, Variable Broil (hi & low), Roast, Warm, Proof Dough, Convection Bake, Convection Broil, Convection Roast, Multi-Rack Genuine European Convection, Convection Conversion, Pizza, Temperature Probe, Fast Preheat, Sabbath	
Cleaning type		Self clean
Interior light		1
Kitchen timer		Yes
Drawer type		Warming drawer
Oven Performance		
Bake / broil element watts (W)		2,400 / 3,800 W
Convection element watts (W)		2,000 W
Element Performance		
Total cooktop elements		4
Power of front left element watts (W)		1,400 W (2,200 w/ boost)
Power of back left element watts (W)		2,200 W (3,700 w/ boost)
Power of back right element watts (W)		2,600 W (3,700 w/ boost)
Power of front right element watts (W)		1,400 W (2,200 w/ boost)
Element Siz	е	
Dimension of front left heating element		6"
Dimension of back left heating element		9"
Dimension of back right heating element		11"
Dimension of front right heating element		6"

Technical Details			
Watts (W)	11,700 / 14,000 W		
Circuit breaker (A)	40 A		
Volts (V)	208 V / 240 V		
Frequency (Hz)	60 Hz		
Plug type	N/A		
Energy source	Electric		
Dimensions & Weight			
Overall appliance dimensions (HxWxD)(in.)	36 1/2"-38" x 31 1/2" x 28 7/8"		
Required cutout size (HxWxD)(in.)	35 1/2"-37" x 30" x 25"		
Adjustable range height (in.)	1 1/2"		
Oven cavity size (cu. ft.)	4.6		
Overall oven interior dimensions (HxWxD)(in.)	17 13/16" x 24 1/8" x 18"		
Usable oven interior dimensions (HxWxD)(in.)	12 5/16" x 23 1/4" x 15 1/4"		
Net weight (lbs)	239 lbs		
Accessories-Included			

Use and care manual, installation guide, temperature probe, 3 standard racks

Accessories-Optional



HEZ390210 8" AutoChef® pan for 6" element

HEZ390220 9" AutoChef® pan for 7" element





Accessories: To purchase Bosch accessories, cleaners & parts please visit www.bosch-home.com/us/store or call 1-800-944-2904 (Mon to Fri 5 am to 6 pm PST). Sat 6 am to 3 pm PST). Notes: All height, width and depth dimensions are shown in inches. BSH reserves the absolute and unrestricted right to change product materials and specifications, at any time, without notice. Consult the product's installation instructions for final dimensional data and other details prior to making cutout.

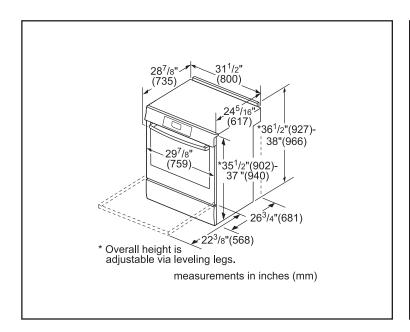
Warranties: Please see Use & Care manual or Bosch website for statement of limited warranty.

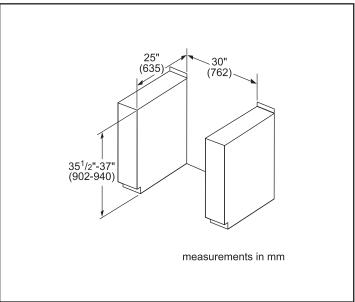
30" Induction Slide-in Range

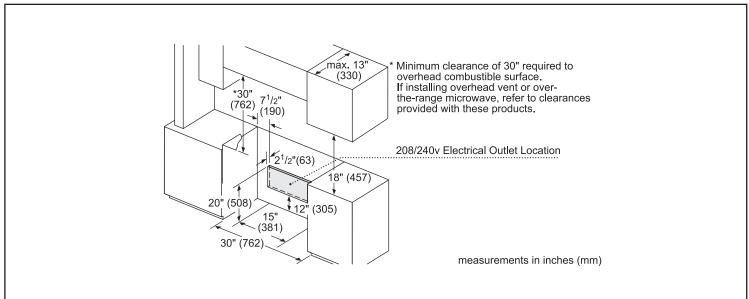
800 Series - Stainless Steel HII8056U



Installation Details







Accessories: To purchase Bosch accessories, cleaners & parts please visit www.bosch-home.com/us/store or call 1-800-944-2904 (Mon to Fri 5 am to 6 pm PST, Sat 6 am to 3 pm PST).

Notes: All height, width and depth dimensions are shown in inches. BSH reserves the absolute and unrestricted right to change product materials and specifications, at any time, without notice. Consult the product's installation instructions for final dimensional data and other details prior to making cutout.

Warranties: Please see Use & Care manual or Bosch website for statement of limited warranty.