# VINTAGE

### MULTIFUNCTION HAND SHOWER AND HOSE

SKU: 949082



#### **CONTENTS**

HAND SHOWER ...... PAGE 2 HOSE PAGE 3

#### **FEATURES**

Assembly Required: No

5 Function Hand Shower (Full Spray, Massage Spray, Aerated Spray, Full & Massage Spray, and Full & Aerated Spray)

Easy-Clean Spray Nozzles

Hand Shower Includes Backflow Prevention

60" - 72" Stretchable Metal Shower Hose

Double Spiral Constructed Hose

Metal Conical Nut

Maximum Flow Rate: 1.8 gpm (6.8L/min) max @ 80 psi

#### **SIGNATURE HARDWARE Lifetime Warranty**

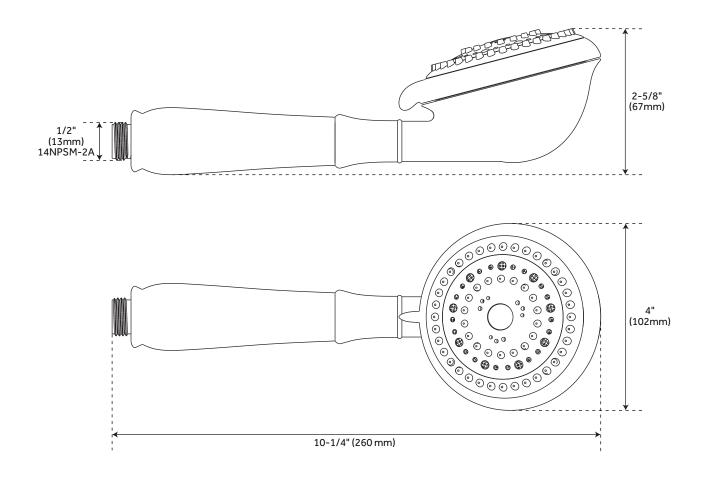
See website for detailed warranty information.

REVISED 12/19/2019

# VINTAGE

### MULTIFUNCTION HAND SHOWER

SKU: 949082



#### **FEATURES**

Material: ABS Shape: Round Length: 4" Width: 2-5/8" Height: 10-1/4"

#### **CODES/STANDARDS**

cUPC ASME A112.18.1/CSA B125.1 ASME A112.18.3 WaterSense Massachusetts Accepted





#### SIGNATURE HARDWARE LIFETIME WARRANTY

See website for warranty information



PAGE 2 Code: SHHS4050GBN/SHHS4050GCP SHHS4050ORB/SHHS4050PN

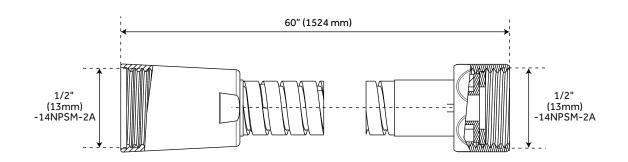
All dimensions and specifications are nominal and may vary. Use actual products for accuracy in critical situations.

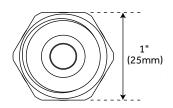


# VINTAGE

### METAL HAND SHOWER HOSE

SKU: 949082





#### **FEATURES**

Length: 60" Width: 1/2" NPT Connection: 1/2"

#### **CODES/STANDARDS**

cUPC ASME A112.18.1/CSA B125.1 Massachusetts Accepted

## SIGNATURE HARDWARE LIFETIME WARRANTY

See website for warranty information





PAGE 3 Code: SHH1010BN/SHH1010CP SHH1010ORB/SHH1010PN

 $All \ dimensions \ and \ specifications \ are \ nominal \ and \ may \ vary. \ Use \ actual \ products \ for \ accuracy \ in \ critical \ situations.$ 

