## CARRAWAY

IN-WALL SHOWER DIVERTER SKU: 948899



#### CONTENTS

DIVERTER	 PAGE 2
VALVE	 PAGE 3

#### FEATURES

Shape: Round Handle Type: Lever Assembly Required: No Installation Type: Wall Metal Handle Not Intended as a Shut Off Valve Six Total Settings Allow For Shared Water Flow Between Outlets, Giving You the Ability to Use Two Functions at Once Optional Rough-In Valve

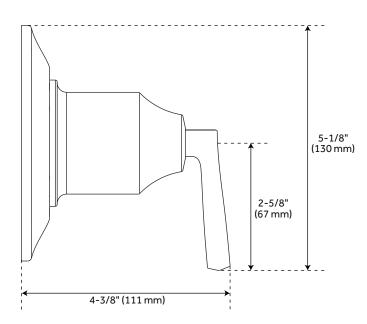
#### SIGNATURE HARDWARE Lifetime Warranty

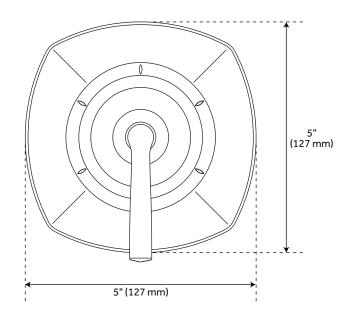
See website for detailed warranty information.

REVISED 01/16/2020

### CARRAWAY

IN-WALL SHOWER DIVERTER SKU: 948899





#### FEATURES

Material: Brass Width: 5" Height: 5" Depth: 4-3/8" NPT Connection: 3/4"

#### **CODES/STANDARDS**

cUPC ASME A112.18.1/CSA B125.1 ADA compliant (when installed according to ADA standards)

**SIGNATURE HARDWARE** LIFETIME WARRANTY See website for warranty information



Code: SHCR9005BN/SHCR9005CP/SHCR9005PN



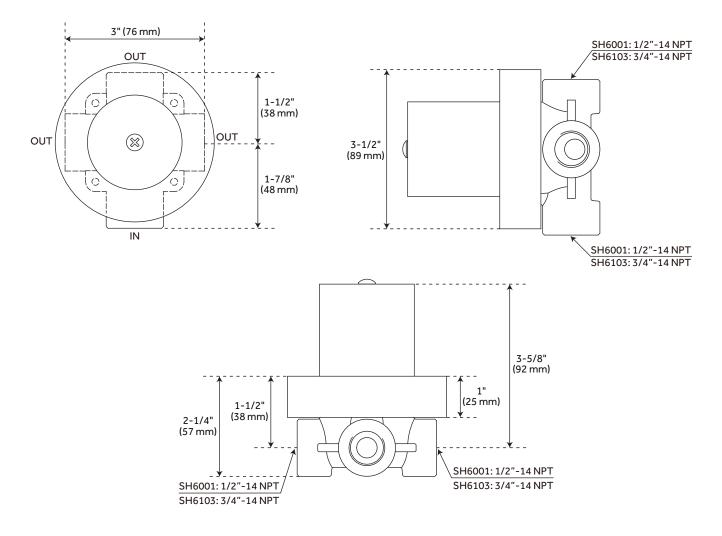
All dimensions and specifications are nominal and may vary. Use actual products for accuracy in critical situations.

 $(\mathbf{ISI})$ SIGNATURE HARDWARE PAGE 2

# CARRAWAY

### OPTIONAL 3-WAY IN-WALL DIVERTER ROUGH-IN VALVE

SKU: 948899



#### FEATURES

Material: Brass NPT Connection: 3/4" Available Single-Function Diverter Valve Cartridge Restricts Water Flow to One Outlet at a Time Ceramic Cartridge Must Be Installed in Accordance With Provided Installation Instructions CODES/STANDARDS

cUPC ASME A112.18.1/CSA B125.1 Massachusetts Accepted SIGNATURE HARDWARE LIFETIME WARRANTY See website for warranty information





All dimensions and specifications are nominal and may vary. Use actual products for accuracy in critical situations.

PAGE 3 Code: SH6103