KEY WEST

PRESSURE BALANCE TUB AND SHOWER SET SKU: 948671



FEATURES

Material: Brass Shape: Round Handle Type: Lever Assembly Required: No Installation Type: Wall Shower Head Material: ABS Shower Head Spray: Multi-Function Shower Arm Included: Yes Shower Head Swivel: Yes Diverter Included: Yes 5 Function Shower Head (Aerated, Aerated & Spray, Spray, Massage & Spray, and Massage). Slip-Fit Tub Spout Extension Kit Available: ACF4001EXT Optional Rough-In Valve Shower Head Flow Rate: 1.8 gpm (6.8L/min) max @ 80 psi

SIGNATURE HARDWARE Lifetime Warranty

See website for detailed warranty information.

CONTENTS

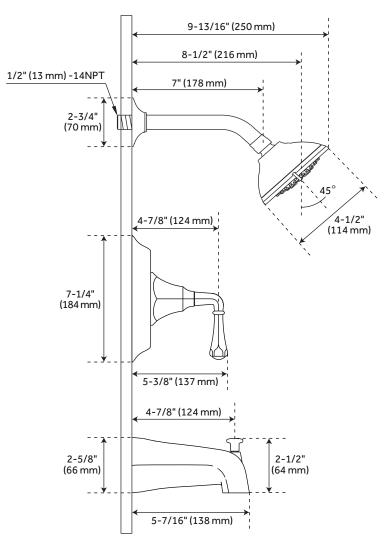
| SHOWER SET | PAGE 2 |
|------------|------------|
| VALVE | PAGE 3 |

REVISED 01/14/2020

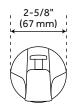
KEY WEST

PRESSURE BALANCE TUB AND SHOWER SET

SKU: 948671



7-1/4"(184 mm)



FEATURES

ISI

Shower Head Diameter: 4-1/2" Shower Arm Extension: 7" Shower Head IPS: 1/2" Tub Filler Spout Reach: 4-7/8" Valve Trim Width: 7-1/4" Valve Trim Height: 7-1/4" NPT Connection: 1/2"

CODES/STANDARDS

cUPC ASME A112.18.1/CSA B125.1 ADA compliant (when installed according to ADA standards) WaterSense CEC Listed Cal Green Massachusetts Accepted



SIGNATURE HARDWARE LIFETIME WARRANTY See website for warranty information



PAGE 2 Code: SHKW8030GBN/SHKW8030GCP SHKW8030GNORB

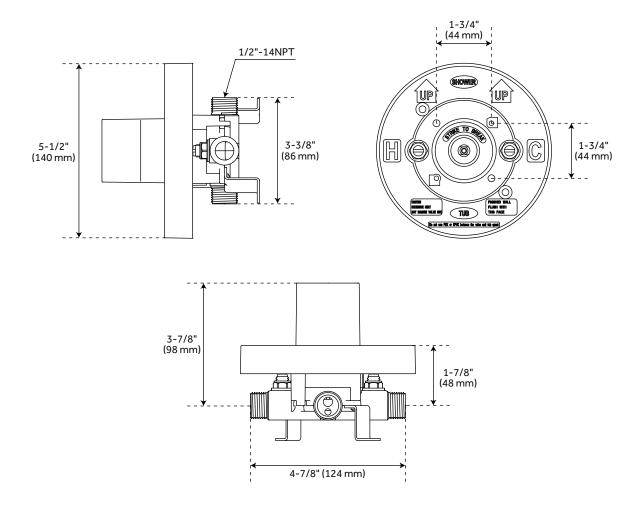
All dimensions and specifications are nominal and may vary. Use actual products for accuracy in critical situations.

SIGNATURE HARDWARE

customer service 1.800.221.3379 signature**hardware**.com

KEY WEST

OPTIONAL PRESSURE BALANCE TUB AND SHOWER ROUGH IN VALVE SKU: 948671



FEATURES

Pressure Balance Valve With Integral Stops One-Piece Cartridge Design For Ease Of Maintenance Back-To-Back Capability Ceramic Disc Valve Cartridge Cast Bronze Valve Body Adjustable Temperature Limit Stop Quick Remove Plaster Guard Easy Mounting Brackets Check Valve ACF4001STOP: Replacement

CODES/STANDARDS

cUPC ASME A112.18.1/CSA B125.1 Massachusetts Accepted

SIGNATURE HARDWARE LIFETIME WARRANTY See website for warranty information





All dimensions and specifications are nominal and may vary. Use actual products for accuracy in critical situations.

PAGE 3 Code: SH4001

