RIGI

4-PIECE ACCESSORY SET SKU: 948218



CONTENTS

ROBE HOOK	 PAGE 2
TOWEL BAR	 PAGE 3
TOILET PAPER HOLDER	 PAGE 4
TOWEL RING	 PAGE 5

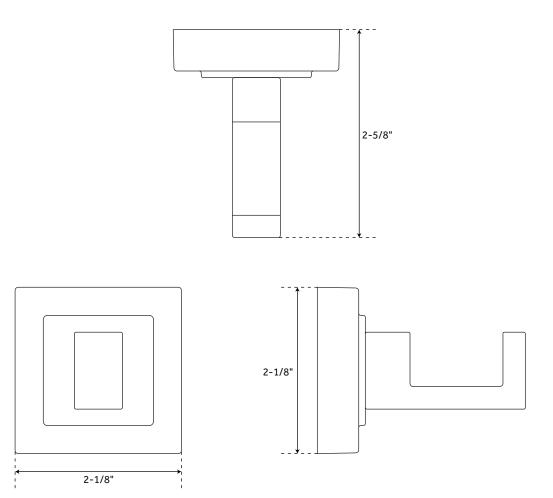
FEATURES

Installation Type: Wall Mount Design: Modern Material: Metal Base Plate Length: 2-1/8" Base Plate Height: 2-1/8" Mounting Hardware Included: Yes Mounting Hardware Concealed: Yes Assembly Required: No Collection includes a 24" towel bar, towel ring, robe hook, and a toilet paper holder.

SIGNATURE HARDWARE Lifetime Warranty

See website for detailed warranty information.

REVISED 01/14/2020 CODE: SHRI4PSETBN/SHRI4PSETCP



FEATURES

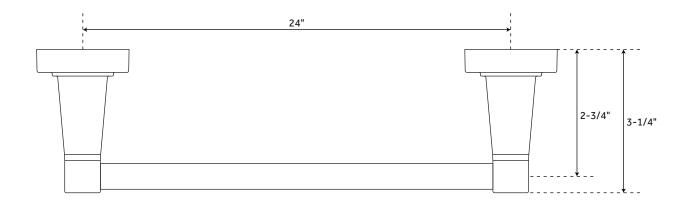
Installation Type: Wall Mount Design: Modern Material: Metal Length: 2-1/8" Height: 2-1/8" Depth: 2-5/8" Base Plate Length: 2-1/8" Base Plate Height: 2-1/8" Mounting Hardware Included: Yes Mounting Hardware Concealed: Yes Assembly Required: No SIGNATURE HARDWARE LIFETIME WARRANTY See website for warranty information

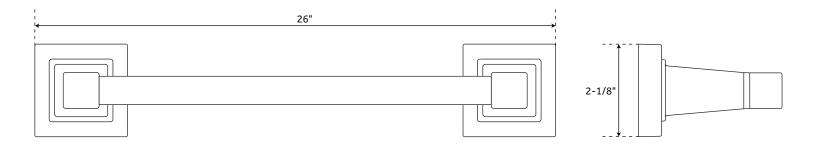


All dimensions and specifications are nominal and may vary. Use actual products for accuracy in critical situations.

24" RIGI

TOWEL BAR SKU: 948218





FEATURES

Installation Type: Wall Mount Design: Modern Material: Metal Length: 26" Height: 2-1/8" Depth: 3-1/4" Base Plate Length: 2-1/8" Base Plate Height: 2-1/8" Mounting Hardware Included: Yes Mounting Hardware Concealed: Yes Assembly Required: No Centers: 24"

SIGNATURE HARDWARE LIFETIME WARRANTY

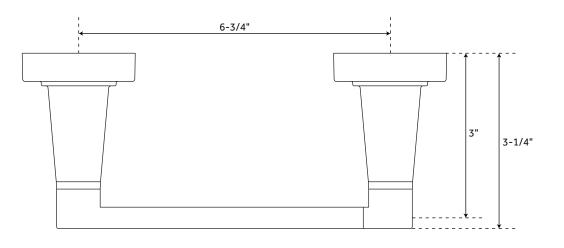
See website for warranty information

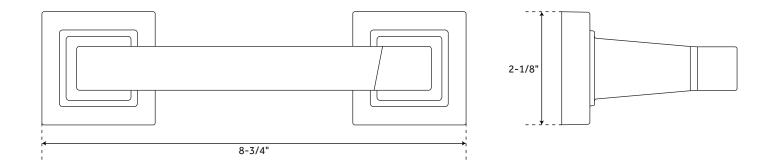


All dimensions and specifications are nominal and may vary. Use actual products for accuracy in critical situations.

RIGI

TOILET PAPER HOLDER SKU: 948218



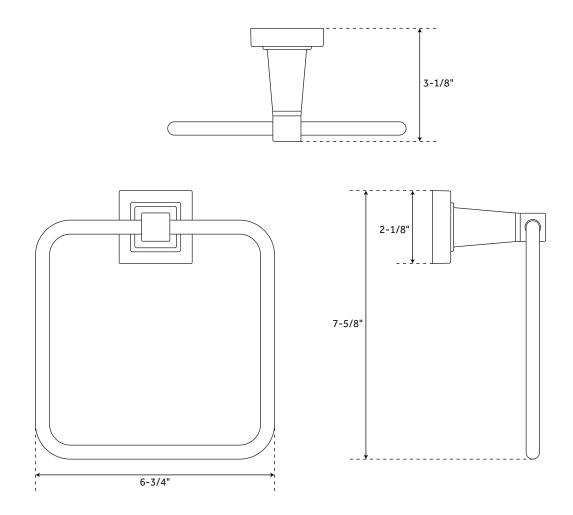


FEATURES

Installation Type: Wall Mount Design: Modern Material: Metal Length: 8-3/4" Height: 2-1/8" Depth: 3-1/4" Base Plate Length: 2-1/8" Base Plate Height: 2-1/8" Mounting Hardware Included: Yes Mounting Hardware Concealed: Yes Assembly Required: No Centers: 6-3/4" SIGNATURE HARDWARE LIFETIME WARRANTY See website for warranty information



All dimensions and specifications are nominal and may vary. Use actual products for accuracy in critical situations.



FEATURES

Installation Type: Wall Mount Design: Modern Material: Metal Length: 6-3/4" Height: 7-5/8" Depth: 3-1/8" Base Plate Length: 2-1/8" Base Plate Height: 2-1/8" Mounting Hardware Included: Yes Mounting Hardware Concealed: Yes Assembly Required: No SIGNATURE HARDWARE LIFETIME WARRANTY See website for warranty information



All dimensions and specifications are nominal and may vary. Use actual products for accuracy in critical situations.