PENDLETON

SIMPLE SELECT 2-WAY PRESSURE BALANCE SHOWER VALVE TRIM





CONTENTS

TRIM	 PAGE 2
VALVE	 PAGE 3

FEATURES

Shape: Round

Features: Pressure-Balanced Installation Type: Wall Mount Diverter Included: Optional

Dual Functionality Allows For One or Both Shower Features to Run at a Time

Optional Rough-in Valve:

Pressure Balanced With Integral Stops
One-Piece Cartridge Design For Ease
of Maintenance
Back-to-Back Capability
Adjustable Temperature Limit Stop
Ouick Remove Plaster Guard

Adjustable Temperature Limit Stop Quick Remove Plaster Guard Easy Mounting Brackets

SIGNATURE HARDWARE Lifetime Warranty

See website for detailed warranty information.

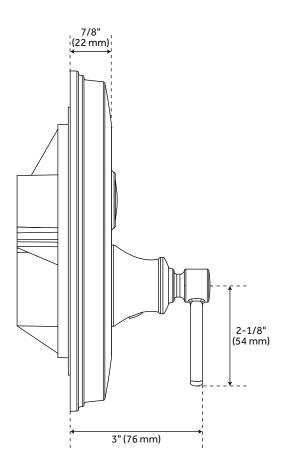
REVISED 01/30/2020

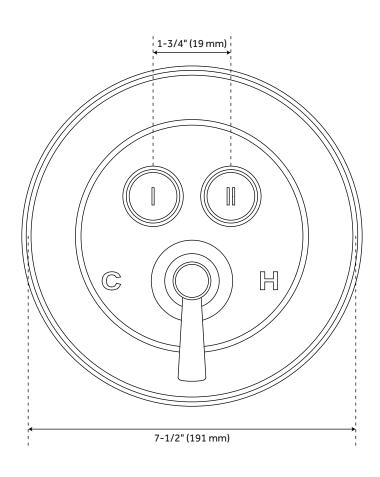


PENDLETON

SIMPLE SELECT TRIM

SKU: 948976





FEATURES

Material: Brass Diameter: 7-1/2" Depth: 3" NPT Connection: 1/2"

CODES/STANDARDS

cUPC ASME A112.18.1/CSA B125.1 ICC/ANSI A117.1 (when installed according to ADA standards) Massachusetts Accepted

SIGNATURE HARDWARE LIFETIME WARRANTY

See website for warranty information



PAGE 2 Code: SHPT8040BN/SHPT8040CP SHPT8040ORB/SHPT8040PN

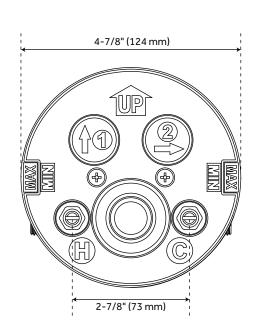
All dimensions and specifications are nominal and may vary. Use actual products for accuracy in critical situations.

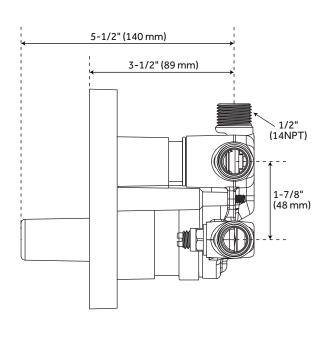


PENDLETON

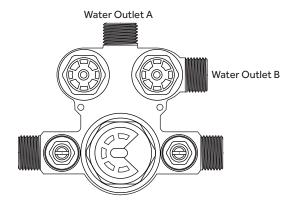
SIMPLE SELECT PRESSURE BALANCE ROUGH-IN VALVE

SKU: 948976





Pressure (PSI)		20	40	60	80
Simultaneous (Both Valves Open)	Total (GPM)	3.4	5	6.3	7.4
	Outlet A (GPM)	1.2	2.2	2.9	3.5
	Outlet B (GPM)	2.2	2.8	3.4	3.9
Separate (A or B Closed)	Outlet A (GPM)	2.5	3.9	4.8	5.5
	Outlet B (GPM)	2.5	3.9	4.8	5.5



FEATURES

Material: Bronze Length: 4-7/8" Width: 4-3/8" Depth: 5-1/2"

NPT Connection: 1/2"

CODES/STANDARDS

CUPC ASME A112.18.1/CSA B125.1 ASSE 1016 Type P

SIGNATURE HARDWARE LIFETIME WARRANTY

See website for warranty information





 $All\ dimensions\ and\ specifications\ are\ nominal\ and\ may\ vary.\ Use\ actual\ products\ for\ accuracy\ in\ critical\ situations.$

PAGE 3 Code: SH5001SS

