SINGLE HOLE BATHROOM FAUCET

SKU: 940040, 940041

BEFORE YOU BEGIN

We recommend consulting a professional if you are unfamiliar with installing plumbing fixtures. Signature Hardware accepts no liability for any damage to the faucet, plumbing, sink, counter top, or for personal injury during installation.

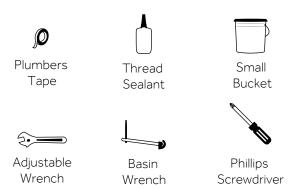
Observe all local plumbing and building codes.

Unpack and inspect the faucet for shipping damage. If any damage is found, contact our Customer Relations team at 1-866-855-2284.

GETTING STARTED

- Ensure that you have gathered all the required materials that are needed for the installation.
- For these instructions, it is assumed that the old faucet has been completely removed and any necessary repairs or modifications to the water supply have been completed.

TOOLS AND MATERIALS:



For Warranty information, please visit: signaturehardware.com/services/warranty

REVISED 03/24/2020 CODES: 493945, 493944, 500507, 500506



^{*} The following installation diagram is only for reference. While the design may be different than the actual item, the installation procedure is the same.

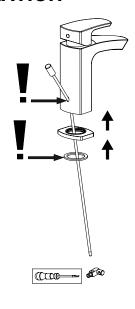
CANE

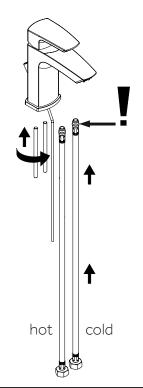
SINGLE HOLE BATHROOM FAUCET

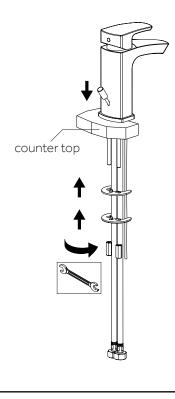
SKU: 940040, 940041

INSTALLATION









2

