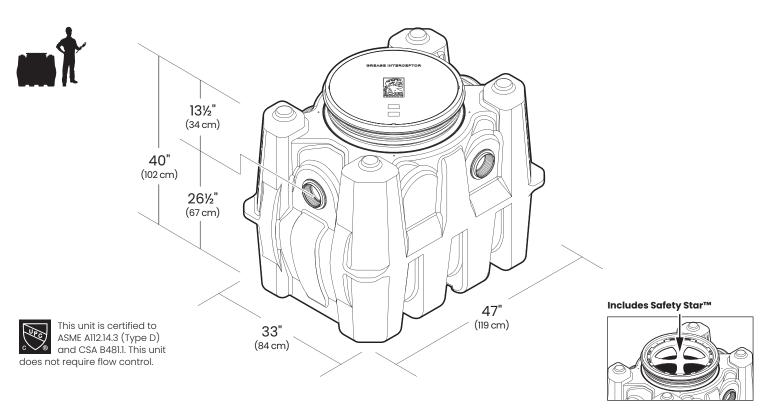
SPECIFICATION AND SUBMITTAL

GB-75 75 GPM Great Basin™ Indoor/Outdoor Grease Interceptor



SUBMITTAL

Standard

Location: Indoor/outdoor

Installation: Above/below grade Flow Rate / Grease Capacity:

75 GPM (4.7 L/s) / 861 lbs. (391 kg), 118 gal. (447 L)

Removal Efficiency at the Rated Capacity: 95.8% Solids Capacity: 31 gal. (117 L) Liquid Capacity: 125 gal. (473 L) Weight: 190 lbs. (86 kg)

Connections: 4" FPT with 4" plain end adapters,

single inlet and triple outlet

Covers: Cast iron cover, pickable 24" gas/water tight, H-20 rated, proof-load tested to 40,000 lbs. **Access Restrictor:** Safety Star[™] (450 lb. rating)

built into cover adapter

Options

- ☐ 6" plain end inlet/outlet (straight-through) with dual pumpout port connections
- 6" plain end inlet/outlet (triple outlet) ☐ 6" MPT inlet/outlet
- - (stainless steel, straight-through)
- ☐ -FO (fixed outlet)
- ☐ C24H2: Composite covers, bolted 24" gas/water tight, traffic load rated for 16,000 lbs.

Accessories

- **FCR2:** >4" − 34" field cut riser
- ☐ **FCR2 (x2):** >34" 64" field cut risers
- ☐ **FCR2 (x3):** >64" 94" field cut risers
- ☐ CA2: Adapter for 24" corrugated
 - pipe riser
- ☐ **AK1:** High water anchor kit
- ☐ **CC2:** Integral membrane clamping collar kit
- ☐ **PP3:** Pumpout port
- PLAIN-EA-24: 2" plain end fitting
- ☐ PLAIN-EA-34: 3" plain end fitting
- ☐ **FPT-EA-34:** 4" x 3" FPT fitting
- ☐ **FPT-EA-23:** 3" x 2" FPT fitting

Approval

Signature:	Date:		Company:
Specifying Engineer:		Engine	ering Firm:



MODEL NUMBER:

DESCRIPTION: 75 GPM Polyethylene Grease Interceptor

PART #: 4045-007-01 DWG BY: B. Karrer DATE: 6/19/2020 ECO: REV:

9500 Woodend Road | Edwardsville, KS 66111 | 913-951-3300 | schierproducts.com

© Copyright 2020 Schier, All Rights Reserved



SPECIAL PRECAUTIONS

For Schier Grease Interceptor Installations - Failure to follow this guidance voids your warranty

A v

WARNING! DO NOT AIR TEST UNIT OR RISER SYSTEM!

Doing so may result in property damage, personal injury or death.

CAUTION! Do not install this unit in any manner except as described in these instructions.

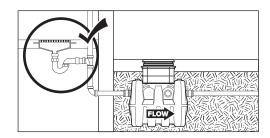
Installation Instructions

Installation instructions and additional components are included with the interceptor. Read all instructions prior to installation. This interceptor is intended to be installed by a licensed plumber in conformance with all local codes.



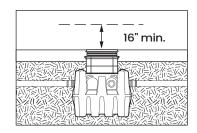
ODOR ALERT!

Interceptor is not a sewer gas trap. All upstream fixtures must be trapped



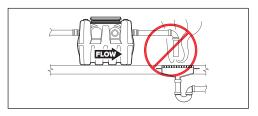
Install interceptor as close as possible to fixtures being served

Provide at least 16" clearance above unit for routine maintenance.

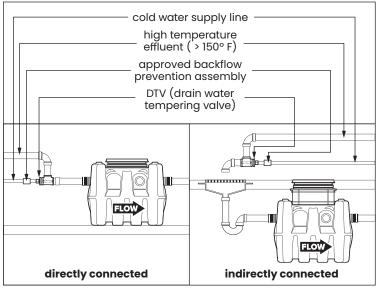


ODOR ALERT!

Do not install air gap on outlet side of interceptor.



High Temperature Kitchen Water

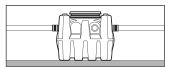


night remperature kitchen water

If water is entering the interceptor at excessive temperature (over 150° F), a drain water tempering valve (DTV) and approved backflow prevention assembly must be installed. Most state and local plumbing codes prohibit water above 150° F being discharged into the sanitary sewer. Water above 150° F will weaken or deform PVC Schedule 40 pipe, poly drainage fixtures like interceptors and erode the coating of cast iron (leading to eventual failure).

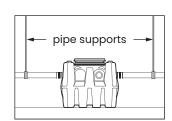
Fully Support Base of Unit

Install unit on solid, level surface in contact with the entire footprint of unit base



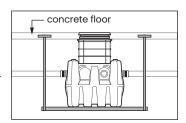
Support Inlet and Outlet Piping

For above grade installations ensure heavy inlet and outlet piping (such as cast iron or long runs) is properly supported or suspended during the entire installation process to prevent connection failure or damage to bulkhead fittings.



Suspended Installations

Design trapeze to support the wet weight of the unit. Do not partially support unit or suspend unit using metal U-channel to create a trapeze.



DO NOT USE CAST IRON COVERS IN ABOVE GRADE OR INDOOR INSTALLATIONS



SCHIER

MODEL NUMBER:

DESCRIPTION: 75 GPM Polyethylene Grease Interceptor

PART #: 4045-007-01 DV

DWG BY: B. Karrer

DATE: 6/19/2020 REV:

ECO:

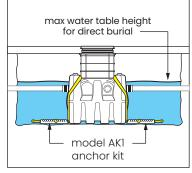


SPECIAL PRECAUTIONS

For Schier Grease Interceptor Installations - Failure to follow this guidance voids your warranty

High Water Table Installations

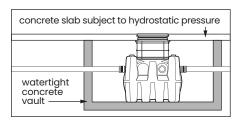
Interceptors and risers are not designed to withstand water table height in excess of the top of the unit when buried (see figure). If it is possible for this to occur, install the interceptor and risers in a water-tight concrete vault or backfill with concrete or flowable fill (wet concrete and flowable backfill should be poured in stages to avoid crushing the interceptor). At



risk areas include but are not limited to tidal surge areas, floodplains and areas that receive storm water. Great Basin™ models that are direct buried in high water table scenarios must be installed with an anchor kit. Model GB-75 uses model AK1 anchor kit.

Hydrostatic/ Pressure Slabs

When installed under a hydrostatic slab (slab designed to withstand upward lift, usually caused by hydrostatic pressure) interceptor must be enclosed in a watertight concrete vault.

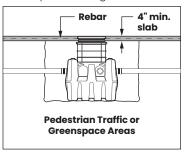


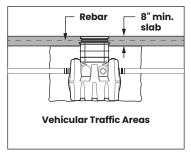
DO NOT COMPACT BACKFILL



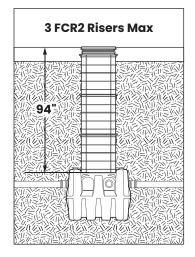
Below Grade Installation Slab Requirements

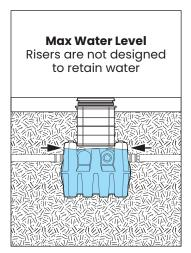
A concrete slab to finished grade with rebar is required when installing interceptor below grade.





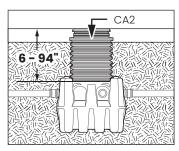
Installations with Risers





Corrugated Riser Pipe Requirements

Riser adapter model CA2 must be used when installing interceptors using 24" diameter corrugated pipe as a riser. This will adequately embed the cover adapter in the concrete slab, preventing cover/cover adapture failure under traffic rated loads.





MODEL NUMBER: GB-75

PART #: 4045-007-01

DWG BY: B. Karrer

DESCRIPTION: 75 GPM Polyethylene Grease Interceptor

DATE: 6/19/2020 REV:

ECO:

9500 Woodend Road | Edwardsville, KS 66111 | 913-951-3300 | schierproducts.com

SPECIFICATIONS

NOTES

- 1. 4" FPT with 4" plain end adapters, single inlet and triple outlet
- Unit weight w/cast iron cover: 190 lbs.; w/composite cover: 135 lbs. (For wet weight add 1,043 lbs.)
- Maximum operating temperature: 150° F continuous
- Capacities Liquid: 125 gal.; Grease: 861 lbs.
- Solids: 31 gal.

 5. This unit does not require flow control.
- For gravity drainage applications only.
- Do not use for pressure applications.
- 8. Cover placement allows full access to tank for proper maintenance.
- Vent not required unless per local code.
- 10. Engineered inlet and outlet diffusers are removable to inspect / clean piping. Integral air relief / Anti-siphon /
- Sampling access.
- 13. Flow rate is based on 2-minute drain time.
- 14. Safety Star[™], access restrictor built into cover adapter, prevents accidental entry to tanks (450 lb rating)

DIFFUSION FLOW TECHNOLOGY

The inlet diffuser reduces turbulence, creates laminar flow and allows the entire tank volume to be utilized for efficient grease separation and minimal disturbance to existing grease and sediment layers. The integral air relief / anti-siphon at the outlet diffuser top allows pressure stabilization within the unit during operation. The outlet diffuser can easily be attached to any of the three outlets provided to ease job site piping layouts.

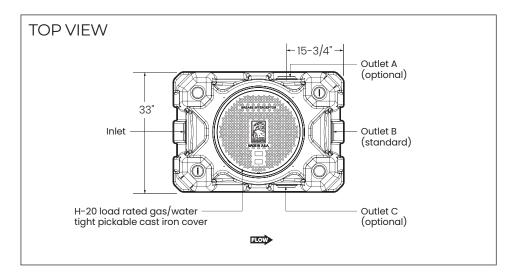
ENGINEER SPECIFICATION GUIDE

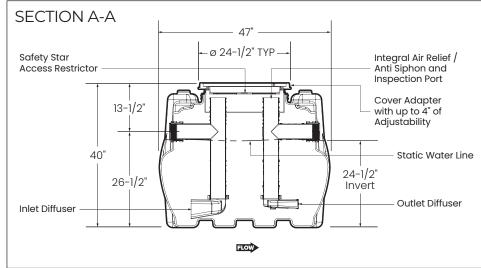
Schier Great Basin™ grease interceptor model # GB-75 shall be lifetime guaranteed and made in USA of seamless, rotationally-molded polyethylene. Interceptor shall be furnished for above or below grade installation. Interceptor shall be certified to ĂSME A112.14.3 (Type D) and CSA B481.1, with adjustable cover adapter, Safety Star access restrictor built into cover adapter, and three outlet options. Interceptor flow rate shall be 75 GPM Interceptor grease capacity shall be 861 lbs. Cover shall provide water/gas-tight seal and have minimum 16,000 lbs. load capacity.

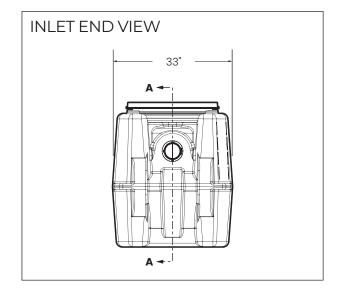
CERTIFIED PERFORMANCE

Great Basin™ hydromechanical grease interceptors are third party performance-tested and listed by IAPMO to ASME #A112.14.3 and CSA B481.1 grease interceptor standards and greatly exceed requirements for grease separation and storage. They are compliant to the Uniform Plumbing Code and the International Plumbing Code.









Rated Grease Capacities for Units **Piped in Series**

No. of	Removal Efficiency			
Units in	75 GPM			
Series	95.8%			
2	1,722 lbs.			
3	2,583 lbs.			
4	3,444 lbs.			



MODEL NUMBER:

DESCRIPTION: 75 GPM Polyethylene Grease Interceptor

PART #: 4045-007-01

DWG BY: B. Karrer

DATE: 6/19/2020 REV: FCO: