RIGI

THERMOSTATIC SHOWER VALVE WITH VOLUME CONTROL

SKU: 949090



CONTENTS

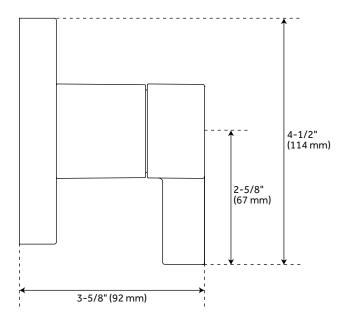
VOLUME CONTROL	 PAGE 2
VOLUME CONTROL VALVE	 PAGE 3
THERMOSTATIC TRIM	 PAGE 4
THERMOSTATIC VALVE	 PAGE 5

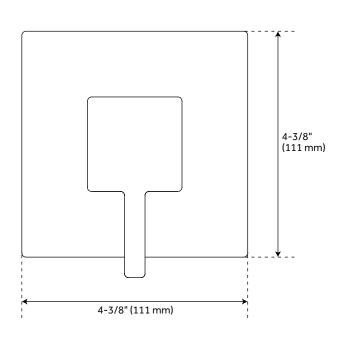
FEATURES

Material: Brass Shape: Square Handle Type: Lever Features: Thermostatic Assembly Required: No Installation Type: Wall Metal Lever Handle For Proper Installation, Requires Use of a Thermostatic Valve and Trim Temperature Outlet Factory Preset to 104 Degrees Fahrenheit Temperature Can Be Easily Adjusted Up and Down to User's Comfort Level Scald Guard Protection High Temperature Limit Stop Thermostatic Technology Keeps Shower Temperature Within 1 Degree Celsius For Proper Installation, Requires Use of Volume Control Valve and Trim Optional Rough-In Valves

VOLUME CONTROL

SKU: 949090





FEATURES

Width: 4-3/8" Height: 4-3/8" Depth: 3-5/8"

Wall Thickness Range: 1" to 1-3/4"

CODES/STANDARDS

cUPC
ASME A112.18.1/CSA B125.1
ICC/ANSI A117.1 (when installed according to ADA standards)
Massachusetts Accepted

PRODUCT IMAGE





 $All \ dimensions \ and \ specifications \ are \ nominal \ and \ may \ vary. \ Use \ actual \ products \ for \ accuracy \ in \ critical \ situations.$

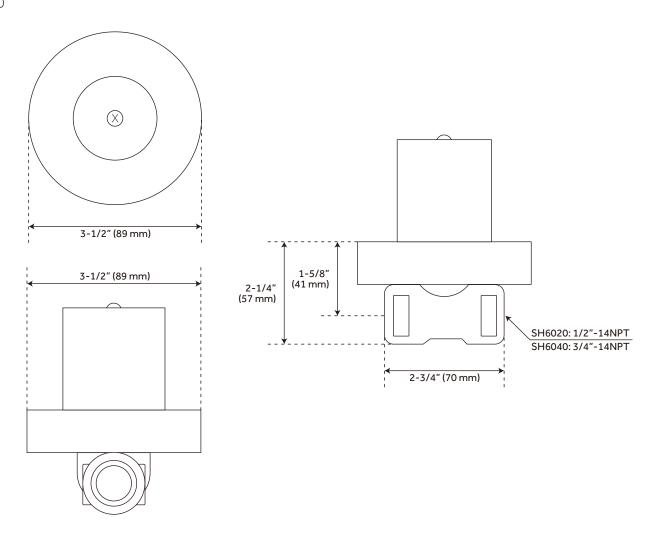
PAGE 2 Code: SHRI9007



RIGI

OPTIONAL VOLUME CONTROL VALVE WITH 1/2" -OR- 3/4" CONNECTION

SKU: 949090



FEATURES

Brass Valve Body Ceramic Cartridge Recommended Valve Installation Depth 1-5/8" to 2-3/8"

CODES/STANDARDS

cUPC ASME A112.18.1/CSA B125.1 Massachusetts Accepted

PRODUCT IMAGE





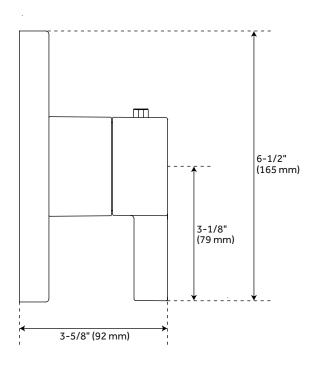
 $All \ dimensions \ and \ specifications \ are \ nominal \ and \ may \ vary. \ Use \ actual \ products \ for \ accuracy \ in \ critical \ situations.$

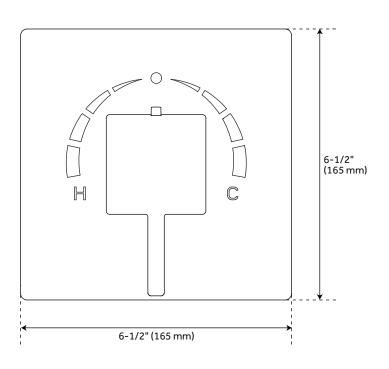
PAGE 3 Code: SH6020, SH6040



THERMOSTATIC TRIM

SKU: 949090





FEATURES

Width: 6-1/2" Height: 6-1/2" Depth: 3-5/8"

Wall Thickness Range: 1" to 1-3/4"

CODES/STANDARDS

cUPC
ASME A112.18.1/CSA B125.1
ADA compliant (when installed according to ADA standards)
Massachusetts Accepted

PRODUCT IMAGE





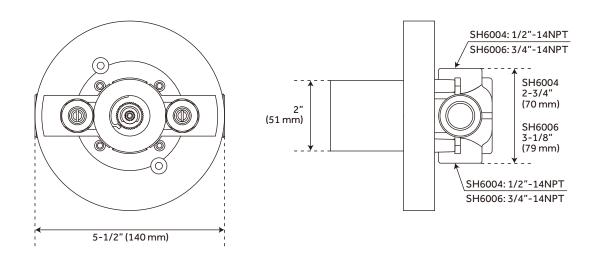
 $All \ dimensions \ and \ specifications \ are \ nominal \ and \ may \ vary. \ Use \ actual \ products \ for \ accuracy \ in \ critical \ situations.$

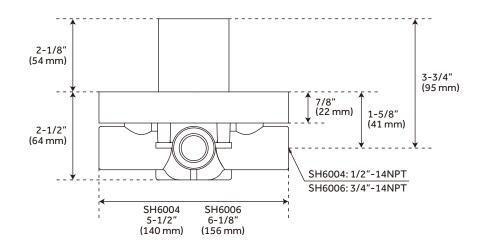
PAGE 4 Code: SHRI9009



OPTIONAL THERMOSTATIC VALVE WITH 1/2" -OR- 3/4" CONNECTION

SKU: 949090





FEATURES

Bronze Valve Body
Ceramic Cartridge
Integral Water Stops and
Check Valve
Recommended Valve Installation
Depth 1-5/8" to 2-3/8"
Must Be Installed in Accordance
With Provided Installation
Instructions

CODES/STANDARDS

cUPC ASME A112.18.1/CSA B125.1 ASSE 1016 Type T Massachusetts Accepted

PRODUCT IMAGE





 $All \ dimensions \ and \ specifications \ are \ nominal \ and \ may \ vary. \ Use \ actual \ products \ for \ accuracy \ in \ critical \ situations.$

PAGE 5 Code: SH6004, SH6006