THERMOSTATIC SHOWER VALVE WITH VOLUME CONTROL

SKU: 949089



CONTENTS

VOLUME CONTROL	 PAGE 2
VOLUME CONTROL VALVE	 PAGE 3
THERMOSTATIC TRIM	 PAGE 4
THERMOSTATIC VALVE	 PAGE 5

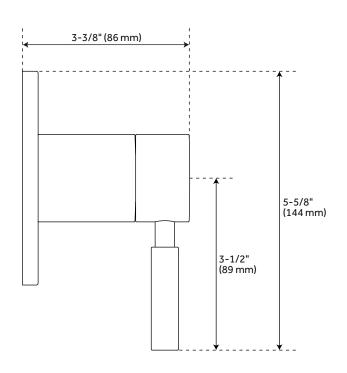
FEATURES

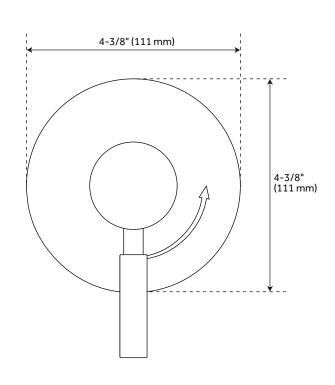
Material: Brass Shape: Round Handle Type: Lever Features: Thermostatic Assembly Required: No Installation Type: Wall Metal Lever Handle Temperature Outlet Factory Preset to 104 Degrees Fahrenheit Temperature Can Be Easily Adjusted Up and Down to User's Comfort Level Scald Guard Protection High Temperature Limit Stop Thermostatic Technology Keeps Shower Temperature Within 1 Degree Celsius For Proper Installation, Requires Use of Volume Control Valve and Trim Optional Rough-In Valve

REVISED 10/05/2020

VOLUME CONTROL

SKU: 949089





FEATURES

Width: 4-3/8" Height: 4-3/8" Depth: 3-3/8"

Wall Thickness Range: 1" to 1-3/4"

CODES/STANDARDS

cUPC
ASME A112.18.1/CSA B125.1
ADA compliant (when installed according to ADA standards)
Massachusetts Accepted

PRODUCT IMAGE



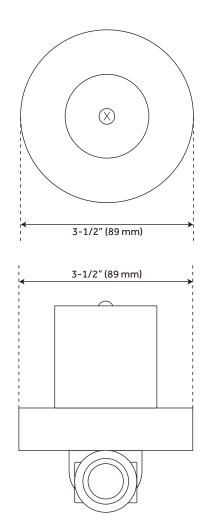


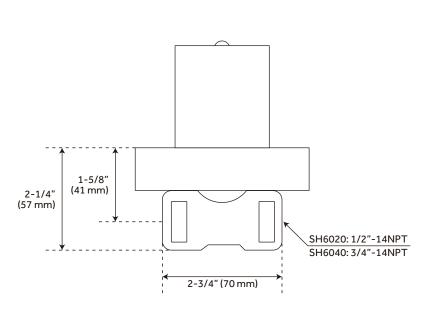
 $All \ dimensions \ and \ specifications \ are \ nominal \ and \ may \ vary. \ Use \ actual \ products \ for \ accuracy \ in \ critical \ situations.$

PAGE 2 Code: SHED9007

OPTIONAL VOLUME CONTROL VALVE WITH 1/2" -OR- 3/4" CONNECTION

SKU: 949089





FEATURES

Brass Valve Body Ceramic Cartridge Recommended Valve Installation Depth 1-5/8" to 2-3/8"

CODES/STANDARDS

cUPC ASME A112.18.1/CSA B125.1 Massachusetts Accepted

PRODUCT IMAGE





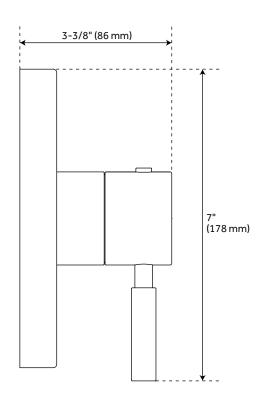
 $All \ dimensions \ and \ specifications \ are \ nominal \ and \ may \ vary. \ Use \ actual \ products \ for \ accuracy \ in \ critical \ situations.$

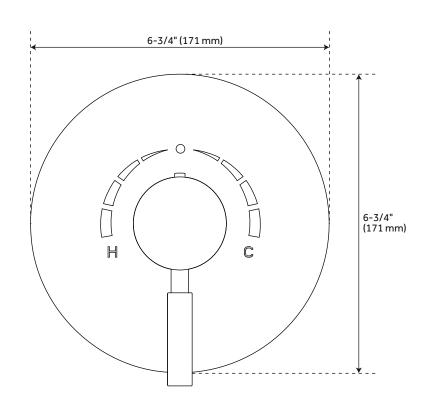
PAGE 3 Code: SH6020, SH6040



THERMOSTATIC TRIM

SKU: 949089





FEATURES

Width: 6-3/4" Height: 6-3/4" Depth: 3-3/8"

Wall Thickness Range: 1" to 1-3/4"

CODES/STANDARDS

cUPC
ASME A112.18.1/CSA B125.1
ADA compliant (when installed according to ADA standards)
Massachusetts Accepted

PRODUCT IMAGE





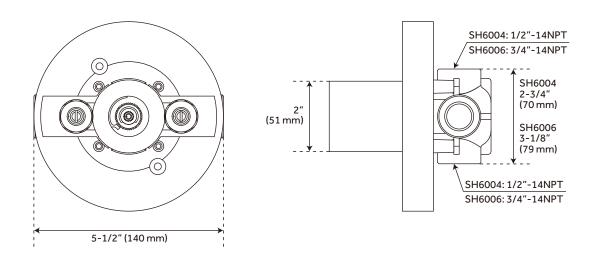
All dimensions and specifications are nominal and may vary. Use actual products for accuracy in critical situations.

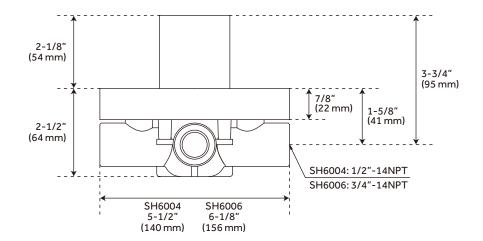
PAGE 4 Code: SHED9009



OPTIONAL THERMOSTATIC VALVE WITH 1/2" -OR- 3/4" CONNECTION

SKU: 949089





FEATURES

Bronze Valve Body
Ceramic Cartridge
Integral Water Stops and
Check Valve
Recommended Valve Installation
Depth 1-5/8" to 2-3/8"
Must Be Installed in Accordance
With Provided Installation
Instructions

CODES/STANDARDS

cUPC ASME A112.18.1/CSA B125.1 ASSE 1016 Type T Massachusetts Accepted

PRODUCT IMAGE





 $All\ dimensions\ and\ specifications\ are\ nominal\ and\ may\ vary.\ Use\ actual\ products\ for\ accuracy\ in\ critical\ situations.$

PAGE 5 Code: SH6004, SH6006