PROVINCETOWN

IN-WALL SHOWER VOLUME CONTROL

SKU: 948543



CONTENTS

VOLUME CONTROL PAGE 2 VALVE PAGE 3

FEATURES

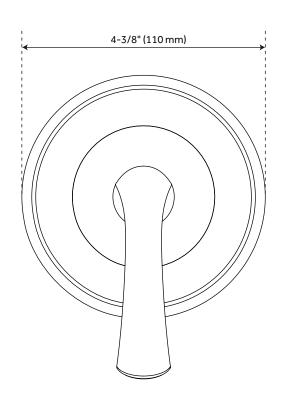
Material: Brass
Shape: Round
Handle Type: Lever
Assembly Required: No
Installation Type: Wall
Mounting Hardware Included: Yes
For Proper Installation, Requires Use of a
Thermostatic Valve and Trim
Optional Rough-in Valve

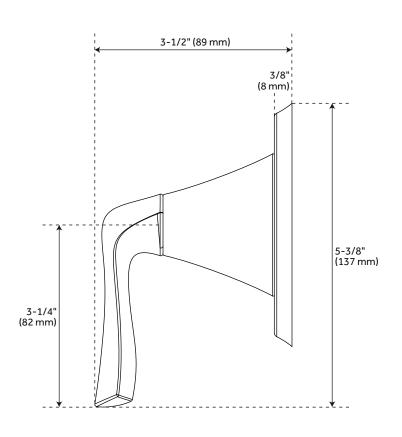
REVISED 10/05/2020

PROVINCETOWN

IN-WALL SHOWER VOLUME CONTROL

SKU: 948543





FEATURES

Diameter: 4-3/8" Height: 5-3/8" Depth: 3-1/2"

CODES/STANDARDS

cUPC ASME A112.18.1/CSA B125.1 ICC/ANSI A117.1 (when installed according to ADA standards) Massachusetts Accepted

PRODUCT IMAGE





 $All \ dimensions \ and \ specifications \ are \ nominal \ and \ may \ vary. \ Use \ actual \ products \ for \ accuracy \ in \ critical \ situations.$

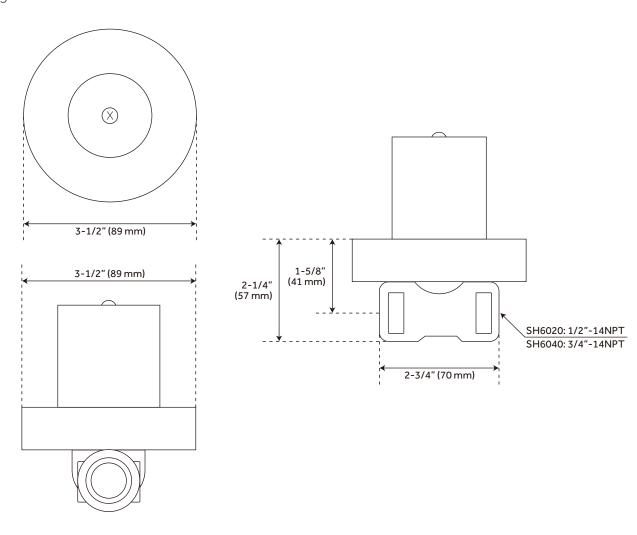
PAGE 2 CODE: SHPR9007N



PROVINCETOWN

OPTIONAL VOLUME CONTROL VALVE WITH 1/2" - OR - 3/4" CONNECTION

SKU: 948543



FEATURES

Bronze Valve Body Ceramic Cartridge Recommended Valve Installation Depth 1-5/8" to 2-3/8"

CODES/STANDARDS

cUPC ASME A112.18.1/CSA B125.1 Massachusetts Accepted

PRODUCT IMAGE





 $All \ dimensions \ and \ specifications \ are \ nominal \ and \ may \ vary. \ Use \ actual \ products \ for \ accuracy \ in \ critical \ situations.$

PAGE 3 CODE: SH6020, SH6040