THERMOSTATIC SHOWER VALVE WITH VOLUME CONTROL HANDLE

SKU: 948559



CONTENTS

VOLUME CONTROL	 PAGE 2
VOLUME CONTROL VALVE	 PAGE 3
THERMOSTATIC TRIM	 PAGE 4
THERMOSTATIC V/ALV/E	PAGE 5

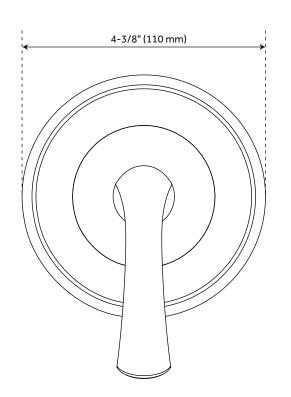
FEATURES

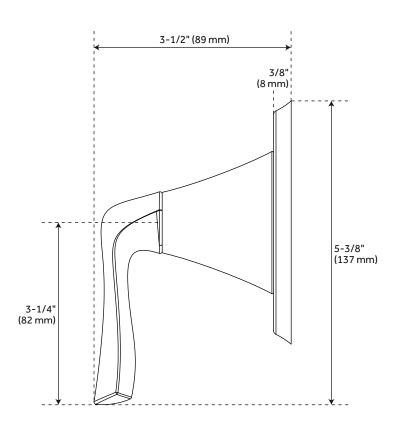
Material: Brass
Shape: Round
Handle Type: Lever
Assembly Required: No
Installation Type: Wall Mount
Mounting Hardware Included: Yes
Factory-Calibrated Comfort Setting at 104
Degrees Fahrenheit
Thermostatic Technology Keeps Shower
Temperature Within 1 Degree Celsius

REVISED 10/05/2020

IN-WALL SHOWER VOLUME CONTROL

SKU: 948559





FEATURES

Diameter: 4-3/8" Height: 5-3/8" Depth: 3-1/2"

CODES/STANDARDS

cUPC ASME A112.18.1/CSA B125.1 ICC/ANSI A117.1 (when installed according to ADA standards) Massachusetts Accepted

PRODUCT IMAGE



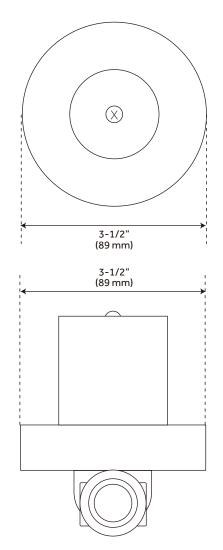


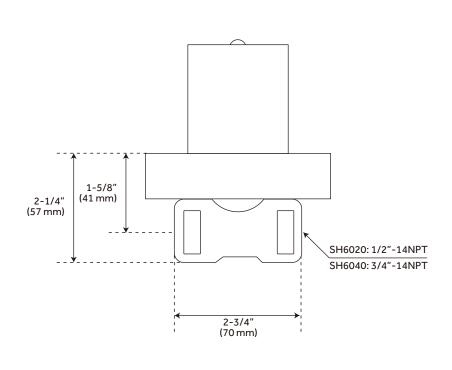
 $All \ dimensions \ and \ specifications \ are \ nominal \ and \ may \ vary. \ Use \ actual \ products \ for \ accuracy \ in \ critical \ situations.$

PAGE 2 CODE: SHPR9007

OPTIONAL VOLUME CONTROL VALVE WITH 1/2" -OR- 3/4" CONNECTION

SKU: 948559





FEATURES

Bronze Valve Body Ceramic Cartridge Recommended Valve Installation Depth 1-5/8" to 2-3/8"

CODES/STANDARDS

cUPC ASME A112.18.1/CSA B125.1 Massachusetts Accepted

PRODUCT IMAGE



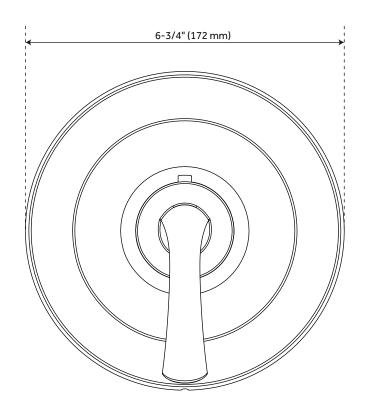


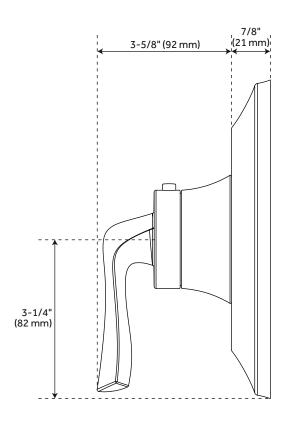
All dimensions and specifications are nominal and may vary. Use actual products for accuracy in critical situations.

PAGE 3 CODE: SH6020, SH6040

THERMOSTATIC SHOWER VALVE TRIM KIT

SKU: 948559





FEATURES

Diameter: 6-3/4" Depth: 4-1/2"

CODES/STANDARDS

cUPC ASME A112.18.1/CSA B125.1 Massachusetts Accepted

PRODUCT IMAGE



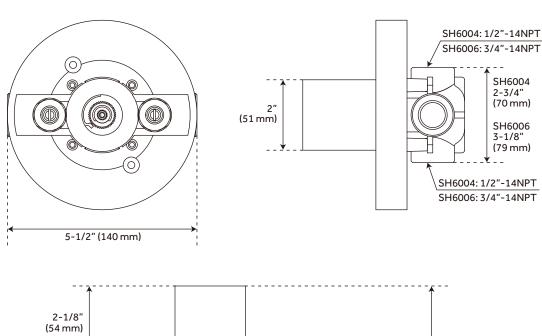


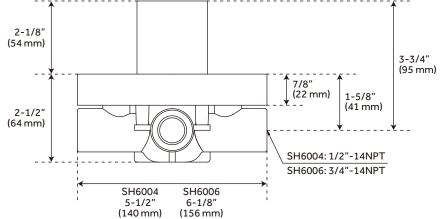
 $All \ dimensions \ and \ specifications \ are \ nominal \ and \ may \ vary. \ Use \ actual \ products \ for \ accuracy \ in \ critical \ situations.$

PAGE 4 CODE: SHPR9009

OPTIONAL THERMOSTATIC VALVE WITH 1/2" -OR- 3/4" CONNECTION

SKU: 948559





FEATURES

Bronze Valve Body
Ceramic Cartridge
Integral Water Stops and
Check Valve
Recommended Valve Installation
Depth 1-5/8" to 2-3/8"
Must Be Installed in Accordance
With Provided Installation
Instructions

CODES/STANDARDS

cUPC ASME A112.18.1/CSA B125.1 ASSE 1016 Type T Massachusetts Accepted

PRODUCT IMAGE





 $All \, dimensions \, and \, specifications \, are \, nominal \, and \, may \, vary. \, Use \, actual \, products \, for \, accuracy \, in \, critical \, situations.$

PAGE 5 Code: SH6004, SH6006