TUBULAR HAND SHOWER AND SLIDE BAR WITH HOSE

SKU: 949071



CONTENTS

| HAND SHOWER | PAGE 2 |
|-------------|------------|
| SLIDE BAR | PAGE 3 |
| HOSE | PAGE 4 |

FEATURES

Features: Hand Shower Included Assembly Required: No Installation Type: Wall Mount Mounting Hardware Included: Yes Water Connection Included: Yes Metal Bar and Mounting Posts Adjustable Angle For Hand Shower M

Adjustable Angle For Hand Shower Mount Single Function Hand Shower (Full Spray)

Easy-Clean Spray Nozzles

Hand Shower Includes Backflow Prevention 60" - 72" Stretchable Metal Shower Hose

Double Spiral Constructed Hose

Metal Conical Nut

Maximum Flow Rate: 1.8 gpm (6.8L/min) max @ 80 psi


SIGNATURE HARDWARE Lifetime Warranty

See website for detailed warranty information.

TUBULAR HAND SHOWER

SKU: 949071





FEATURES

Material: ABS Shape: Round Length: 1-1/16" Width: 1-1/16" Height: 8-7/8"

CODES/STANDARDS

cUPC
ASME A112.18.1/CSA B125.1
ADA compliant (when installed according to ADA standards)
ASME A112.18.3
WaterSense



Massachusetts Accepted

 $All\ dimensions\ and\ specifications\ are\ nominal\ and\ may\ vary.\ Use\ actual\ products\ for\ accuracy\ in\ critical\ situations.$

SIGNATURE HARDWARE LIFETIME WARRANTY

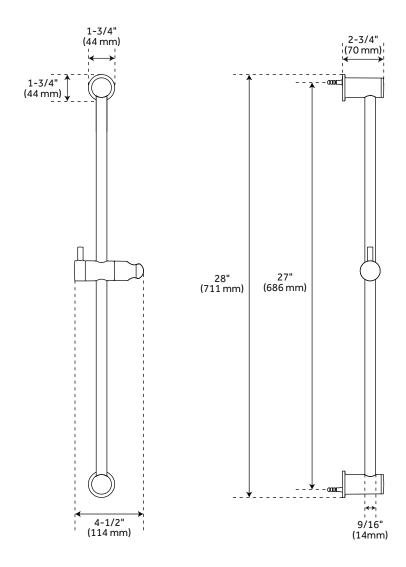
See website for warranty information



PAGE 2 Code: SHHS4030GBN/SHHS4030GCP



SLIDE BAR SKU: 949071



FEATURES

Material: Brass Handle Type: Lever Length: 4-1/2" Width: 2-3/4" Height: 28" Base Plate Height: 1-3/4" Base Plate Width: 1-3/4"

SIGNATURE HARDWARE LIFETIME WARRANTY

See website for warranty information



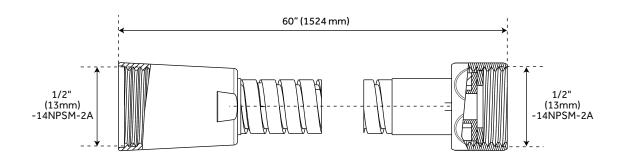
PAGE 3 Code: SHSB3040BN/SHSB3040CP

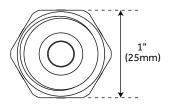
 $All\ dimensions\ and\ specifications\ are\ nominal\ and\ may\ vary.\ Use\ actual\ products\ for\ accuracy\ in\ critical\ situations.$



METAL HAND SHOWER HOSE

SKU: 949071





FEATURES

Length: 60" Width: 1/2" NPT Connection: 1/2"

CODES/STANDARDS

cUPC ASME A112.18.1/CSA B125.1 Massachusetts Accepted

SIGNATURE HARDWARE LIFETIME WARRANTY

See website for warranty information



PAGE 4 Code: SHH1010BN/SHH1010CP

All dimensions and specifications are nominal and may vary. Use actual products for accuracy in critical situations.

