Product information presented here reflects conditions at time of publication. Consult factory regarding discrepancies or inconsistencies.



Zoeller Family of Water Solutions

MAIL TO: P.O. BOX 16347 • Louisville, KY 40256-0347 SHIP TO: 3649 Cane Run Road • Louisville, KY 40211-1961 (502) 778-2731 • 1 (800) 928-PUMP • FAX (502) 774-3624 SECTION: 6.10.446 FM2835 0414 Supersedes New

visit our web site: www.zoeller.com

REPLACEMENT PARTS LIST FOR MODELS:

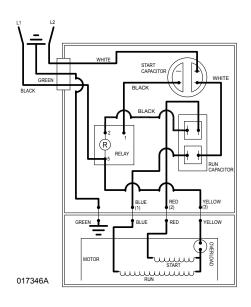
N202 NONAUTOMATIC 115V WM202 AUTOMATIC 115V

Consult factory for all other models.

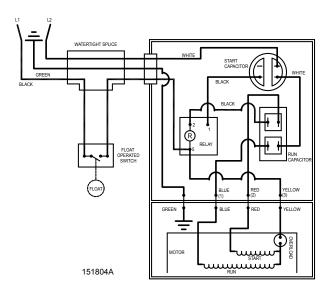
TO ORDER REPLACEMENT PARTS:

PLEASE FURNISH THE FOLLOWING INFORMATION:

- · Model number
- · Part number of pump
- · Part number and description of part



WIRING DIAGRAM FOR MODELS "N202-C" 4/10 thru Current



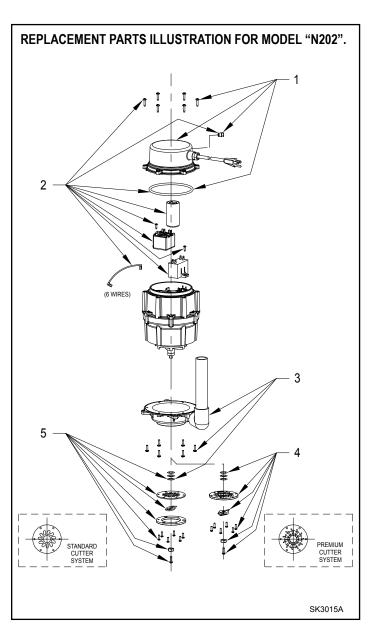
WIRING DIAGRAM FOR MODELS
"WM202-A"
6/12 thru Current

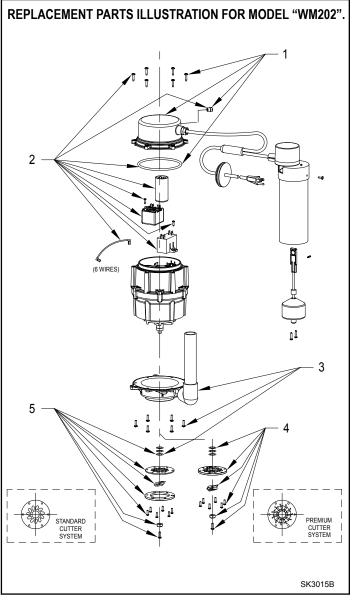
REPLACEMENT PARTS LIST FOR MODEL "N202".

	N202-C			
REF NO.	DESCRIPTION	QTY	NOTES	4/10 thru Current
1	Cover & cord asm.	1		153046
2	Electrical kit	1		153047
3	Pump housing kit	1		153053
4	Cutter kit/Premium system	1		153049
5	Cutter kit/Standard system	1		153052

REPLACEMENT PARTS LIST FOR MODEL "WM202".

	WM202-A			
REF NO.	DESCRIPTION	QTY	NOTES	6/12 thru Current
1	Cover & cord asm./White Cord	1		153055
2	Electrical kit	1		153047
3	Pump housing kit	1		153053
4	Cutter kit/Premium system	1		153049
5	Cutter kit/Standard system	1		153052







MAIL TO: P.O. BOX 16347 • Louisville, KY 40256-0347 SHIP TO: 3649 Cane Run Road • Louisville, KY 40211-1961 (502) 778-2731 • 1 (800) 928-PUMP • FAX (502) 774-3624

Your Peace of Mind is Our Top Priority®

visit our web site: www.zoeller.com