
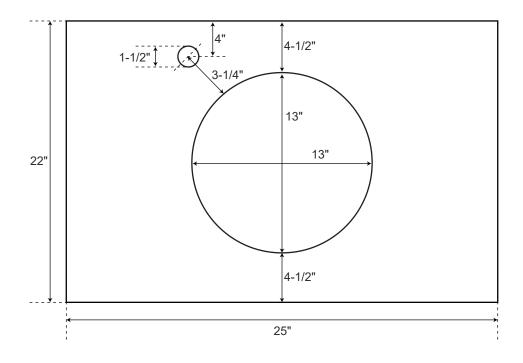


25" Stone

Vanity Top with Semi-Recessed Sink





Approximate Weights

Granite	60 – 65 lbs.
Marble	60 – 65 lbs.
Quartz	55 – 60 lbs.

^{*} Measurements are approximate. It is recommended to have the product at the job site before finalizing plumbing.





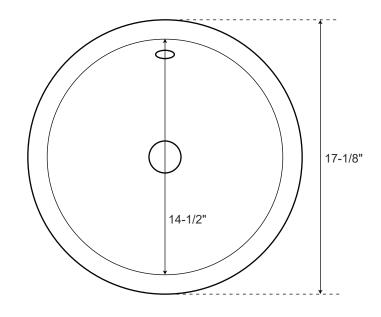
SPECIFICATIONS

Overall Dimensions	17-1/8" diameter x 6" H
Basin Dimensions	14-1/2" diameter
Above Counter Height	3-1/2"
Water Depth	2-3/8" to overflow
Drain Hole	1-1/2" diameter


All measurements are approximate

Optional Porcelain Semi-Recessed Sink

Top



Front



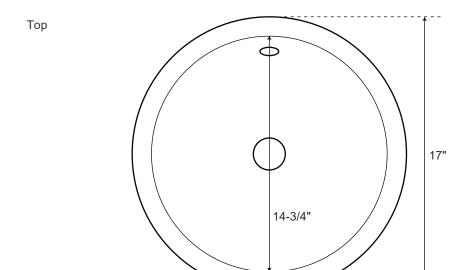


SPECIFICATIONS

Overall Dimensions	17" diameter x 6-5/8" H
Basin Dimensions	14-3/4" diameter
Above Counter Height	3-1/2"
Water Depth	6-1/4" to rim
Drain Hole	1-1/2" diameter

Optional
Copper
Semi-Recessed Sink

All measurements are approximate



Front

