
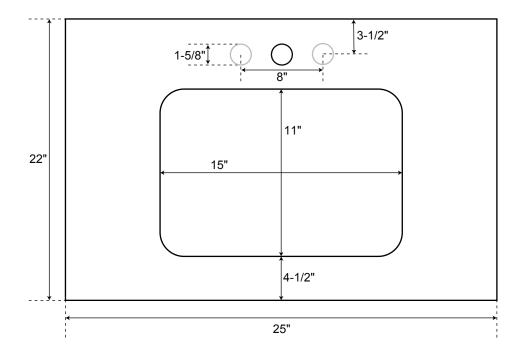


25" Stone

Vanity Top with Rectangular Undermount Sink





Approximate Weights

Granite	55 – 60 lbs.
Marble	50 – 55 lbs.
Quartz	55 lbs.

* Measurements are approximate. It is recommended to have the product at the job site before finalizing plumbing.



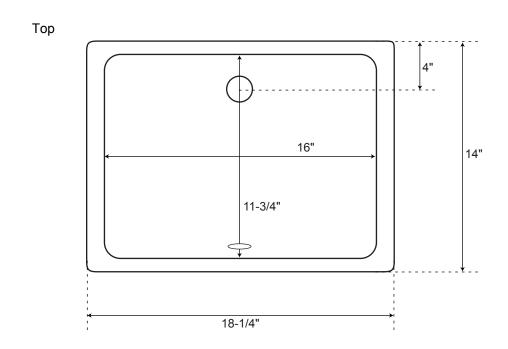


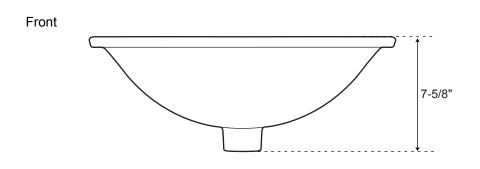
SPECIFICATIONS

Overall Dimensions	18-1/4" L x 14" W (front to back) x 7-5/8" H
Basin Dimensions	16" L x 11-3/4" W (front to back)
Water Depth to Rim	6"
Water Depth to Overflow	4-1/2"
Drain Hole	1-1/2"

Rectangular
Porcelain
Undermount Sink

All measurements are approximate.







SPECIFICATIONS

Overall Dimensions	18-1/8" L x 14" W (front to back) x 6" H
Basin Dimensions	16" L x 12" W (front to back)
Water Depth	5-1/2" to Rim
Drain Hole	1-1/2"
Rim	1"

Rectangular Copper Undermount Sink

All measurements are approximate.

