

24,000 BTU/H WALL MOUNTED IDU

SUBMITTAL COVER SHEET


PROJECT NAME _____

LOCATION __

ENGINEER

CONTRACTOR

SUBMITTED BY



CAPACITIES				
Cooling Capacity (BTU/hr)	Rated	24000		
Heating Capacity (BTU/hr)	Rated	25000		
ELECTRICAL DATA				
Voltage/Phase/Frequency	208–230V, 1 Phase, 60 Hz			
LINE SET REQUIREMENTS				
Connection Type	Flare			
Liquid	Ø3/8" (Ø9.52mm)			
Gas	Ø5/8" (Ø16mm)			
	Ø5/8" (Ø16mm)			
Drain Port O.D. / Drain Hose I.D.		111)		

INDOOR UNIT FAN DATA			
Air Flow (CFM)	Low	324	
	Medium	471	
	High	618	
Туре	DC		
RLA	0.45		
Sound Pressure (dB(A))	Low	33	
	Medium	42	
	High	47.5	

INDOOR UNIT DIMENSIONS				
Unit Dimensions	Width	42 1/2"		
	Depth	8 7/8"		
	Height	13 3/16"		
Carton Dimensions	Width	45 1/2"		
	Depth	12 5/8"		
	Height	16 5/16"		
Net Weight	31 lbs.			
Gross Weight	38.0 lbs.			

PRODUCT FEATURES

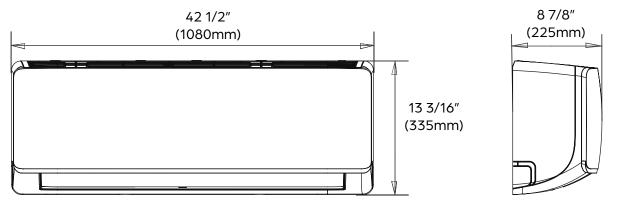
- Wireless Remote Control with "Follow Me" Technology
- Auto Restart
- Auto Changeover
- 24-hour Timer
- Self Clean Function



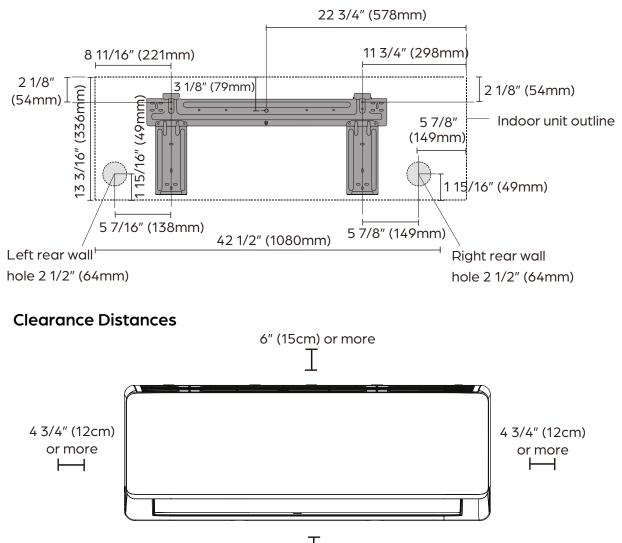


DIMENSIONS - DRAW24F1A

Unit Dimensions



Mounting Plate Dimensions



Specifications are subject to change without notice. © 2021 Ferguson Enterprises LLC www.durastar.com 7'6" (2.3m) or more