



36,000 BTU/H MULTI-ZONE HEAT PUMP SYSTEM

SUBMITTAL COVER SHEET





CAPACITIES		DUCTLESS	DUCTED
	Rated ¹	36000	30000
Cooling Capacity (BTU/hr)	Minimum	10800	9900
	Maximum	38800	38000
	Rated ²	36000	30000
Heating Capacity (BTU/hr)	Minimum	11000	7600
	Maximum	37900	43000

EFFICIENCY DATA	DUCTLESS	DUCTED
SEER	22.5	21.0
EER	10.9	10.0
HSPF	10.3	10.0

PRODUCT FEATURES

- Variable Speed Inverter Compressor
- Included Base Pan Heater
- Auto Restart

OUTDOOR TEMPERATURE OPERATION		
Cooling	–13 °F – 122 °F (–25 °C – 50 °C)	
Heating	–13 °F – 86 °F (–25 °C – 30 °C)	

ELECTRICAL DATA	DUCTLESS DUCTED	
Voltage/Phase/Frequency	208–230V, 1 Phase, 60 Hz	
Voltage Range	187-253V	
Recommended Breaker (Amps)	45	
Minimum Circuit Ampacity (Amps)) 30	
Minimum Wire Size	16 AWG	
Rated Current - Cooling (Amps) ¹	13.6	15.7
Rated Current - Heating (Amps) ²	² 13.5 13.2	

¹Measured at 95 °F.

 $^{\rm 2}$ Measured at 47 °F.





36,000 BTU/H MULTI-ZONE HEAT PUMP SYSTEM

Г

SPECIFICATIONS - DRA4U36M1A

SYSTEM DATA		
Refrigerant Type	R-410A	
Refrigerant Charge (oz.)	105.8	
Oil Type	VG74	
Oil Charge (oz.)	22.65 (670 ml)	
Design Pressure (PSIG)	550/340	

LINE SET REQUIREMENTS		
Connection Type	Flare	
Liquid	4 x Ø1/4" (Ø6.35mm)	
Gas	3 x Ø3/8" (Ø9.52mm) 1 x Ø1/2" (Ø12.7mm)	
Pre-Charge Length	98'	
Maximum Length (all indoor units)	262'	
Maximum Length (one indoor unit)	115'	
Minimum Length (one indoor unit)	10'	
Max. Height Differential between indoor and outdoor unit	49'	
Max. Height Differential between indoor units	33'	
Additional Refrigerant (oz/ft)	0.16	

OUTDOOR UNIT FAN DATA		
Speed (r/min)	Low	600
	Medium	750
	High	900
Туре	DC	
RLA (A)	1.39	

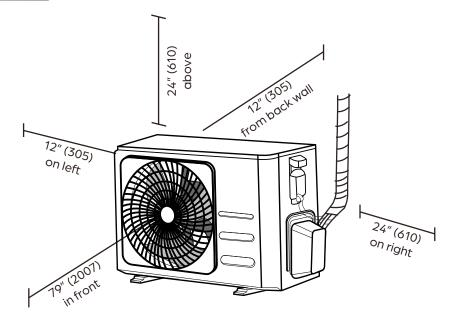
SOUND PRESSURE (dB(A))	
Airflow (CFM)	2147
Sound Pressure (dB(A))	62.3

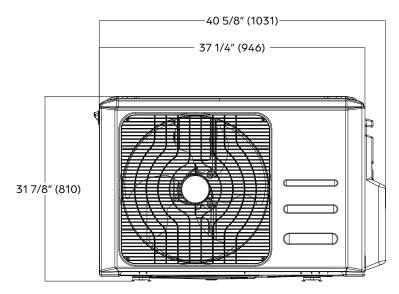
OUTDOOR UNIT DIMENSIONS		
Unit Dimensions	Width	37 1/4"
	Depth	16 1/8"
	Height	31 7/8"
Carton Dimensions	Width	42 5/8"
	Depth	19 1/2"
	Height	34 13/16"
Net Weight	156.5 lbs.	
Gross Weight	167.6 lbs.	

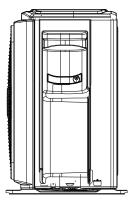


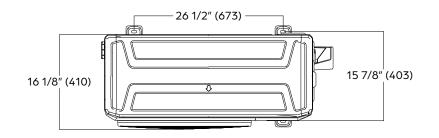
36,000 BTU/H MULTI-ZONE HEAT PUMP SYSTEM

ODU DIMENSIONS - DRA4U36M1A









ΝΟΤΕ

Illustrations in this document are for explanatory purposes. The actual shape of your mini-split equipment may vary slightly.