PROVINCETOWN

PRESSURE BALANCE SHOWER VALVE TRIM SKU: 948894



CONTENTS

TRIM	 PAGE 2
ROUGH-IN VALVE	 PAGE 3

FEATURES

Shape: Round Handle Type: Lever Features: Pressure-Balanced Assembly Required: No Installation Type: Wall Metal Handle **Optional Rough-in Valve:** Pressure Balance Valve With Integral Stops One-Piece Cartridge Design for Ease of Maintenance Back-to-Back Capability Ceramic Disc Valve Cartridge Cast Bronze Valve Body Adjustable Temperature Limit Stop Quick Remove Plaster Guard Easy Mounting Brackets

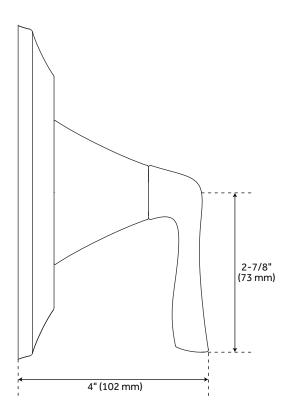
REVISED 04/06/2021

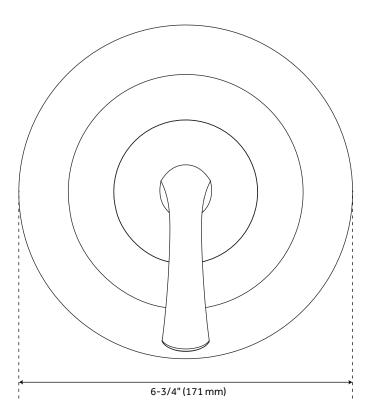
(ISI) SIGNATURE HARDWARE

PROVINCETOWN

PRESSURE BALANCE SHOWER VALVE TRIM

SKU: 948894





FEATURES

Material: Brass Width: 6-3/4" Height: 6-3/4" Depth: 4" Connection: 1/2" NPT

CODES/STANDARDS

cUPC ASME A112.18.1/CSA B125.1 ICC/ANSI A117.1 (when installed according to ADA standards) Massachusetts Accepted

PRODUCT IMAGE





All dimensions and specifications are nominal and may vary. Use actual products for accuracy in critical situations.

PAGE 2 Code: SHPR8010

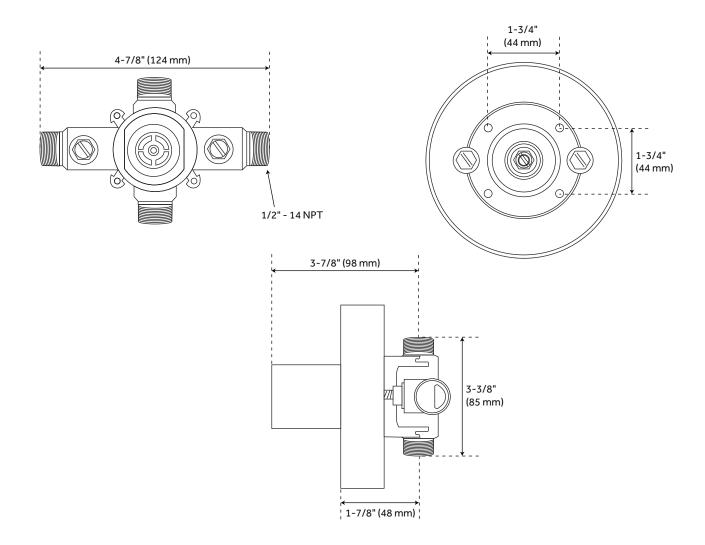
(ISI) SIGNATURE HARDWARE

See Website For Warranty Information www.signaturehardware.com/warranty

www.signaturehardware.com

PROVINCETOWN

OPTIONAL PRESSURE BALANCE TUB & SHOWER ROUGH-IN VALVE SKU: 948894



FEATURES

Pressure Balance Valve With Integral Stops One-Piece Cartridge Design for Ease of Maintenance Back-to-Back Capability Ceramic Disc Valve Cartridge Cast Bronze Valve Body Adjustable Temperature Limit Stop Quick Remove Plaster Guard Easy Mounting Brackets Connection: 1/2" - 14 NPT

CODES/STANDARDS

cUPC ASME A112.18.1/CSA B125.1 ASSE 1016 Type P Massachusetts Accepted

PRODUCT IMAGE





All dimensions and specifications are nominal and may vary. Use actual products for accuracy in critical situations.

PAGE 3 Code: SH4001

ISI) SIGNATURE HARDWARE

See Website For Warranty Information www.signaturehardware.com/warranty

www.signaturehardware.com