## STONEHOUSE 3-LIGHT OUTDOOR ENTRANCE WALL SCONCE - SMOOTH BRONZE

SKU: 944723



CODES/STANDARDS UL 1598 / CSA C22.2 No 250.0

## FEATURES

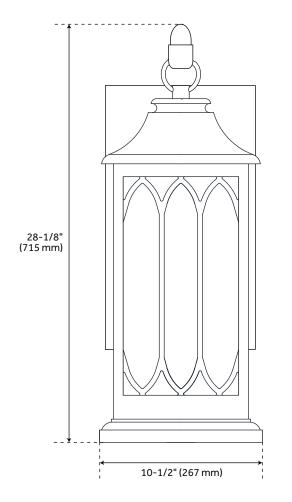
Installation Type: Wall Mount **Design: Traditional** Material: Aluminum Base Plate Length: 1-1/4" Base Plate Height: 17-5/8" Mounting Hardware Included: Yes **Reversible Mounting: No** Shade Finish: Clear Shade Material: Glass Number of Bulbs: 3 Base Plate Width: 7" Base Plate Depth: 1-1/4" Location Type: Suitable for Wet Locations Bulbs Included: No Bulb Type: Candelabra E-12 Wattage per Bulb: 60

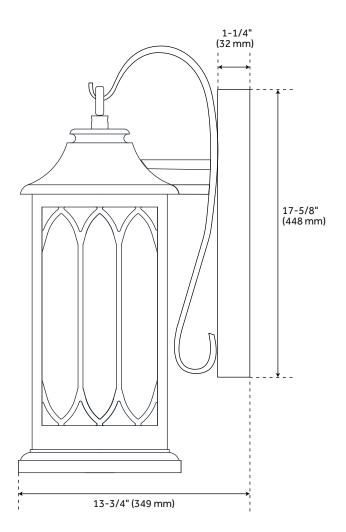
> Code: REVISED 12/28/2021

See Website For Warranty Information signaturehardware.com/warranty

## STONEHOUSE 28" 3-LIGHT OUTDOOR ENTRANCE WALL SCONCE

SKU: 944723





All dimensions and specifications are nominal and may vary. Use actual products for accuracy in critical situations.

Code: PHEL4802

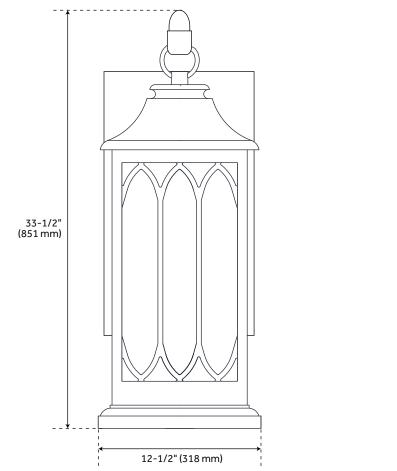
ISI) SIGNATURE HARDWARE

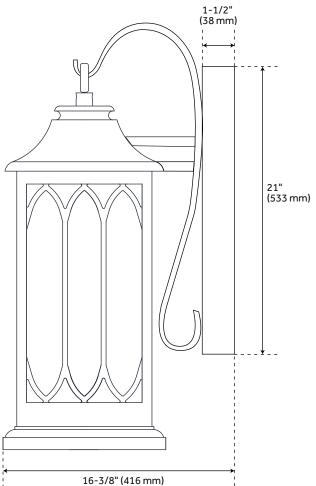
See Website For Warranty Information signaturehardware.com/warranty

signature hardware.com

## STONEHOUSE 33" 3-LIGHT OUTDOOR ENTRANCE WALL SCONCE

SKU: 944723





All dimensions and specifications are nominal and may vary. Use actual products for accuracy in critical situations.

Code: PHEL4803

(ISI) SIGNATURE HARDWARE

See Website For Warranty Information signaturehardware.com/warranty

signature hardware.com