

Tankless Water Heaters

PROLINE® XE GAS TANKLESS WITH X3™ SCALE PREVENTION TECHNOLOGY

Takagi has combined water heating and treatment in a product designed to revolutionize tankless water heating. Our new condensing gas tankless line features X3 Technology that extends life on the unit up to 3 times longer.

X3 SCALE PREVENTION TECHNOLOGY (PATENT PENDING)

- No annual descaling required
- Extends life of unit up to 3 times longer
- · Maintains like-new performance longer

ENERGY STAR® QUALIFIED

DURABLE HEAT EXCHANGER

- Primary heat exchanger is constructed of a commercial-grade copper that is more resilient to erosion. Copper is 25x better at heat transfer than stainless steel thus stabilizing outgoing water temperatures quicker.
- Secondary Heat Exchanger is made of Type 316L Stainless Steel to protect against corrosion

QUALIFIED AS LEAD FREE UNDER THE SAFE DRINKING WATER ACT

SAFETY FEATURES

- Exhaust & Water Temperature Safety Control
- Overheat Cut-Off Fuse
- Air-Fuel Ratio (AFR) Sensor

INTERNAL FREEZE PROTECTION SYSTEM

POWER DIRECT VENT DESIGN

- Category III or IV venting can be used
- Exhaust, 3" PVC up to 70'; 4" PVC up to 100'.
- Provides flexible venting with PVC, CPVC, polypropylene, or ABS Pipe for Intake and Exhaust (solid core only)

ACCESSORIES

- Pipe Cover
- Neutralizer Kit
- X3 Freeze Protection Kit
- Concentric Termination
- Recess Box

WARRANTY

- No hard water exclusions
- 15-year limited warranty on heat exchanger in residential applications
- 5-year limited warranty on all parts in residential applications
- 1-year limited warranty on heat exchanger and parts in commercial applications
- For complete information, consult written warranty or go to takagi.com

INDOOR



TK-540X3-NIH

OUTDOOR



TK-540X3-NEH











ANSI Z21.10.3 • CSA 4.3



Tankless Water Heaters

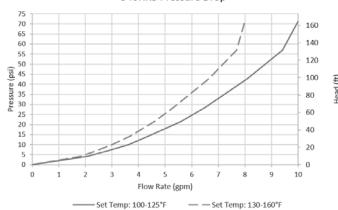
CONDENSING TANKLESS WITH X3™ SCALE PREVENTION TECHNOLOGY

| MODEL NUMBER | TYPE | GAS CONSUMPTION INPUT | | SUPPLY GAS PRESSURE | | | MAXIMUM | | | |
|----------------|---------|-----------------------|------------------|---------------------|---------------------|------|---------|--|--|--|
| | | MINIMUM BTU/H | MAXIMUM BTU/H | MINIMUM IN. W.C. | MAXIMUM IN. W.C. | UEF | GPM* | | | |
| INDOOR MODELS | | | | | | | | | | |
| TK-540X3-NIH | Natural | 15,000 | 199,000 | 4.0 | 10.5 | 0.93 | 10 | | | |
| TK-540X3-PIH | Propane | 13,000 | 199,000 | 8.0 | 14.0 | 0.93 | 10 | | | |
| OUTDOOR MODELS | | | | | | | | | | |
| TK-540X3-NEH | Natural | 15,000 | 199,000 | 4.0 | 10.5 | 0.95 | 10 | | | |
| TK-540X3-PEH | Propane | 13,000 | 199,000 | 8.0 | 14.0 | 0.95 | 10 | | | |

| MODEL NUMBER | HOT/COLD CONNECTIONS | GAS CONNECTION | DIMENSIONS IN INCHES | | | | APPROX. | | | |
|----------------|-------------------------|-------------------|----------------------|--------|--------|-----------------------|--------------------------|--|--|--|
| | | | HEIGHT | WIDTH | DEPTH | HEIGHT WITH CARTRIDGE | SHIPPING WEIGHT (LBS) | | | |
| INDOOR MODELS | | | | | | | | | | |
| TK-540X3-NIH | 3/4" NPT | 3/4" NPT | 23-5/8 | 17-3/4 | 11-1/4 | 35-9/16 | 72.9 | | | |
| TK-540X3-PIH | 3/4" NPT | 3/4" NPT | 23-5/8 | 17-3/4 | 11-1/4 | 35-9/16 | 72.9 | | | |
| OUTDOOR MODELS | | | | | | | | | | |
| TK-540X3-NEH | 3/4" NPT | 3/4" NPT | 23-5/8 | 17-3/4 | 11-1/4 | 35-9/16 | 72.4 | | | |
| TK-540X3-PEH | 3/4" NPT | 3/4" NPT | 23-5/8 | 17-3/4 | 11-1/4 | 35-9/16 | 72.4 | | | |

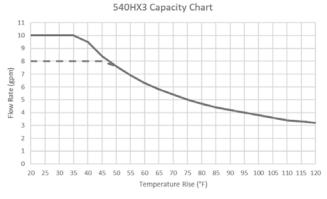
¹⁵⁻¹⁵⁰ PSI Water Pressure. 40 PSI or above recommended for maximum flow.

540HX3 Pressure Drop



.

Max flow is 8 gpm when set temp above 125°F



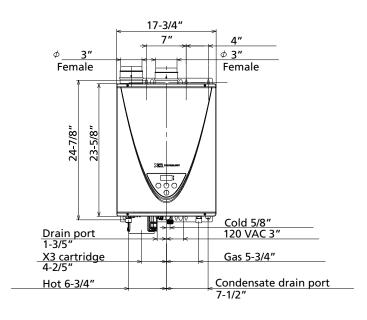
^{*}Current numbers based on factory testing; 0.5 GPM for activation; 0.4 GPM required for continuous fire after initial ignition.

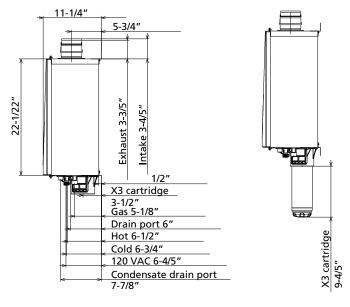
Indoor models are certified from sea level to 10,100 ft. elevations. Outdoor models are certified from sea level to 6,000 ft. elevation.



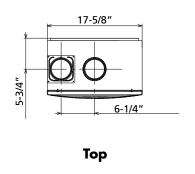
Tankless Water Heaters

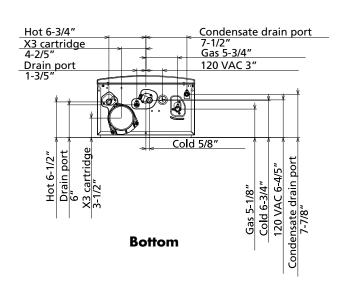
OUTPUT TEMPERATURE CHART





Front SIDE

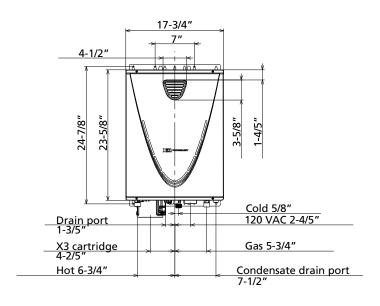




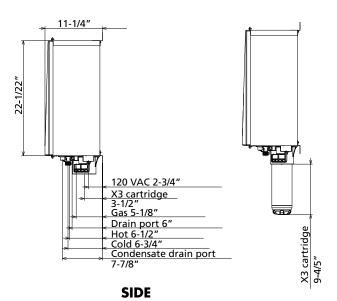


Tankless Water Heaters

OUTPUT TEMPERATURE CHART

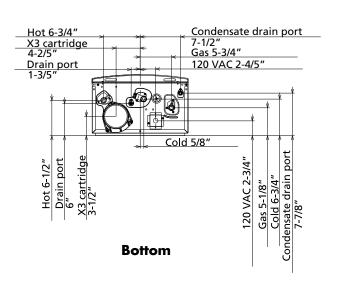


Front



17-5/8"

Top





Tankless Water Heaters

SUGGESTED SPECIFICATION FOR TK-540X3-NIH OR TK-540X3-NEH

The fully modulating, on-demand, condensing gas fired tankless water heater(s) shall be Takagi Tankless Water Heater model TK-540X3-NIH or TK-540X3-NEH, having a maximum input rating of 199,000 Btu/h and available in NG or LP. The heater shall have ¾ in. male NPT water and gas connections. The inlet gas supply pressures shall be 4.0 in. WC (min.) up to 10.5 in. WC (max.) for NG and 8.0 in. WC (min.) up to 14 in. WC (max.) for LP. The water heater shall have the integrated X3 Scale Prevention Technology to prevent scaling of the heat exchangers. The indoor heater(s) shall incorporate an integrated temperature controller that will provide diagnostic information, fault history, and heater set temperature. The outdoor heater shall be factory supplied with a temperature remote, 100209924, that can be installed up to 400 ft. from the heater using 20 gauge (minimum) control wire. The temperature remote shall provide diagnostic information, fault history, and heater set temperature. The heater shall operate using 120 V / 60 Hz power source. The indoor heater will incorporate a factory installed power cord.

The indoor heater shall be vented with 3" or 4" diameter schedule 40 PVC (solid core), CPVC, ABS, polypropylene or category IV vent pipe with a length not to exceed 70 ft. (equivalent) for 3" vent or 100 ft. (equivalent) for 4" vent, terminating horizontally or vertically. The intake pipe may use material such as PVC, CPVC, ABS, aluminum, or Category IV pipe and cannot exceed 70 ft. (equivalent) for 3" vent or 100 ft. (equivalent) for 4" vent.

The water heater shall use a commercial grade copper alloy, fin tube primary heat exchanger with quick release brass or bronze waterways. The secondary heat exchanger shall be constructed from stainless steel 316L. The heater shall be controlled by an onboard solid-state printed circuit board which uses the following factory installed components: thermistors to monitor inlet & outlet water temperature and exhaust temperature; a flow sensor to measure flow rate; a flame sensor to monitor combustion; an air-fuel ratio rod to measure and adjust operation in order to maintain optimal combustion efficiency. The heater also consists of inline fusing and surge absorbers for electrical surge protection, an electronic spark igniter, aluminized stainless steel burners, hi-limit temperature switches to monitor water and exhaust temperatures, modulating gas valve, an overheat cutoff fuse, ceramic heating blocks to protect the heat exchanger and water piping. The indoor heater shall incorporate auto-fire system for additional freeze protection. The indoor model shall include an exhaust temperature monitoring system using an exhaust thermistor and automatic hi-limit switch to maintain safe exhaust temperatures for sch. 40 PVC. The heater shall have a built-in condensate trap for the secondary heat exchanger The heater shall incorporate a condensate drain blockage detector to provide safe operations and prevent overflow.

The heater shall be design certified by CSA according to CSA/ANSI Z21.10.3 • CSA 4.3, approved for sale in the United States, ENERGY STAR® qualified, has a minimum uniform energy factor of 0.93, meets the energy efficiency requirements of the U. S. Department of Energy and ASHRAE 90.1, complies with SCAQMD Rule 1146.2 and other air quality districts with similar requirements for low NOx emissions of 14 ng/J or 20 ppm.