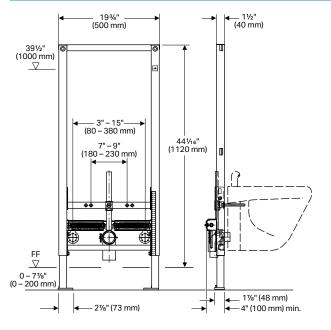
Systems for Wall-Hung Bidets

Geberit Duofix Carriers

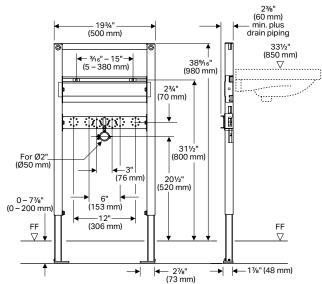
Model No.	Description	List Price		
111.520.00.1	Carrier frame, standard height	\$557.00		



System for Wall-Hung Lavatories

Geberit Duofix Carrier

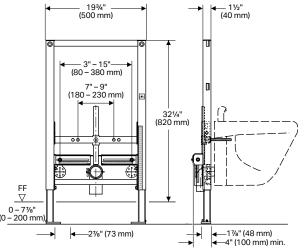
Model No.	Description	List Price		
111.490.00.1	Carrier frame, short height (matches 111.012.00.1)	\$256.00		



NOTES:

- 1. Geberit Duofix Carrier for 2-hole wall-hung lavatory fixtures only
- 2. Refer to → geberit.us for latest list of code-approved compatible lavatory fixtures

111.524.00.1 Carrier frame, short height (matches 111.012.00.1) \$557.00



NOTES:

- 1. Geberit Duofix Carrier for 2-hole wall-hung bidet fixtures only
- 2. Refer to → geberit.us for latest list of code-approved compatible bidet fixtures

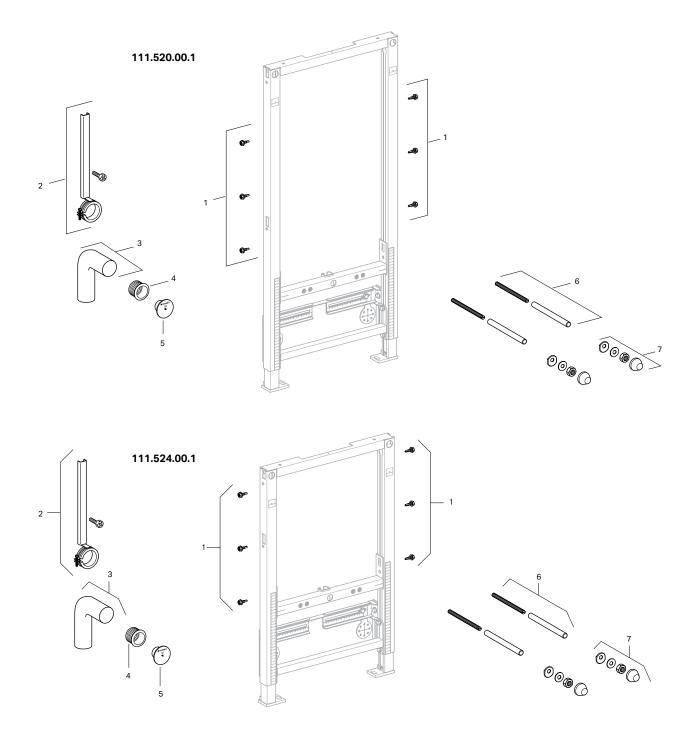
Note: For System Accessories see pages 16-18.

Replacement Parts

Geberit Duofix Carriers 111.520.00.1 and 111.524.00.1

Iter	m Model No.	Description	List Price
1	111.892.00.1	Frame mounting screws for steel stud construction, galvanized, self-tapping	\$6.00
2	241.066.00.1	Pipe mounting bracket	14.00
3	241.067.16.1	Outlet bend – 90 degrees	12.00
4	152.682.00.1	Outlet seal, EPDM, push on for Ø1.97" (Ø50 mm) tube	3.00

Iter	n Model No.	Description	List Price
5	240.306.00.1	Protection plug, Ø1.26" (Ø32 mm)	\$2.00
6	240.189.00.1	Threaded rod for wall-mounted toilet or bidet installation	4.00
7	217.713.46.1	Cover caps with leveling washer, plastic, Matte Chrome	7.00



System Accessories

Geberit Optional and Required Accessories for Installation



Description		Model Number	List Price	111.335	111.798	111.012	111.520	111.524	111.490	111.625	109.304
OPTIONAL Connection Sets and Accessories for Finished Walls up to 3.5" (9cm) Thick											
00000	Connector set with mounting hardware (bowl installation kit), HDPE; Alpine White cover caps	152.404.11.1	\$42.00	\checkmark	✓	✓					
	PE syphon trap with horizontal outlet and seal; Ø1.96" (Ø50 mm) outlet	152.950.11.1	35.00							✓	
	PE syphon trap with vertical outlet and seal; Ø1.97" (Ø50 mm) outlet	152.951.11.1	35.00							√	
0	Acoustic insulation set for wall-hung toilets and bidets	156.050.00.1	18.00	√	✓	✓	✓	✓			
@ \@\	Cover caps with leveling washer, plastic, Alpine White	217.713.11.1	7.00	√	√	√	√	√	✓		
	HDPE connection set with 1" (2.5 cm) offset and mounting hardware (bowl installation kit); with socket for Ø3.50" (Ø90 mm) push fit piping and Ø55 supply inlet; Matte Chrome cover caps	405.116.00.1	218.00	√	√	√					✓
	ection Sets and Accessories for Fi	nished Walls 3	.5" - 7.0" (9-18cm) Thick			•			
00000	HDPE Connector set for extended installation and mounting hardware (bowl installation kit), with socket for Ø3.50" (Ø90 mm) push fit piping and Ø2.16" (Ø55 mm) supply inlet; Matte Chrome cover caps	152.438.46.1	54.00	√	✓	✓					✓
	Extension set for actuator plates for Sigma Concealed Tanks 2x6 and 2x4, Kappa and Omega Concealed Tanks	240.938.00.1	22.00	✓	✓	✓					✓
	Mud guard protection housing for Sigma Concealed Tanks 2x6 and 2x4, plastic, 4 inch (10 cm)	241.826.00.1	13.00	√	✓						✓
	Mud guard protection housing and extension set for urinal carrier	241.930.00.1	19.00							√	
100	Mounting rod M12 x 10" long. Not supplied.	M12 x 10"	_	✓	✓	✓	✓	✓			
	Mounting rod M10 x 10" long. Not supplied.	M10 x 10"	_						√		
100	Mounting rod M8 x 10" long. Not supplied.	M8 x 10"	_							√	

Geberit Optional and Required Accessories for Installation



									6		
Description		Model Number	List Price	111.335	111.798	111.012	111.520	111.524	111.490	111.625	109.304
OPTIONAL Instal	lation Accessories for Bidet Seats	3									
	Water supply hose for bidet seat for Kappa and Omega Concealed Tank pre-wall. For adding bidet seat to an installed carrier. For complete installation, must order with 249.801.00.1.	240.839.00.1	\$57.00			✓					
	Water supply hose for bidet seat for 111.798.00.1 carrier with Sigma Concealed Tank 2x4. For adding bidet seat to an installed carrier. For complete installation, must order with 249.801.00.1.	243.173.00.1	46.00		✓						
	HDPE connection set with 1" (2.5 cm) offset and mounting hardware (bowl installation kit); with socket for Ø3.50" (Ø90 mm) push fit piping and Ø55 supply inlet; Matte Chrome cover caps	249.801.00.1	111.00	✓	✓	✓					✓
OPTIONAL Instal	lation Accessories for Geberit Du	ofix Carrier Fr	ames								
The Fr	Frame to wall anchoring for 5.125"- 7.875" (13-20 cm) thick unfinished pre-wall	111.013.00.1	22.00		✓						
	Frame to wall anchoring for 5.125"- 7.875" (13-20 cm) thick unfinished pre-wall	111.815.00.1	34.00	✓		✓	✓	✓	✓	✓	
The state of the s	Frame to wall anchoring for 5.125"- 7.875" (13-20 cm) thick unfinished pre-wall corner installations	111.835.00.1	34.00	✓	✓	✓	✓	✓	✓	✓	
	Support brackets for wall-hung toilets with small contact surface (thin profiles)	111.847.00.1	44.00	✓		\checkmark					
	Fire protection set for Sigma Concealed Tank 90 min. fire resistance to DIN EN 1364-1:1999-10	111.863.00.1	490.00	✓							
	Frame to wall anchoring where foot installations into floor are not allowed for 5.125"-7.875" (13-20 cm)	111.867.00.1	65.00	✓	✓	✓	✓	√	✓	✓	
	Fastening set for sinks with 14.9"-22.8" (38-58 cm) mounting centers	111.868.00.1	111.00						✓		
	Frame to stud fastening set for extended stud spacing from 19.75"-25.56" (50-65 cm)	111.869.00.1	34.00	√	✓	√	✓	✓	✓	\checkmark	
	Frame to wall anchoring extensions for 7.875"-15.75" (20-40 cm) thick (unfinished pre-wall)	111.887.00.1	14.00	✓	✓	√	✓	✓	✓	\checkmark	
	Crossbar for inlet 1/2" thread	242.042.00.1	69.00							√	
©©	Elbow supply fitting set, Gun Metal	465.034.00.1	37.00				✓	✓	✓		

System Accessories

Geberit Optional and Required Accessories for Installation



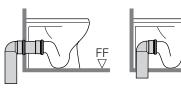
Description Model Number List Price 111.335 111.798 111.012 111.520 111.524 111.490 111.625 109.304

OPTIONAL Instal	lation Waste Fitting Accessories								
	PP connector set with bend for floor-mount toilets with mounting hardware, 1 x 90° bends with socket for Ø4.375" (Ø110 mm) push fit piping for Ø3.82"–4.21" (Ø97–107 mm) male connection and expansion to Ø4.375" (Ø110 mm) outlet	152.647.00.1	\$111.00						(For A or B discharge. See below)
	HDPE waste fitting outlet bend, 1 x 90° bend with socket for Ø3.50" (Ø90 mm) push fit piping and Ø3.50" (Ø90 mm) outlet	366.061.16.1	22.00						(For A discharge. See below)
	HDPE straight connector with socket for Ø3.50" (Ø90 mm) push fit piping and Ø3.50" (Ø90 mm) outlet x 12" (31 cm) long	366.887.16.1	34.00	✓	✓	√			(For A discharge. See below)
	HDPE connector with offset for LH horizontal drain connections (as viewed from sitting position), 1 x 90° bend with socket for Ø3.50" (Ø90 mm) push fit piping, with 45° offset and Ø3.50" (Ø90 mm) outlet for 5.5" (13.97 cm) minimum walls only.	366.913.16.1	71.00	√	√	√			(For A discharge. See below)
	HDPE connector with offset for RH horizontal drain connections (as viewed from sitting position), 1 x 90° bend with socket for Ø3.50" (Ø90 mm) push fit piping, with 45° offset and Ø3.50" (Ø90 mm) outlet for 5.5" (13.97 cm) minimum walls only.	366.914.16.1	71.00	√	✓	√			(For A discharge. See below)
	Cast iron outlet bend; 1 x 90° bend with socket for Ø3.50" (Ø90 mm) push fit piping and 3" CIP outlet	367.071.18.1	147.00	√	✓	√			(For A discharge. See below)
	HDPE "Back-to-back" connector for horizontal drain connections; 2 x 90° bends with sockets for Ø3.50" (Ø90 mm) push fit piping, with 45° offset and expansion to Ø4.375" (Ø110 mm) outlet for 10.75" (27.31 cm) minimum walls only.	367.485.16.1	147.00	✓	✓	√			(For A or B discharge. See below)
	HDPE "Back-to-back" connector for vertical drain connections; 2 x 90° bends with sockets for Ø3.50" (Ø90 mm) push fit piping and expansion to Ø4.375" (Ø110 mm) outlet for 10.75" (27.31 cm) minimum walls only.	367.923.16.1	147.00	√	✓	√			(For A or B discharge See below)

Note: Any of these fittings in combination with carrier 111.798.00.1 are cUPC and IPC listed.

Waste Fitting Discharge Configurations for Floor Mount Back Outlet Toilets

Note: Mounting collar/clamp by installer



A. Floor-Mount Rear Discharge into Wall

B. Floor-Mount Rear Discharge into Floor