

V34, K11.2

Models V3411 and V3412 **Extended Coverage/Light Hazard (ECLH) Pendent and Recessed Pendent** Standard and Quick Response

PRODUCT DESCRIPTION



Pendent

See Victaulic publication 10.01 for details.



Recessed Pendent

These Model V34 ECLH sprinklers are designed with a larger orifice size to provide added coverage at normal light hazard operating pressures. The design incorporates state-of-theart, heat responsive, frangible glass bulb design (standard or quick response) for prompt, precise operation.

The die cast frame is more streamlined and attractive than traditional sand cast frames. It is cast with a hex-shaped wrench boss to allow easy tightening from

many angles, reducing assembly effort. This sprinkler is available in various temperature ratings (see chart on page 2) and finishes to meet many design requirements.

Sprinkler Operation

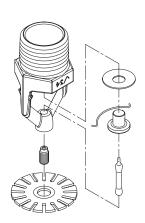
The operating mechanism is a frangible glass bulb which contains a heat responsive liquid. During a fire, the ambient temperature rises causing the liquid in the bulb to expand. When the ambient temperature reaches the rated

temperature of the sprinkler, the bulb shatters. As a result, the waterway is cleared of all sealing parts and water is discharged towards the deflector. The deflector is designed to distribute the water in a pattern that is most effective in controlling the fire.

Coverage

Extended spray coverage is up to 400 square feet (37,2 sq. m) per NFPA 13.

TECHNICAL SPECIFICATIONS



Exaggerated for clarity

Models: V3411, V3412

Style: Extended Coverage/ Light Hazard - Pendent, Recessed Pendent

Nominal Orifice Size:

5%" (16 mm)

K-Factor: 11.2 Imp. (16,2 S.I.^)

Nominal Thread Size: 3/4" NPT (20 mm)

Max. Working Pressure: 175 psi (1200 kPa)

Factory Hydrostatic Test: 100% @ 500 psi (3450 kPa)

Min. Operating Pressure: 5 psi (34 kPa)

Temperature Rating: See chart on page 2.

MATERIAL SPECIFICATIONS

Pendent Deflector:

Bronze per UNS C51000

Bulb: Glass with glycerin solution.

Bulb Nominal Diameter:

☐ Standard: 5.0 mm

☐ Quick Response: 3,0 mm

Load Screw: Bronze per UNS

Pip Cap: Bronze per UNS

Spring: Beryllium nickel

Seal: Teflon* tape

Frame: Die cast brass 65-30

Lodgement Spring: Stainless steel per UNS S30200

ACCESSORIES Installation Wrench:

☐ Open End: V34

☐ Recessed: V34

Sprinkler Finishes:

■ Plain brass

- ☐ Chrome plated
- ☐ White painted**
- ☐ Custom painted**

For escutcheons, cabinets and other accessories refer to separate sheet.

NOTE: Weather resistant recessed escutcheons available upon request.

^ For K-Factor when pressure is measured in Bar, multiply S.I. units by 10.0.

*Teflon is a registered trademark of Dupont Co.

**UL Listed for corrosion resistance in all configurations.

VICTAULIC® IS AN ISO 9001 CERTIFIED COMPANY

Victaulic Company of America Phone: 1-800-PICK-VIC (1-800-742-5842) Fax: 610-250-8817 e-mail:pickvic@victaulic.com

Victaulic Company of Canada Phone: 905-884-7444 Fax: 905-884-9774 e-mail: viccanada@victaulic.com

Victaulic Europe Phone: 32-9-381-1500 Fax: 32-9-380-4438 e-mail: viceuro@victaulic.be

Victaulic America Latina Phone: 610-559-3300 Fax: 610-559-3608

e-mail: vical@victaulic.com

Victaulic Asia Pacific Phone: 65-6235-3035 Fax: 65-6235-0535 e-mail: vicap@victaulic.com

APPROVALS/LISTINGS

		Nominal K-Factor			Approved Temperature Ratings ‡ @ (Refer to notes below.)		
				Room Size – Feet/meters			
Model	Orifice Size Inches/mm	Imperial S.I.^	Response	Deflector Type	16 × 16 4,9 × 4,9	18 × 18 5,5 × 5,5	20 × 20 6,1 × 6,1
V3411	5/8 16	11.2 16,2	Standard	Pendent	1,3,4,5 – A 2 – B	1,3,4,5 – A 2 – B	1,3,4,5 – A 2 – B
V3411	5/8 16	11.2 16,2	Standard	Recessed Pendent Up to ½" Adjustment	1,3,4,5 – A 2 – D	1,3,4,5 – A 2 – D	1,3,4,5 – A 2 – D
V3411	5/8 16	11.2 16,2	Standard	Recessed Pendent Up to ¾" Adjustment	1,3,4,5 – A	1,3,4,5 – A	1,3,4,5 – A
V3412	5/8 16	11.2 16,2	Quick	Pendent	1,3,4,5 – A 2 – D	1,3,4,5 – A 2 – D	1,3,4,5 – A 2 – D
V3412	5/8 16	11.2 16,2	Quick	Recessed Pendent Up to ½" Adjustment	1,3,4,5 – A 2 – E	1,3,4,5 – A 2 – E	1,3,4,5 – C 2 – E
V3412	5/8 16	11.2 16,2	Quick	Recessed Pendent Up to ¾" Adjustment	1,3,4,5 – A	1,3,4,5 – A	1,3,4,5 – C

[‡] Listings and approval as of printing. Not all temperature rating combinations are Approved or Listed. Check Victaulic for specific combinations.

[@] Light Hazard only.

NOTES			
Approval	Temperature Rating		
1 – UL	A – 135°F (57°C), 155°F (68°C), 175°F (79°C), 200°F (93°C)		
2 – FM	B – 135°F(57°C), 155°F (68°C), 175°F (79°C)		
3 – ULC	C – 135°F (57°C), 175°F (79°C)		
4 – NYC/MEA †	D – 135°F (57°C), 155°F (68°C)		
5 - CSFM §	E – 135°F (57°C)		

[†] MFA #62-99-F

RATINGS

All glass bulbs are rated for temperatures from -67°F (-55°C) to those shown in adjacent table.

0		Temper	01		
Sprinkler Temperature Classification	Victaulic Part Identification	Nominal Temperature Rating	Maximum Ambient Temp. Allowed	Glass Bulb Color	
Ordinary	А	135 57	100 38	Orange	
Ordinary	С	155 68	100 38	Red	
Intermediate	Е	175 79	150 65	Yellow	
Intermediate	F	200 93	150 65	Green	

ORDERING INFORMATION

Please specify the following when ordering:

□ Sprinkler Model Number	K-Factor	Sprinkler Finish
☐ Style	☐ Thread Size	Escutcheon Finish
☐ Temperature Rating	Quantity	Wrench Model Number

A WARNING



- Always read and understand installation, care, and maintenance instructions, supplied with each box of sprinklers, before proceeding with installation of any sprinklers.
- · Always wear safety glasses and foot protection.
- Depressurize and drain the piping system before attempting to install, remove, or adjust any Victaulic piping products.
- · Installation rules, especially those governing obstruction, must be strictly followed.
- Painting, plating, or any re-coating of sprinklers (other than that supplied by Victaulic) is not allowed.

Failure to follow these instructions could result in serious personal injury and/or property damage.

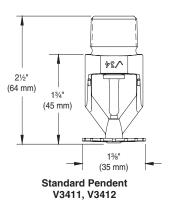
The owner is responsible for maintaining the fire protection system and devices in proper operating condition. For minimum maintenance and inspection requirements, refer to the current National Fire Protection Association pamphlet that describes care and maintenance of sprinkler systems. In addition, the authority having jurisdiction may have additional maintenance, testing, and inspection requirements that must be followed.

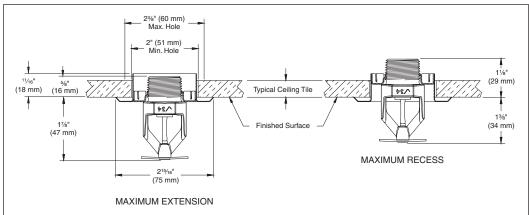
If you need additional copies of this publication, or if you have any questions about the safe installation of this product, contact Victaulic World Headquarters, P.O. Box 31, Easton, Pennsylvania 18044-0031, 610-559-3300.

[^] For K-Factor when pressure is measured in Bar, multiply S.I. units by 10.0.

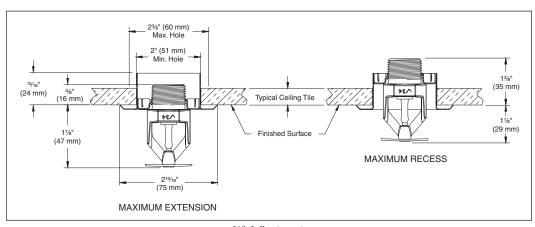
[§] CSFM #7690-0531:112

DIMENSIONS





1/2" Adjustment Recessed – V3411, V3412 (Drawing not to scale)



3/4" Adjustment Recessed – V3411, V3412 (Drawing not to scale)

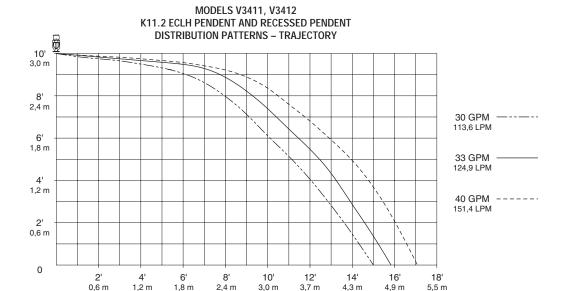
AVAILABLE WRENCHES

	V34 Open End	V34 Recessed
Pendent	✓	✓
Recessed Pendent	-	✓

ROOM SIZE

SPRINKLER PERFORMANCE FLOW AND PRESSURE (MINIMUM) V3411, V3412				
Room	Flow Rate		End Sprinkler Pressure	
Size	GPM/LPM		PSI/kPa	
Feet/m	FM	UL	FM	UL
16 × 16	30	30	7	7
4,9 × 4,9	115	115	50	50
18 × 18	33	33	9	9
5,5 × 5,5	125	125	60	60
20 × 20	40	40	13	13
6,1 × 6,1	150	150	90	90

DISTRIBUTION PATTERNS



Response	Miniumum Installation Spacing Feet/meters
V3411 – Standard	10.0 3,0
V3412 – Quick	8.0 2,4

NOTES:

- 1. Data shown is approximate and can vary due to differences in installation.
- 2. These graphs illustrate approximate trajectories, floor-wetting, and wall-wetting patterns for these specific Victaulic FireLock Automatic Sprinklers. They are provided as information for guidance in avoiding obstructions to sprinklers and should not be used as minimum sprinkler spacing rules for installation. Refer to the appropriate NFPA National Fire Code or the Authority Having Jurisdiction for specific information regarding obstructions, spacing limitations and area of coverage requirements. Failure to follow these guidelines could adversely affect the performance of the sprinkler and will void all Listings, Approvals and Warranties
- **3.** All patterns are symmetrical to the centerline of the waterway.

WARRANTY

Refer to the Warranty section of the current Price List or contact Victaulic for details.