


## **KWIK TITE WRENCH**

## Get a grip on the installation of angle stops with these two plumber designed tools.

The larger forged steel socket "opens" to attach to an angle stop. The smaller forged steel socket "opens" to attach to a 3/8" outlet supply nut.



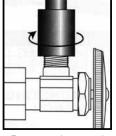
## Don't forget to use with the

## **ANGLE-ON WRENCH**

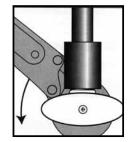
- Fits 3/8" or 1/2" MPT compression outlet threads on angle stops.
- Help protect special finishes. Nickel plated steel and precision machined.



Made in U.S.A.



Remove outlet nut and screw on Angle-On



Angle-On acts as a lever for tightening compression angle stops.

PART NUMBER	DESCRIPTION
4524	Dual Kwik Tite Wrench ONLY
4525	Angle-On Wrench ONLY
4528	Dual Kwik Tite Wrench & Angle-On Wrench packaged together

3/12 C-5