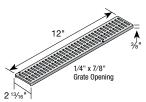
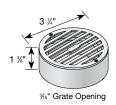


GRATES: STANDARD, DECORATIVE & METAL

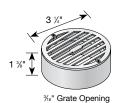
Brass & Chrome Grates



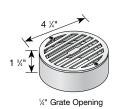
Part No.	Description	Color	Pkg. Qty.	Wt. Ea. lbs.	Product Class	Specifications
552B	1 ft. Brass Channel Grate	Satin Brass	12	1.21	25PF	1 foot Mini Channel Solid
553PB	1 ft. Brass Channel Grate	Polished Brass	12	1.21	25PF	Brass Grate with brass screws. Open surface area
†	Fits #500 and #550 Mini Channels. (see pages 50).					9.20 square inches per foot. 28.14 GPM per foot.
Λ	(see page 79). ADA Compliant/Heel-proof.					



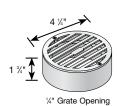
Part No.	Description	Color	Pkg. Qty.	Wt. Ea. lbs.	Product Class	Specifications
909B	3" Round Brass Grate w/PVC Collar	Satin Brass	20	0.40	15BR	3" Round Solid Brass Grate and brass screws
905PB	3" Round Brass Grate w/PVC Collar	Polished Brass	20	0.40	15BR	with PVC collar. Open
*	Fits 2" SCH-40 Pipe and 3" Sewer and Drain Fitting	surface area 2.68 square inches. 8.20 GPM.				
$\mathbf{\Lambda}$	(see page 79). ADA Compliant/Heel-proof.					



Part No.	Description	Color	Pkg. Qty.	Wt. Ea. lbs.	Product Class	Specifications	
915SC	3" Round Chrome Grate w/PVC Collar	Satin Chrome	20	0.40	15BR	3" Round Solid Chrome Grate and screws with	
907PC	3" Round Chrome Grate w/PVC Collar	Polished Chrome	20	0.40	15BR	PVC collar. Open surface	
大	Fits 3" Sewer and Drain Fittings and 2" SCH-40 Pip (see page 79). ADA Compliant/Heel-proof.	e.				area 2.68 square inches. 8.20 GPM.	



Part No.	Description	Color	Pkg. Qty.	Wt. Ea. Ibs.	Product Class	Specifications		
910B	4" Round Brass Grate w/PVC Collar	Satin Brass	20	0.64	15BR	4" Round Solid Brass Grate and brass screws		
906PB	4" Round Brass Grate w/PVC Collar	Polished Brass	20	0.64	15BR	with PVC collar. Open		
*	Fits 3" Sewer & Drain Pipe, 4" Sewer & Drain Fitting (see page 79). ADA Compliant/Heel-proof.	IS.				surface area 5.25 square inches. 16.06 GPM.		



Part No.	Description	Color	Pkg. Qty.	Wt. Ea. Ibs.	Product Class	Specifications		
917SC	4" Round Chrome Grate w/PVC Collar	Satin Chrome	20	0.66	15BR	4" Round Chrome Grate and screws with PVC		
908PC	4" Round Chrome Grate w/PVC Collar	Polished Chrome	20	0.66	15BR	collar. Open surface area		
於	Fits 3" Sewer & Drain Pipe, 4" Sewer & Drain Fitting (see page 79). ADA Compliant/Heel-proof.	IS.				5.25 square inches. 16.06 GPM.		



Part No.	Description	Color	Pkg. Qty.	Wt. Ea. Ibs.	Product Class	Specifications
918B	6" Round Brass Grate w/Styrene Collar	Satin Brass	8	1.38	15BR	6" Round Solid Brass Grate and brass screws
919PB	6" Round Brass Grate w/Styrene Collar	Polished Brass	8	1.38	15BR	with styrene collar. Open
*	Fits Spee-D® Basin, 6" Sewer & Drain Fittings.					surface area 13.10 square inches. 40.07 GPM.
\(\)	(see page 79). ADA Compliant.					