

CATCH BASINS

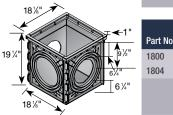
18" Catch Basin Series

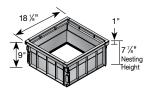
Pari 181

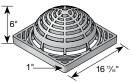
> Pa 1

Par 189


|--|



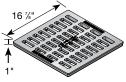




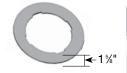
½" Grate Openings



7/16" Grate Openings



1" Gra	ate Ope	nings
--------	---------	-------



art No.	Description	Color	Pkg. Qty.	Wt. Ea. (Ibs.)	Product Class	Specifications
390	Universal Outlet Reducer Ring	Black	8	0.33	10ND	Styrene.
	Required on #1821 basin side when using 3", 4" or 6" p #1206, #1243, #1245, #1266 or #1889 Universal Outlet					

Part No.	Description	Color	Pkg. Qty.	Wt. Ea. (lbs.)	Product Class	Specifications
1882	18" One-Piece Catch Basin 2 Openings	Black	1	10.00	10ND	18"x18" One-Piece
1882BLKIT	18" Catch Basin Kit with Black Plastic Grate, Outlet Adapters for 6" & 8" Pipe, Basin Plug & Outlet Reducer Ring	Black/Black		21.00	10ND	Tapered Catch Basin. Structural Foam Polyolefin.
1882GRKIT	18" Catch Basin Kit with Green Plastic Grate, Outlet Adapters for 6" & 8" Pipe, Basin Plug & Outlet Reducer Ring	Black/Green	1	21.00	10ND	
1884	18" One-Piece Catch Basin 4 Openings	Black	1	9.65	10ND	
	Requires either #1206, #1242, #1243, #1245, #1266, #18 Includes 2 or 4 #1890 Reducer Rings.					

0.	Description	Color	Pkg. Qty.	Wt. Ea. (lbs.)	Product Class	Specifications
	18" x 18" Expandable Catch Basin 2 Openings*	Black	1	16.00	10ND	18" x 18" Modular Catch
	18" x 18" Expandable Catch Basin 4 Openings*	Black	1	16.00	10ND	Basin with Locking Tabs. Stvrene.
	Accomply Dequired #1000 includes 0 #1000 0 #1000 1	Styrene.				

Assembly Required. #1800 includes: 2 #1822, 2 #1820, 1 #1828. #1804 includes: 4 #1822, 1 #1828. Use #1800 and #1804 with #1206, #1243, #1245, #1266 or #1888 Universal Outlets to connect pipes to basin. Includes 2 or 4 #1890 Reducer Rings. (Note: Use Silicone to seal joints.)

rt No.	Description	Color	3	Wt. Ea. (lbs.)	Product Class	Specifications		
16	8" Riser for 18" Catch Basin	Black	1	6.00	10ND	8" Riser for 18" x 18"		
	Riser package includes 4 sides. Use with #1800, #1804, #1882 or #1884.					Catch Basin. Styrene.		

Part No.	Description	Color	3	Wt. Ea. (lbs.)	Product Class	Specifications
1881	18" x 18" Atrium Grate	Black	2	6.51	10ND	18" Structural Foam
1891	18" x 18" Atrium Grate	Green	2	6.51	10ND	Polyolefin Dome Atrium
	Use with 18" x 18" Catch Basin Series.					Grate with UV inhibitor. Open surface area 89.40 square inches. 273.49 GPM.

Part No.	Description	Color	Pkg. Qty.	Wt. Ea. (Ibs.)	Product Class	Specifications
1810	18" x 18" Square Grate	Gray	4	7.72	10ND	18" Square Structural
1811	18" x 18" Square Grate	Black	4	7.72	10ND	Foam Polyolefin Grate
1812	18" x 18" Square Grate	Green	4	7.72	10ND	with UV inhibitor. Open
	Use with 18" x 18" Catch Basin Series. (see page 79). ADA Compliant.					surface area 86.31 square inches. 264.03 GPM.

Part No.	Description	Color	Pkg. Qty.	Wt. Ea. (lbs.)	Product Class	Specifications
1813	18" x 18" Cast Iron Square Grate	Black	1	46.00	10ND	18" Square Heavy-Duty
	Use with 18" x 18" Catch Basin Series.					Cast Iron Grate. Open surface area 110.70 squ inches. 338.65 GPM. H-2 Load Rating.

uare

. -20