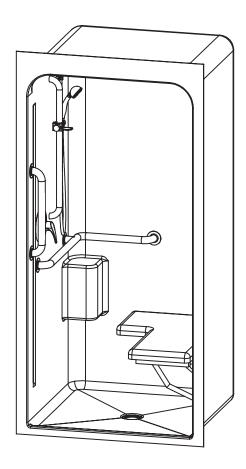
Interior: $36 \times 36 \times 80 \%_{16}$ Exterior: $41 \times 37 \times 83 \%_{2}$



AQUATIC ADVANTAGE

- National distribution
- 6 manufacturing facilities
- Private fleet
- Centralized customer service
- Field support

COLOR & TRIM OPTIONS

Stock	Upgraded
Almond	Biscuit
White	Bone
White	Bone

^{**}Additional custom colors available. (Contact Customer Service)

FEATURES

- Premium cast acrylic surface
- 1" skirt
- No interior threshold
- Barrier free when properly installed
- Smooth wall
- Center drain
- Molded toiletry shelf
- Integral dome
- 5-year limited warranty

OPTIONS

- RH or LH fixture wall
- Grab bars
- Fold-up seat
- Hand-held shower assembly with slide bar
- Pressure balancing mixing valve
- Curtain rod and/ or shower curtain
- Dome light

CODE COMPLIANCE

- ADA
- FHA
- ICC/ANSI A117.1
- HUD UM73a
- TAS
- IAPMO Z124-2011
- CAN/CSA-B651-04
- CSA-B45-11
 - **Code compliant when fully equipped and installed according to guidelines.



Aquatic products may be specified as Lasco Bathware.





Aquatic products may be specified as Lasco Bathware.

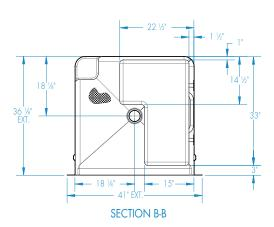
3636BFSC

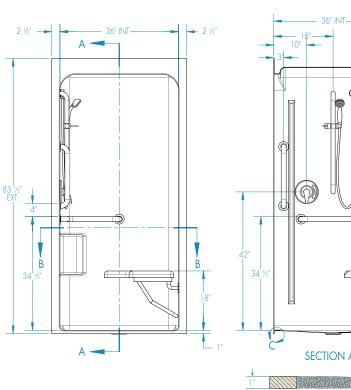
Interior: 36 x 36 x 80 7/16 Exterior: 41 x 37 x 83 1/2

inches



ADA/ANSI compliant when fully equipped and installed according to guidelines.







FEATURES Dimensional Tolerance ± 36". Dimensions needed for site preparation should be measured from the unit. Aquatic assumes no responsibility for preparatory work.

Type and Model #	Material	Wall Finish	Pieces	Drain	n Dam/Skirt Height		Pkg. Wt.
Shower #3636BFSC	Cast Acrylic	Smooth	1	Center	1" skirt, NO interior threshold	172	182

DIMENSIONS

Specifications	inches
Width: Overall / Net	41 / 36
Depth: Overall / Net	37 / 36
Height: Overall / Net	83 ½ / 80 ¾
Enclosure Opening:	36
Skirt Height:	1
Drain Rough-In (from Back Wall)	19
Drain Rough-In (from Side Wall)	20 ½

FRAMING DIMENSIONS inches

Туре	D Depth	W Width	H Height	А	В	С
Alcove	37	41 1/8	-	Box Out	20 1/2	19

