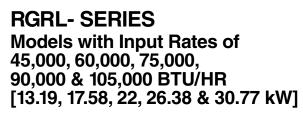
# GAS FURNACES

















# 90 PLUS® WITH *DUAL*COMFORT CONTROL™ TWO-STAGE UPFLOW GAS FURNACES

All Models 95% A.F.U.E. or Above

The Rheem *Classic® Series* 90 Plus with *Dual Comfort Control™* line of upflow gas furnaces are designed for utility rooms, closets, alcoves, or attics. Because of the low-profile 34 inch [864 mm] height, the upflow model can also be used to satisfy most applications.

The design is certified by CSA.

#### **Features**

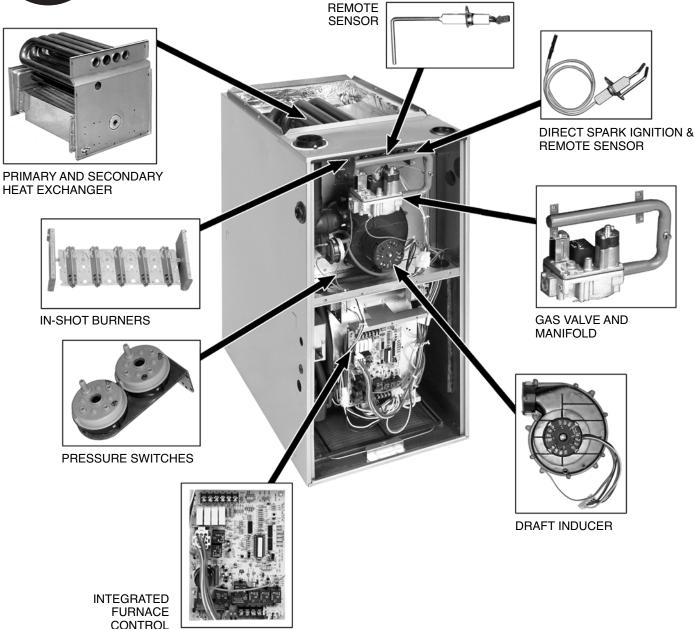
- Two stages of operation to save energy and maintain optimal comfort level.
- Furnace operates at 70% capacity for low-heat and 100% capacity for high-heat.
- Compatible with single or two-stage thermostat. (For optimal performance a two-stage thermostat is recommended.)
- Heat exchanger is constructed of all stainless steel for maximum corrosion resistance and thermal fatigue reliability.
- Low profile "34 inch" design is lighter and easier to handle and leaves room for optional accessories.
- Left or right side gas, electric, and condensate drainage connections.
- Integrated control board manages all operational functions and provides hookups for humidifier and electronic air cleaner.
- An insulated blower compartment, a slow-opening gas valve and a specially designed inducer system make it one of the quietest furnaces on the market today.
- Features a Limited Lifetime Warranty on the primary and secondary heat exchanger and a 10-Year Limited Warranty on all other parts.
- Molded permanent filters.
- Optional indoor or outdoor combustion air. In addition, combustion air may be piped to either the top or side of the cabinet on all upflow models. A special molded fitting is provided to ease installation.
- Dual certified for sealed combustion (2-pipe) or non-direct (1-pipe) applications.
- Solid bottom is standard.
- Control board diagnostics.

A variety of cooling coils and plenums designed to use with the Rheem *Classic® Series* 90 Plus gas furnaces are available as optional accessories for air conditioning models.

†A.F.U.E. (Annual Fuel Utilization Efficiency) calculated in accordance with Department of Energy test procedures.



# **CLASSIC® SERIES 90 PLUS HIGH EFFICIENCY UPFLOW GAS FURNACE**



## **STANDARD EQUIPMENT**

Completely assembled and wired; heat exchanger; primary: 409 stainless steel, secondary: 29-4C stainless steel; induced draft; pressure switches; redundant main gas control; blower compartment door safety switch; solid state time on/off blower control; limit controls; manual shut-off valve; 100% safety lock out; cool fan off delay; field selectable heat fan off delay; one hour automatic retry; power and self-test diagnostics; flame sense current diagnostics; electronic air cleaner connections; twinning (built-in) features; humidifier connections; humidifier on/off delay; low speed continuous fan option; single speed option for heating and cooling applications; pressure regulator for natural and L.P. (propane) gasses; transformer; direct drive, multi-speed blower motor. (Please note: a thermostat is not included as standard equipment.)

#### **OPTIONAL EQUIPMENT**

Side and bottom filter racks; return air cabinet for all sizes.

NOTE: Furnace is not listed for use with fuels other than natural or L.P. (propane) gas.

All models can be converted by a qualified distributor or local service dealer to use L.P. (propane) gas without changing burners. Factory approved kits must be used to convert from natural to L.P. (propane) gas and may be ordered as optional accessories from a parts distributor.

For L.P. (propane) operation, refer to Conversion Kit Index Form.

## WARNING

THIS FURNACE IS NOT APPROVED
OR RECOMMENDED
FOR USE IN MOBILE HOMES


# PHYSICAL DATA AND SPECIFICATIONS—UPFLOW MODELS

#### **U.S.** and Canadian Models

MODEL NUMBERS	RGRL-04*MAES	RGRL-06*MAES	RGRL-07*MAES	RGRL-07*YBGS	RGRL-09*ZAJS	RGRL-10*ZAJS	
HIRE FIRE INPUT BTU/HR [kW] ①	45,000 [13.19]	60,000 [17.58]	75,000 [21.98]	75,000 [21.98]	90,000 [26.38]	105,000 [30.77]	
LOW FIRE INPUT BTU/HR [kW] ②	31,500 [9.23]	42,000 [12.31]	52,500 [15.39]	52,500 [15.39]	63,000 [18.46]	73,500 [21.54]	
HEATING CAPACITY BTU/HR [kW]	42,000 [12.31]	56,000 [16.41]	70,000 [20.51]	70,000 [20.51]	84,000 [24.62]	100,000 [29.27]	
HIGH ALTITUDE INPUT 8000' 2	30,600 [8.97]	40,800 [11.96]	51,000 [14.95]	51,000 [14.95]	61,200 [17.94]	71,400 [20.93]	
HIGH ALTITUDE OUTPUT AT 8000' (HIGH FIRE) [kW] ②	28,458 [8.34]	37,944 [11.12]	47,430 [13.90]	47,430 [13.90]	56,916 [16.69]	66,402 [19.46]	
BLOWER (D x W) [mm]	11 x 7 [279 x 178]	11 x 7 [279 x 178]	11 x 7 [279 x 178]	12 x 7 [305 x 178]	12 x 11 [305 x 279]	12 x 11 [305 x 279]	
MOTOR H.P. [W]– SPEEDS–TYPE	1/2 [373]-4-PSC	1/2 [373]-4-PSC	1/2 [373]-4-PSC	<sup>3</sup> / <sub>4</sub> [559]-4-PSC	<sup>3</sup> / <sub>4</sub> [559]-4-PSC	<sup>3</sup> / <sub>4</sub> [559]-4-PSC	
MOTOR FULL LOAD AMPS	6.8	6.8	6.8	9.5	9.5	9.5	
HEATING SPEED-HIGH FIRE	MED-LO	MED-LO	MED-HI	MED-HI	MED-HI	MED-HI	
HEATING SPEED-LOW FIRE	LOW	LOW	MED-LOW	LOW	MED-LO	MED-LO	
COOLING SPEED	HIGH	HIGH	HIGH	HIGH	HIGH	HIGH	
HEAT EXT. STATIC PRESSURE (IN. W.C.) [kPa]	.10 [.025]	.12 [.029]	.12 [.029]	.12 [.029]	.15 [.037]	.20 [.049]	
RATED EXT. STATIC PRESSURE (IN. W.C.) [kPa]	.50 [.124]	.50 [.124]	.50 [.124]	.50 [.124]	.50 [.124]	.50 [.124]	
HEATING CFM @ .2" [.049 kPa] W.C. E.S.P. [L/s]	885 [417]	845 [398]	1050 [495]	1275 [600]	1465 [691]	1445 [682]	
COOLING CFM @ .5" [.124 kPa] W.C. E.S.P. [L/s]	1195 [564]	1100 [519]	1100 [519]	1540 [725]	1910 [901]	1810 [854]	
TEMPERATURE RISE-HIGH FIRE RANGE °F [°C]	30-60 [16.7-33.3]	40-70 [22.2-38.9]	40-70 [22.2-38.9]	35-65 [19.4-36.1]	35-65 [19.4-36.1]	50-80 [27.8-44.4]	
TEMPERATURE RISE-LOW FIRE RANGE °F [°C]	15-45 [8.3-25]	30-60 [16.7-33.3]	40-70 [22.2-38.9]	25-55 [13.9-30.6]	25-55 [13.9-30.6]	35-65 [19.4-36.1]	
RETURN AIR CABINETS (OPT.) RXGR- FILTER SIZE [mm]	C17B (2) 12" x 16" [305 x 406]	C17B (2) 12" x 16" [305 x 406]	C21B (2) 12" x 20" [305 x 508]	C21B (2) 12" x 20" [305 x 508]	C21B (2) 20" x 16" [508 x 406]	C21B (2) 20" x 16" [508 x 406]	
STANDARD, HIGH VELOCITY PERMANENT FILTER (IN.)	15 <sup>3</sup> / <sub>4</sub> x 25 x 1	15 <sup>3</sup> / <sub>4</sub> x 25 x 1	15 <sup>3</sup> / <sub>4</sub> x 25 x 1	15 <sup>3</sup> / <sub>4</sub> x 25 x 1	19¹/4 x 25 x 1	19¹/4 x 25 x 1	
APPROX. SHIPPING WEIGHT (LBS.) [kg]	111 [50.3]	117 [53.1]	123 [55.8]	145 [65.5]	148 [67.1]	152 [68.9]	
AFUE ③	95.0%	95.0%	95%	95%	95.0%	95.0%	

NOTES: All models are 115V, 60HZ, 1Ø. Gas connection size for all models is 1/2" [13 mm] N.P.T.

# **MODEL IDENTIFICATION**



① See Conversion Kit Index Form for high altitude derate.

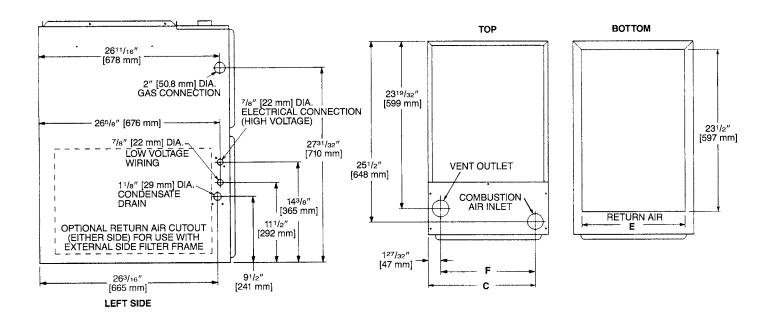
<sup>2</sup> Canadian installations only.

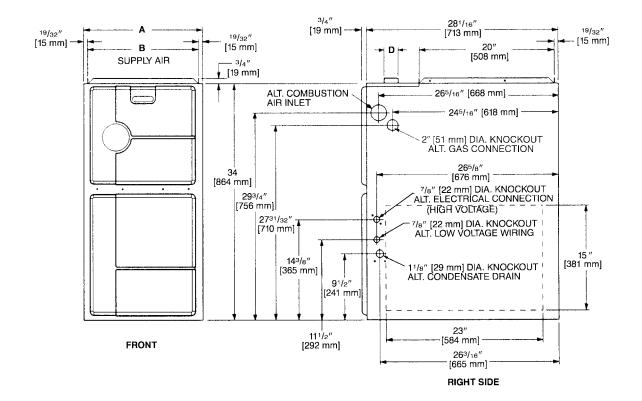
③ In accordance with D.O.E. test procedures.

<sup>\*</sup>E = Standard

 $<sup>*</sup>N = NO_x Models$ 

# **UPFLOW MODELS**





MODEL					LEFT MINIMUM CLEARANCE (IN.) [mm]				SHIP				
RGRL-	A	В	C	D	E	F	SIDE	RIGHT SIDE	BACK	ТОР	FRONT	VENT	WGTS. [kg]
04*M	171/2 [445]	16 <sup>11</sup> /32 [415]	155/8 [397]	2 [51]	15 [422]	1325/32 [352]	0	0	0	1 [25]	2 [51]	0	111 [50]
06*M	171/2 [445]	16 <sup>11</sup> /32 [415]	155/8 [397]	2 [51]	15 [422]	1325/32 [352]	0	0	0	1 [25]	2 [51]	0	117 [53]
07*M	17 <sup>1</sup> /2 [445]	16 <sup>11</sup> /32 [415]	15 <sup>5</sup> /8 [397]	2 [51]	15 [422]	13 <sup>25</sup> /32 [352]	0	0	0	1 [25]	2 [51]	0	123 [56]
07*Y	21 [533]	19 <sup>27</sup> / <sub>32</sub> [504]	19 <sup>1</sup> /8 [487]	2 [51]	18 <sup>1</sup> / <sub>2</sub> [511]	17 <sup>9</sup> / <sub>32</sub> [441]	0	0	0	1 [25]	2 [51]	0	145 [66]
09*Z	21 [533]	19 <sup>27</sup> / <sub>32</sub> [504]	19 <sup>1</sup> /8 [487]	2 [51]	18 <sup>1</sup> / <sub>2</sub> [511]	17 <sup>9</sup> / <sub>32</sub> [441]	0	0	0	1 [25]	2 [51]	0	148 [67]
10*Z	21 [533]	1927/32 [504]	191/8 [487]	2 [51]	181/2 [511]	179/32 [441]	0	0	0	1 [25]	2 [51]	0	152 [69]

<sup>\*</sup>E=Standard

4

 $<sup>*</sup>N=NO_X$  Models

# **BLOWER PERFORMANCE DATA—RGRL MODELS**

MODEL RGRL-	BLOWER SIZE	MOTOR H.P.	BLOWER SPEED	CFM [L/s] AIR DELIVERY EXTERNAL STATIC PRESSURE INCHES WATER COLUMN [kPa]						
nunt-	[mm]	[W]	SFEED	0.1 [.02]	0.2 [.05]	0.3 [.07]	0.4 [.10]	0.5 [.12]	0.6 [.15]	0.7 [.17]
04*M	11 x 7 [279 x 178]	1/2 [373]	LOW MED-LO MED-HI HIGH	805 [380] 920 [434] 1140 [538] 1360 [642]	780 [368] 885 [417] 1110 [524] 1320 [623]	760 [358] 850 [401] 1085 [512] 1280 [604]	720 [340] 810 [382] 1045 [493] 1235 [583]	685 [323] 775 [365] 1010 [476] 1195 [564]	645 [304] 730 [344] 950 [448] 1140 [538]	605 [285] 690 [325] 890 [420] 1080 [500]
06*M	11 x 7 [279 x 178]	1/2 [373]	LOW MED-LO MED-HI HIGH	770 [363] 880 [415] 1060 [500] 1260 [594]	740 [349] 845 [398] 1025 [483] 1215 [573]	710 [335] 815 [384] 990 [467] 1175 [554]	675 [318] 790 [373] 960 [453] 1135 [535]	645 [304] 760 [358] 925 [436] 1100 [519]	605 [285] 715 [337] 880 [415] 1040 [491]	570 [269] 670 [316] 835 [394] 985 [465]
07*Y	12 x 7 [305 x 178]	3/4 [559]	LOW MED-LO MED-HI HIGH	1105 [522] 1290 [609] 1480 [698] 1705 [805]	1096 [517] 1275 [602] 1435 [677] 1665 [788]	1080 [610} 1280 [605] 1415 [668] 1615 [762]	1050 [498] 1220 [678] 1390 [658] 1570 [741]	1030 [466] 1195 [564] 1370 [647] 1540 [727]	1010 [477] 1170 [552] 1300 [614] 1475 [696]	990 [467] 1140 [538] 1255 [592] 1400 [661]
07*M	11 x 7 [279 x 178]	1/2 [373]	LOW MED-LO MED-HI HIGH	780 [368] 880 [415] 1090 [514] 1300 [613]	745 [351] 850 [401] 1050 [495] 1255 [592]	710 [335] 825 [389] 1010 [477] 1210 [571]	675 [318] 785 [370] 970 [458] 1160 [547]	640 [302] 750 [354] 925 [436] 1110 [524]	595 [281] 702 [331] 875 [413] 1055 [498]	555 [261] 655 [309] 825 [389] 1005 [474]
09*Z ***	12 x 11 [305 x 279]	3/4 [559]	LOW MED-LO MED-HI HIGH	1235 [582] 1490 [703] 1720 [811] 2100 [991]	1210 [571] 1465 [691] 1670 [788] 2050 [967]	1185 [559] 1440 [679] 1620 [764] 2000 [944]	1150 [543] 1405 [663] 1600 [755] 1955 [923]	1120 [528] 1375 [649] 1580 [746] 1910 [901]	1075 [507] 1315 [620] 1520 [717] 1825 [861]	1035 [488] 1255 [592] 1460 [689] 1745 [823]
10*Z ***	12 x 11 [305 x 279]	3/4 [559]	LOW MED-LO MED-HI HIGH	1230 [680] 1490 [703] 1710 [807] 2010 [949]	1205 [567] 1445 [682] 1665 [786] 1955 [923]	1160 [557] 1405 [663] 1620 [764] 1900 [897]	1155 [545] 1375 [649] 1570 [746] 1655 [875]	1130 [583] 1350 [637] 1540 [727] 1810 [854]	1090 [514] 1295 [611] 1475 [696] 1710 [607]	1050 [495] 1240 [585] 1410 [665] 1610 [769]

<sup>\*</sup>E=Standard

#### [ ] Designates Metric Conversions

# **GENERAL TERMS OF LIMITED WARRANTY**

Rheem will furnish a replacement for any part of this product which fails in normal use and service within the applicable period stated, in accordance with the terms of the limited warranty.

\*For Complete Details of the Limited Warranty, Including Applicable Terms and Conditions, See Your Local Installer or Contact the Manufacturer for a Copy. Primary and Secondary Heat Exchanger......Limited Lifetime Conditional Parts Warranty\*

(Registration Required).....Ten (10) Years

 $<sup>*</sup>N=NO_x$  Models

<sup>\*\*\*</sup>Where the maximum airflow is above 1800 CFM or more, both sides or 1 side and the bottom must be used for return air to maximize airflow. NOTE: CFM values represent furnace-only airflow ratings.

# **ACCESSORIES—UPFLOW**

**VENT TERMINATION KITS CONCENTRIC: HORIZONTAL/** VERTICAL =

RXGY-E03A (US & Canadian Installations)

HORIZONTAL TWO PIPE: RXGY-D02, RXGY-D03, RXGY-D04

(US Installations)

RXGY-D02A, RXGY-D03A, RXGY-D04A (Canadian Installations)

RXGY-G02 (US Only)

**CONDENSATE PUMP KIT: RXGY-B01 NEUTRALIZER KIT: RXGY-A01** 

FOSSIL FUEL KIT: RXPF-F01, RXPF-F02 (TVA)

RETURN AIR PLENUM: RXGR-C17B, RXGR-C21B, RXGR-C24B

#### LP CONVERSION KITS:

U.S./Canadian RXGJ-FP19 or RXGJ-FP21

## **EXTERNAL BOTTOM FILTER RACK: RXGF-CB EXTERNAL SIDE FILTER RACK: RXGF-CA**

FILTER RACK FILTER SIZES* INCHES [mm]						
MODEL RGRL-	RXGF-CB (BOTTOM)	RXGF-CA (SIDE)				
04	15 <sup>3</sup> / <sub>4</sub> x 25 [400 x 635]	15 <sup>3</sup> / <sub>4</sub> x 25 [400 x 635]				
06	15 <sup>3</sup> / <sub>4</sub> x 25 [400 x 635]	15 <sup>3</sup> / <sub>4</sub> x 25 [400 x 635]				
07EM 07NM	15 <sup>3</sup> / <sub>4</sub> x 25 [400 x 635]	15 <sup>3</sup> / <sub>4</sub> x 25 [400 x 635]				
07EY 07NY	19¹/4 x 25 [489 x 635]	15 <sup>3</sup> / <sub>4</sub> x 25 [400 x 635]				
09	19 <sup>1</sup> /4 x 25 [489 x 635]	15 <sup>3</sup> / <sub>4</sub> x 25 [400 x 635]				
10	19¹/4 x 25 [489 x 635]	15 <sup>3</sup> / <sub>4</sub> x 25 [400 x 635]				

<sup>\*</sup>Filter racks are shipped without filters.

Filters shipped with furnace may be used or a suitable 1" [25.4 mm] filter.

#### [ ] Designates Metric Conversions

#### FOR HIGH ALTITUDES: HIGH ALTITUDE KIT:

INPUT BTU/HR [kW]	HIGH ALTITUDE KIT NO.
45,000 [13]	RXGY-F18
60,000 [18]	RXGY-F18
75,000 [22]	Not Required
90,000 [26]	RXGY-F20
105,000 [31]	Not Required

NOTE: High altitude kits and options do NOT include additional burner orifices. If a burner orifice change is necessary, they must be ordered through PROSTOCK®. See Installation Instructions for more information.

Option – 278 furnaces are shipped with #51 DMS orifices installed. This is one drill size smaller than standard furnaces to account for expected average elevations and heating values typically seen in these areas.

CAUTION: Always follow National Fuel Gas Code (NFGC) guidelines when converting for high altitudes.

For all installations above 2000 ft. (including all option – 278 models), the burner orifice size needs to be recalculated and verified. A burner orifice change may still be required. See Installation Instructions for more information.

**NOTE:** For Canadian installations only, an optional derate (manifold gas pressure reduction) method may be used to adjust the furnace for altitude. See Installation Instructions for more information. This optional method may **NOT** be used for U.S. installations.

(U.S. Models—Kit packaged with furnace. Requires field installation).

# **NOTES**

Before proceeding with installation, refer to installation instructions packaged with each model, as well as complying with all Federal, State, Provincial, and Local codes, regulations, and practices.

Rheem Heating, Cooling and Water Heating

P.O. Box 17010, Fort Smith, AR 72917

