

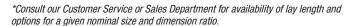


ASTM D3034 PVC Gravity Sewer Pipe | Solvent Weld

NAPCO's ASTM D3034 Solvent Weld PVC Pipe product line is manufactured to meet the needs of residential waste water control; residential, commercial, industrial, and agricultural rain and storm runoff systems; and other non-pressure applications. With top quality raw materials and modern processing technology, our ASTM D3034 pipe meets all industry standards in addition to our own rigorous quality control standards.

NAPCO produces ASTM D3034 Solvent Weld PVC pipe in both solid wall and various perforated styles.

Short Form Specification							
Pipe Standard:	ASTM D3034						
Diameter Std.:	PSM						
Nominal Sizes:	4", 6", 8", 10", 12", 15"						
Dimension Ratios & Pipe Stiffness:	SDR 35 – 46 psi SDR 26 – 115 psi SDR 23.5 – 153 psi						
Length:*	10' or 20'						
Color:	Green, White						
Pipe Compound:	ASTM D1784 Cell Class 12454 or 12364						
Pipe Options:	Solid Wall Plain End (M x M) Solid Wall Bell End (M x F) 2 Hole Perforated Bell End (M x F)						
Certifications:	IAPMO Uniform Plumbing Code**						
Installation Std.:	ASTM D2321 & ASTM D2855						



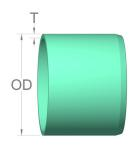
^{**}IAPMO Uniform Plumbing Code listed products must be requested at time of order.

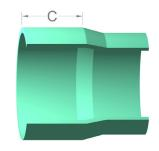




PLUMBING PRODUCT SPECIFICATION

ASTM D3034 PVC Gravity Sewer Pipe | Solvent Weld





- These dimensions are for estimating purposes only. All dimensions are in inches unless otherwise specified.
- 2. SDR = Standard Dimension Ratio
 3. Pipe Stiffness determined using ASTM D2412 at 5% deflection.
 This is a property that defines the pipe's ability to resist external
- loading.

 4. Internal diameter calculated using nominal outside diameter and minimum wall thickness.

D3034 PIPE DIMENSIONS & PERFORMANCE									
Nom. Size	Outside Diameter (OD)	SDR	Pipe Stiffness (psi)	Min. Wall Thickness (T1)	Internal Diameter (ID)	Bell Depth (C)			
		35	46	0.120	3.975	3.750			
4"	4" 4.215	26	115	0.162	3.891				
		23.5	153	0.178	3.859				
		35	46	0.180	5.915	5.000			
6"	6" 6.275	26	115	0.241	5.793				
		23.5	153	0.265	5.745				
8"	8.400	35	46	0.240	7.920	5.250			
0-	0.400	26	115	0.323	7.754				
1011	10 500	35	46	0.300	9.900	5.875			
10"	10.500	26	115	0.404	9.692				
12"	12.500	35	46	0.360	11.780	6.500			
12"		26	115	0.481	11.538				
15"	15.300	35	46	0.437	14.426	7.750			
19"		26	115	0.588	14.124				

D3034 PIPE PERFORATION PATTERNS									
Nom. Size	Perforation Rows	Circumferential Hole Spacing	Longitudinal Hole Spacing (in)	Hole Diameter (in)	Inlet Area (in²/ft pipe)				
4"	2	120°	5.000	0.500	0.942				
6"	2	120°	5.000	0.500	0.942				
8"	2	120°	5.000	0.500	0.942				

