66"x40" BOCA RATON

ACRYLIC DROP-IN TUB

SKU: 948047



CONTENTS

AIR & WHIRLPOOL TUB	 PAGE 2
66" X 40" TUB	 PAGE 3

FEATURES

Textured slip-resistant bottom.

Pre-leveled base.

Cut out template included.

63-gallon (238.5-Liters) operating capacity.

Intuituve electronic control pad.

Air tub options:

Soaking - No air feature.

Air - 65 Air jets circulate warm air throughout the tub, creating warm bubbles for a massaging, rejuvenating experience.

Whirlpool - 8 Strategically placed air jets move water with increased pressure for an invigorating bathing experience. Air Bath system uses a 7.5 amp, 600 watt heated blower for air bath system.

Whirlpool system uses a powerful 1.75hp, 10.9 amp whirlpool pump.

Safety Suction meets all requirements of durability and clog-resistance through standard testing.

ABS drain version available if needed for your installation. Optional Quick Connect Drop-In Drain Kit Includes: Floor Plate, 1-1/2" PVC Pipe, 2" x 1-1/2" Trap Adapters, 1 Brass Threaded, 1 Brass Unthreaded Tailpiece and Plug. Installs above your subfloor, but underneath your cement floor or tile, so you do not need access below the fixture.

SIGNATURE HARDWARE Lifetime Warranty

See website for detailed warranty information.

REVISED 01/15/2020

CODE: SHBRA6640WH/SHBRS6640WH/SHBRW6640WH/SHPRESSHTR



AIR TUB AND WHIRLPOOL TUB

COMPONENTS LIST

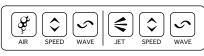
- Powerful whirlpool pump with variable flow device
- Heated blower for air bath system

INSTALLATION

- Whirlpool and Total Massage units require dedicated 20 Amp, 120V service
- You must provide a receptacle with a 20 Amp configuration
- \bullet Electrical outlet must be mounted 4" (101mm) above the floor line and 12" max (305mm) inside from the edge of the bathtub, or in accordance with local building and electrical codes

INTEGRATED CONTROL PANEL

· Intuitive electronic control buttons

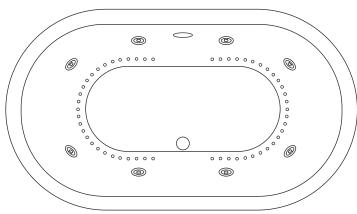




INSIDE OF BATH

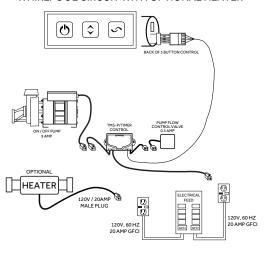
- (8) HIGH-FLOW DIRECTIONAL AND VOLUME-ADJUSTABLE WHIRLPOOL JETS
- (55) CHANNEL-FED AIRJETS (air bath and total massage)



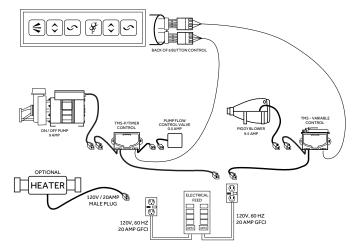


ELECTRICAL CONFIGURATIONS

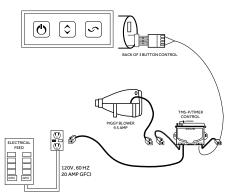
WHIRLPOOL CIRCUIT WITH OPTIONAL HEATER



TOTAL MASSAGE CIRCUIT WITH OPTIONAL HEATER



AIR MASSAGE CIRCUIT

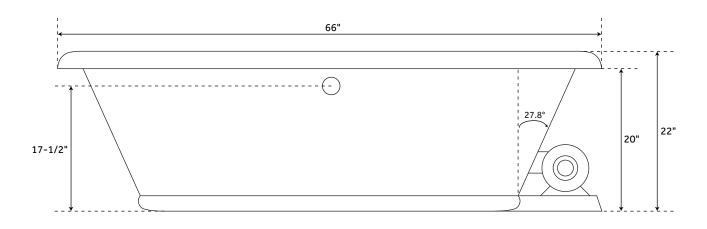


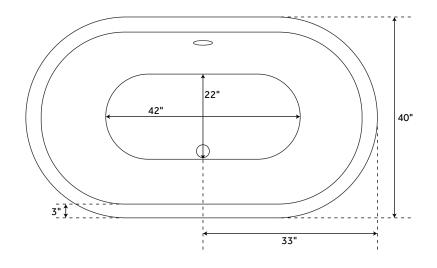
PAGE 2

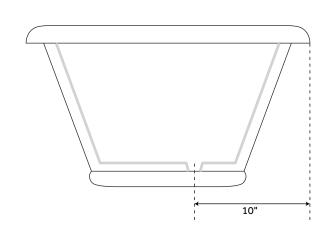
66"x40" BOCA RATON

ACRYLIC DROP-IN TUB

SKU: 948047







FEATURES

Product Finish: White
Overflow Hole: Yes
Shape: Oval
Material: Acrylic
Length: 66"
Width: 40"
Height: 22"
Tub Interior Length: 42"
Tub Interior Width: 22"
Water Depth To Overflow: 17-1/2"
Drain Included: Optional
Drain Placement: Offset
Faucet Included: No
Water Capacity (Gallons): 78
All dimensions (± 1/2").

SIGNATURE HARDWARE LIFETIME WARRANTY

See website for warranty information



 $All \ dimensions \ and \ specifications \ are \ nominal \ and \ may \ vary. \ Use \ actual \ products \ for \ accuracy \ in \ critical \ situations.$

PAGE 3