NSF

approved

SP®

(SP®

approved

For Commercial and Industrial Applications

Job Name	Contractor
Job Location	Approval
Engineer	Contractor's P.O. No.
Approval	Representative



Series LFFBV-3C, **LFFBVS-3C**

2-Piece, Full Port, Lead Free* **Brass Ball Valves**

Sizes: 1/4" - 4"

Series LFFBV-3C 2-piece, full port, Lead Free* ball valves are used in commercial and industrial applications for a full range of liquids and gases. They feature a bottom-loaded blowout proof stem, virgin PTFE seats, thrust washer, and adjustable stem packing gland, stem packing nut, chrome plated Lead Free* brass ball, copper silicon alloy brass adapter, and steel handle. The Series LFFBV-3C, LFFBVS-3C features Lead Free* construction to comply with Lead Free* installation requirements.

Features

- Lead Free* forged copper silicon alloy body and adapter
- Certified to NSF/ANSI standard 61/8
- CSA approved threaded valves only 1/4" 3"
- UL/FM approved threaded valves 1/4" 2"
- FM approved solder valves 1/2" 2"
- UL Listed solder valves 1/2" 2"
- Fluorocarbon elastomer stem O-ring prevents stem leaks
- Adjustable stem packing gland
- PTFE stem packing seal, thrust washer, and seats
- Bottom loaded blowout proof stem
- Machined chrome plated Lead Free* brass ball
- Valves comply to MSS-SP-110 standard

Models

LFFBV-3C	$\frac{1}{4}$ " – 4" with threaded connections
LFFBVS-3C	$\frac{1}{2}$ " – 3" with solder connections

Pressure – Temperature

Temperature Range: -40°F to 400°F (-40°C to 204°C)

Pressure	Ratings

LFFBV-3C: 1/4" - 2"

600psi (41 bar) WOG, non-shock, 150psi (10.3 bar) WSP 21/2" - 4"

400psi (27.5 bar) WOG, non-shock, 125psi (8.6 bar) WSP LFFBVS-3C: 1/2" - 2"

600psi (41 bar) WOG, non-shock, 150psi (10.3 bar) WSP 21/2" - 3"

400psi (27.5 bar) WOG, non-shock, 125psi (8.6 bar) WSP

NOTICE

Inquire with governing authorities for local installation requirements





1/4" - 4" LFFBV-3C Certified to NSF/ANSI standard 61/8 1/2" - 3" LFFBVS-3C

Certified to NSF/ANSI standard 61/8 *Domestic cold water at 73°F (23°C)

1/4" - 2" LFFBV-3C UL/FM approved

1/2" - 2" LFFBVS-3C UL Listed

1/2" - 2" LFFBVS-3C FM approved

Gas Approvals (Threaded Valves Only)

1/2" - 2" ASME B16.33, CSA ASME B16.44

1/2 psig, 5psig, and 125psig (14, 34 and 862 kPa) @ -40°F to 125°F (-40°C to 52°C)

21/2" - 3" ASME B16.38, CSA, ASME B16.44

½ psig, 5psig, and 125psig (14, 34 and 862 kPa) @ -40°F to 125°F (-40°C to 52°C)

Specifications

Approved valves shall be 2-piece full port design constructed using Lead Free* forged copper silicon alloy brass body and end adapter. Lead Free* 2-Piece, Full Port, Ball Valves shall be constructed using Lead Free* materials. Lead Free* valves shall comply with state codes and standards, where applicable, requiring reduced lead content. Seats and stem packing shall be virgin PTFE. Stem shall be (continued on page 2)

*The wetted surface of this product contacted by consumable water contains less than 0.25% of lead by weight.

**This valve is designed to be soft soldered into lines without disassembly, using a low temperature solder to 420°F (216°C). Higher temperature solders may damage the seat material.

NOTICE

Apply heat with the flame directed AWAY from the center of the valve body. Excessive heat can harm the seats. After soldering, the packing nut may have to be tightened.

NOTICE

The information contained herein is not intended to replace the full product installation and safety information available or the experience of a trained product installer. You are required to thoroughly read all installation instructions and product safety information before beginning the installation of this product.

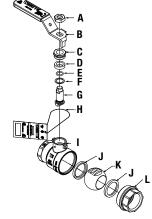
Watts product specifications in U.S. customary units and metric are approximate and are provided for reference only. For precise measurements, please contact Watts Technical Service. Watts reserves the right to change or modify product design, construction, specifications, or materials without prior notice and without incurring any obligation to make such changes and modifications on Watts products previously or subsequently sold.



Specifications (cont.)

bottom loaded, blowout proof design with fluorocarbon elastomer O-ring to prevent stem leaks. Valve shall have chrome plated Lead Free* brass ball and adjustable packing gland. Threaded valves 1/4" - 2" shall be CSA approved to 1/2, 5, and 125psig (14, 34 and 862 kPa), UL/FM approved and 1/4" - 4" certified to NSF/ANSI standard 61/8. Solder valves 1/2" - 2" to be UL listed FM approved, and certified to NSF/ANSI standard 61/8. Valve sizes 1/4" - 2" shall be rated to 600psi (41 bar) WOG non-shock and 150psi (10.3 bar) WSP. Valve sizes 21/2" - 4" threaded, shall be rated to 400psi (27.5 bar) WOG non-shock and 125psi (8.6 bar) WSP. Valve sizes 21/2" - 3" solder shall be rated to 400psi (27.5 bar) WOG non-shock and 125psi (8.6 bar) WSP. Valve shall be a Watts Series LFFBV-3C (threaded) or LFFBVS-3C (solder).

Materials

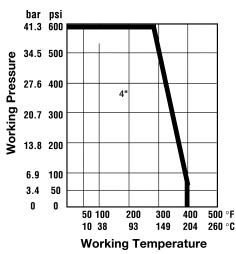


Α	Handle Nut	Zinc plated carbon steel
В	Handle Assembly	Zinc plated carbon steel with vinyl insulator
С	Packing Nut	Brass
D	Stem Packing	Virgin PTFE
Е	O-ring	Fluorocarbon elastomer (FKM)
F	Thrust Washer	Virgin PTFE
G	Stem	Brass
н	Tag	Cardboard, Mylar coated both sides
I	Body	Forged Lead Free* copper silicon alloy
J	Seats	Virgin PTFE
κ	Ball	Chrome plated Lead Free* brass
L	Adapter	Forged Lead Free* copper silicon alloy brass

Dimensions – Weights

SIZE			DIMENSIONS										WEIGHT	
	0	;	ŀ	ł	Н	Hı		1		L		L1		
in.	in.	тт	in.	тт	in.	тт	in.	тт	in.	тт	in.	тт	lbs.	kg
1⁄4	1 ¹³ ⁄16	46	37/16	87	-	-	1/2	12.9	13⁄4	45	-	-	0.4	0.2
3⁄8	1 ¹³ ⁄16	46	37/16	87	-	-	1/2	12.9	13⁄4	45	-	-	0.4	0.2
1/2	1 ¹³ ⁄16	46	37/16	87	3 7⁄16	87	1/2	12.9	1 ¹⁵ /16	50	2 ¹ /16	52	0.4	0.2
3⁄4	21/4	57	4	101	4	101	3⁄4	19.2	2 ⁵ ⁄16	59	2 ¹¹ /16	68	0.8	0.3
1	25⁄8	67	41/4	108	4¼	108	1	25.5	2 ¹³ ⁄16	72	31⁄4	83	1.2	0.5
11⁄4	2 ¹³ /16	71	41/4	108	4¼	108	11⁄4	31.9	3³⁄ 16	81	3 ¹¹ /16	94	1.8	0.8
11/2	3 ³ ⁄16	80	51⁄4	134	5 ⁵ ⁄16	135	11⁄4	38.0	31/2	88	41⁄4	108	2.6	1.2
2	31/2	89	6	153	6	153	2	50.9	41/8	105	5 ⁵ ⁄16	135	3.7	1.7
2 ¹ / ₂	4 ¹ /16	104	73/8	187	73/8	188	2 ¹ /2	63.6	55/16	134	6 ¹ ⁄4	158	7.1	3.2
3	4 ¹ /2	114	73⁄4	197	73⁄4	197	3	76.3	6 ¹ /16	154	73/8	185	11.3	4.7
4	5 ³ ⁄8	136	95⁄8	245	-	-	4	101.6	7 ⁷ /16	189	-	-	17.7	8.0

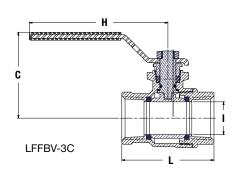
Temperature – Pressure

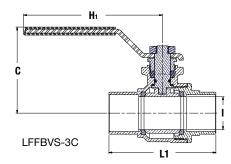


*See application note on reverse side for solder end valves with regards to pressure/temperature rating.

Options

- SS Stainless steel ball and stem
- TH Tee handle
- QC Quick connect
- CC Cap and chain





USA: T: (978) 689-6066 • F: (978) 975-8350 • Watts.com Canada: T: (905) 332-4090 • F: (905) 332-7068 • Watts.ca Latin America: T: (52) 81-1001-8600 • Watts.com