

Tresham®

60" x 32" Shower Base **K-1977**



Features

- Integral flange.
- Left drain.
- Low threshhold shower base.
- One-piece construction.
- Integral seat.
- Textured bottom surface.
- Coordinates with other products in the Tresham® collection.
- Coordinates with Choreograph™ walls.

Material

- Acrylic
- Reinforced with fiberglass (FRP).

Installation

Alcove

Required Accessories

K- 9132 Shower Drain

Recommended Accessories

K- 1733 9 kW Steam Generator



Codes/Standards

CSA B45.5/IAPMO Z124 ASTM E162 ASTM E662 Greenguard UL 2818 - Gold

KOHLER® One-Year Limited Warranty

See website for detailed warranty information.

Available Color/Finishes

Color tiles intended for reference only.

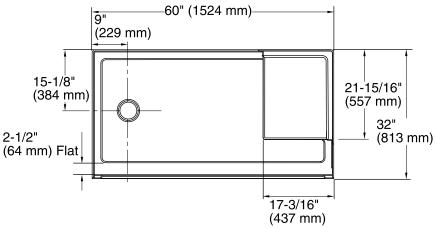
Color	Code	Description
	0	White
	96	Biscuit
	47	Almond
	NY	Dune
	95	Ice™ Grey
	G9	Sandbar

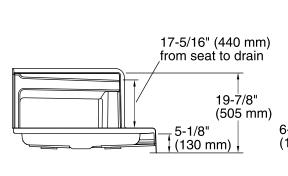


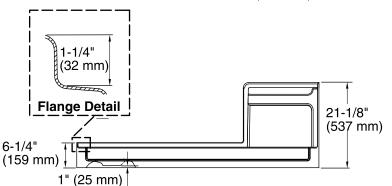


KOHLER®

Tresham® 60" x 32" Shower Base K-1977







Technical Information

All product dimensions are nominal.

Installation:

3-Wall Alcove

Drain location: Left

Drain hole diameter: 3-3/8" (86 mm)

Weight: 72 lbs (32.7 kg)

Minimum floor load: 20 lbs/ft² (97.6 kg/m²)

Notes

instructions.

Measure your actual product for rough-in details. Install this product according to the installation

Shimming may be required between the stud frame and the fixture.

Stud opening tolerance is +1/4" (6 mm), -0" (0 mm).

KOHLER steam generator/control kit are designed for use with this product. Kohler Co. shall not be responsible for problems encountered due to the installation and use of other manufacturer's steam generators.

